Cleveland Browns 1981 Media Guide

Quarterback Brian Sipe, 1980 NFL Most Valuable Player

1981 SCHEDULE

PRE-SEASON

DATE	OPPONENT	TIME
Sat., Aug.1	Atlanta Falcons at Canton	3:30 P.M.
SAT., AUG. 8	PITTSBURGH STEELERS	7:30 P.M.
Sat., Aug. 15	At Buffalo Bills	6:00 P.M.
SAT., AUG. 22	BUFFALO BILLS	7:30 P.M.
Sat., Aug. 29	At Green Bay Packers	7:00 P.M.

REGULAR SEASON

MON., SEPT. 7 SUN., SEPT. 13 Sun., Sept. 20 SUN., SEPT. 27 Sun., Oct. 4 Sun., Oct. 11 SUN., OCT: 18 SUN., OCT. 25 Sun., Nov. 1 Sun., Nov. 8 Sun., Nov. 15 **SUN., NOV. 22 SUN., NOV. 29** Thurs., Dec. 3 SAT., DEC. 12 Sun., Dec. 20

SAN DIEGO CHARGERS		9:00 P.M.
HOUSTON OILERS		1:00 P.M.
At Cincinnati Bengals	-	1:00 P.M.
ATLANTA FALCONS		1:00 P.M.
At Los Angeles Rams		1:00 P.M.
At Pittsburgh Steelers		1:00 P.M.
NEW ORLEANS SAINTS		1:00 P.M.
BALTIMORE COLTS		1:00 P.M.
At Buffalo Bills		1:00 P.M.
At Denver Broncos		2:00 P.M.
At San Francisco 49ers		1:00 P.M.
PITTSBURGH STEELERS		1:00 P.M.
CINCINNATI BENGALS		1:00 P.M.
At Houston Oilers		8:00 P.M.
NEW YORK JETS		12:30 P.M.
At Seattle Seahawks		1:00 P.M.

HOME GAMES IN CAPS

ALL TIMES ARE LOCAL

HOME FIELD: Cleveland Stadium (Seating Capacity 80,322) HOME PRACTICE FIELD: Baldwin-Wallace College, Berea, Ohio CLUB COLORS: Brown, Orange and White TRAINING CAMP, Beall Hall, Kent State University, Kent, Ohio 44242 (7th Year) PHONE No.: 216-678-5555

CLEVELAND BROWNS FOOTBALL CLUB Tower B, Cleveland Stadium, Cleveland, Ohio 44114 Phone: 216-696-5555

PRESS INFORMATION—All requests should be directed to NATE WALLACK: Vice President, Public Relations Director, or KEVIN BYRNE, Publicity Director, Cleveland Browns, Cleveland Stadium, Cleveland, Ohio 44114

CONTENTS

All-America Conf. (Scores) 89 All-Time Browns' Roster
Roster
Scoring
Assistant Coaches 9-14
Atlanta Falcons 96
Attendance Data 108-109
Baltimore Colts
Players (Veterans) . 20-61, 67-70 Players (Draftees, Free
Agents)
Dave Adolph 9
Jim Bailey
Charles Cusick
Len Fontes
Chuck Garcia
Jim Garrett
Paul Hackett
Rod Humenuik
Rich Kotite
Bill Long
Tom Miner
Art Modell 4-5
Leo Murphy
Mike Nixon
John Petercuskie 13
Tom Pratt
Tommy Prothro 6
Sam Rutigliano 7-9
Al Satterfield
Marty Schottenheimer 14
Ed Ulinski
Paul Warfield 6
Allan Webb
Browns' All-League
Selections
Browns' Assistant Coaches (All-Time List)14
Browns' Biggest Days 119
Browns' Colleges
Browns' Head Coaches 127
Browns in Hall of Fame 83
Browns in Pro Bowl 117
Browns' Leaders (1946-1980)
Passing 111
Receiving
Rushing 110
Scoring
Browns' Longest Plays 118
Browns' Organizational
Roster 2
Browns' Records (NFL Only)
Individual
Team
Browns' 1980 Statistics 84-86
Browns' W-L-T vs.
NFL Teams
Buffalo Bills
Cincinnati Rennals OC
Cincinnati Bengals

Denver Broncos
(Training Camp)
(1950-1981)
(First, 1950-1981) 100 Former Browns' Players 114-116
and the second states
Game Resumes (1980) 80-83 Game Scores (1946-1980)
Hotels for 1981
Last Time
Monday Night Record 119
New Orleans Saints
New York Jets
Numerical Roster 65
Opponents for 1981 95-100 Opponents' Best Individual Marks vs. Browns 112-113
marks vs. biowits 112-115
Pittsburgh Steelers
Pittsburgh Steelers 97 Playoff Games (Browns) 109 Pre-Season Games 87-88 Records, Browns' Individual Individual 120-124 Records, Browns' Team 124-126 Retired Browns' 127 Review, 1980 Season 80-83 Roster, 1981 Browns 62-65 San Diego Chargers 95 Schedule, 1981 99
Pittsburgh Steelers 97 Playoff Games (Browns) 109 Pre-Season Games 87-88 Records, Browns' Individual Individual 120-124 Records, Browns' Team 124-126 Retired Browns' 127 Review, 1980 Season 80-83 Roster, 1981 Browns 62-65 San Diego Chargers 95 Schedule, 1981 Browns 99 Schedule, 1981 Browns 18id Front Cover Schedule, 1981 NFL Back Cover
Pittsburgh Steelers97Playoff Games (Browns)109Pre-Season Games87-88Records, Browns'120-124Records, Browns' Team124-126Retired Browns'127Review, 1980 Season80-83Roster, 1981 Browns62-65San Diego Chargers95Schedule, 1981BrownsBrownsInside Front CoverSchedule, 1981 NFLBack CoverScores, Browns'1946-198089-94
Pittsburgh Steelers 97 Playoff Games (Browns) 109 Pre-Season Games 87-88 Records, Browns' 120-124 Records, Browns' Team 120-124 Records, Browns' Team 124-126 Retired Browns' Uniform Numbers 127 Review, 1980 Season 80-83 Roster, 1981 Browns 62-65 San Diego Chargers 95 San Francisco 49ers 99 Schedule, 1981 Browns Browns Inside Front Cover Scores, Browns' 1946-1980 Seattle Seahawks 100
Pittsburgh Steelers 97 Playoff Games (Browns) 109 Pre-Season Games 87-88 Records, Browns' Individual Individual 120-124 Records, Browns' Team Latoria 122-124 Records, Browns' Team 124-126 Retired Browns' 121 Uniform Numbers 127 Review, 1980 Season 80-83 Roster, 1981 Browns 62-65 San Diego Chargers 95 San Francisco 49ers 99 Schedule, 1981 Browns Browns Inside Front Cover Scores, Browns' 1946-1980 Seattle Seahawks 100 Stadium Information 128
Pittsburgh Steelers 97 Playoff Games (Browns) 109 Pre-Season Games 87-88 Records, Browns' 120-124 Records, Browns' Team 120-124 Records, Browns' Team 124-126 Retired Browns' Uniform Numbers 127 Review, 1980 Season 80-83 Roster, 1981 Browns 62-65 San Diego Chargers 95 San Francisco 49ers 99 Schedule, 1981 Browns Browns Inside Front Cover Scores, Browns' 1946-1980 Seattle Seahawks 100
Pittsburgh Steelers 97 Playoff Games (Browns) 109 Pre-Season Games 87-88 Records, Browns' 120-124 Records, Browns' Team 120-124 Records, Browns' Team 124-126 Retired Browns' 127 Review, 1980 Season 80-83 Roster, 1981 Browns 62-65 San Diego Chargers 95 Schedule, 1981 Browns Browns Inside Front Cover Schedule, 1981 NFL Browns 100 Schedule, 1980 89-94 Seattle Seahawks 100 Starting Times Inside Front Cover Starting Times Inside Front Cover Starting Times Inside Front Cover
Pittsburgh Steelers97Playoff Games (Browns)109Pre-Season Games87-88Records, Browns'120-124Records, Browns' Team124-126Retired Browns'124-126Retired Browns'127Review, 1980 Season80-83Roster, 1981 Browns62-65San Diego Chargers99Schedule, 1981BrownsBrownsInside Front CoverSchedule, 1981 NFLBack CoverScores, Browns'1946-19801946-198089-94Statlue Seahawks100Stadium Information128Starting TimesInside Front CoverStatistics, Browns' 198084-86

ORGANIZATIONAL ROSTER

OFFICERS

ARTHUR B. MODELL	President
JAMES N. BAILEY Vice	-President
RICHARD S. COLE Vice	-President
ROBERT D. GRIES Vice	-President
NATE WALLACK Vice	-President
GORDON HELMS	Treasurer
JAMES H. BERICK	
ROBERT E. FRISCH Assistant	Secretary

ADMINISTRATIVE STAFF

ARTHUR B. MODELL President
JAMES N. BAILEY Vice-President & General Counsel
NATE WALLACK Vice-President, Public Relations
GORDON HELMS Treasurer & Controller
PAUL WARFIELD Assistant to President
TOMMY PROTHRO Draft Supervisor
DENNIS LYNCH Director of Operations
KEVIN BYRNE Director of Publicity
RICK LEASE Associate General Counsel
BILL BREIT Ticket Supervisor
DAVID MODELL, MIKE PATTON, HARRY RATKA, CAROL
WENSEL, BLANCHE TAYERLE Ticket Department
JOHN MINCO Director of Promotions, Advertising
JOHN LEMMO Special Projects
STELLA LUCIOW Bookkeeper
MARILYN McGRATH Office Manager
BERNIE HAIRSTON Administrative Aide
ANNETTE CLARKE, JO ELLEN FERINGTON, MARCIA GAB-
RIEL, JUNE HEILMAN, FRANCINE LUBERA, ANNE
PERSHEY, WANDA ROUSH Secretaries

COACHING STAFF

SAM RUTIGLIANO	
DAVE ADOLPH	Coach, Linebackers
LEN FONTES	Coach, Defensive Backs
JIM GARRETT	Coach, Running Backs,
	Special Personnel Assistant
PAUL HACKETT	Coach, Quarterbacks
ROD HUMENUIK	
RICH KOTITE	
JOHN PETERCUSKIE	Coach, Specialty Teams
TOM PRATT	
MARTY SCHOTTENHEIMER	
ED ULINSKI	
LEO MURPHY	
BILL TESSENDORF	
CHARLES CUSICK	
CHIP FALIVENE	Administrative Assistant
BOB GLENN	
ED MARTIN	Practice Facility Aide
JOHN ITTU, DON UNGAR	
DR. JOHN BERGFELD	Team Physician
DR. LON CASTLE	Associate Team Physician
DR. VIC IPPOLITO	Consulting Physician
DR. LEONARD GREENBAUM	Osteopathic Physician
DR. EDWARD ROBBINS	Team Dentist
DR. EDWIN J. WHITMAN	Consulting Dentist

SCOUTING STAFF

MIKE NIXON Director, College Scouting ALLAN WEBB Director, Pro Personnel BEN BEDINI, CHUCK GARCIA, BILL LONG, TOM MINER AL SATTERFIELD Area Scouts

CLEVELAND

- Twenty-six Browns' players made their homes in the Cleveland area this past offseason.
- The nation's 10th largest consumer market.
- A concentration of corporate headquarters larger than Los Angeles, Boston or Atlanta.
- Home of the world famous Cleveland Orchestra and Cleveland Museum of Art.
- Home of the Indians, Cavaliers and Force.
- Located on the world's largest fresh water natural resource.
- An international center for medical care and research.
- More summer sunshine than Tampa, Houston or San Diego.
- Fifty-one companies, each with annual sales exceeding \$100 million, are headquartered in Cleveland.
- Has the nation's first downtown-to-airport rapid transit service—Cleveland's Regional Transit Authority. The RTA covers more than 800 miles by rapid and bus, conveniently linking suburbs with downtown.

- 3 -

ARTHUR B. MODELL, Owner

Born: June 23, 1925 at Brooklyn, N. Y.

The long step forward taken by the Cleveland Browns last year foretells even greater success in the near future, confidently states owner Art Modell.



"We'll be better in 1981 because of the maturity gained last year," says Modell. "Also because of the success we tasted.

"I'm grateful for an outstanding year. It was the most exciting year, from a dramatic point of view, of the 20 I've been in football. It is amazing when you consider 25 of our 33 games the last two seasons were determined in the final 60 seconds of play. That statistic defies comprehension.

"We went further than expected, which bodes well for the future." In assembling an 11-5 record, Cleveland won its first AFC Central Division championship since 1971.

"I believe in building brick by brick on a solid foundation," says Modell. "We all know it's tougher to stay on top than it is to get there. And once we get there, I want to stay on top for a while."

Although football remains his primary concern, Modell still devotes ample time to fulfilling civic and business projects, including heading the Cleveland Stadium Corp., and playing a large role in saving and refurbishing the former Cleveland Sheraton Hotel into a downtown showpiece under the name Stouffer's Inn on the Square.

League affairs also have figured importantly in Modell's career. Among his many contributions were serving as NFL president from May, 1967, to March, 1970, along with playing an important part in formulating the current contract between club owners and the Players Assn., a natural follow-up to his committee work on television and in other areas.

Making bold moves is traditional with Modell, one of the most far-reaching being the moving of the Browns, along with Pittsburgh and Baltimore, to what had been the American Football League in the spring of 1969. That major and dramatic step cleared up a sizeable roadblock in the merging of the NFL and AFL, and returning peace to pro football.

It was at age 15 that Modell first entered the work field as an electrician's helper in a Brooklyn, N.Y. shipyard to help his struggling parents throughout the Depression. That necessitated attending night classes to finish high school.

Sports interested Modell from his early youth, with his strongest suit being a baseball catcher, but financial conditions at home forced him to set athletics aside. Later, he joined the Air Force in 1943 and enrolled in a New York City television school following World War II.

The same foresight and imagination that have served him so well in pro football also helped Modell formulate and direct the first regular daytime television show in New York City, and probably the entire nation. He moved into the advertising business in 1954 with the L. H. Hartman Co. in New York, one of the country's most successful agencies.

Finally, on March 21, 1961, Modell returned to his first love, sports, with the purchase of the Browns. And he takes pride in the fact the club remained at or near the top longer than most other teams in pro football.

The rewards included an NFL championship in 1964 and appearances in post-season playoffs or title games in 1967, 1968, 1969, 1971, 1972 and last season against Oakland. Home attendance records rose accordingly with season ticket sales climbing from 15,000 in 1961 to more than 50,000 at the current peak.

Among many innovations developed by Modell was the pre-season doubleheader concept that proved extremely popular for a decade. Although economics eventually led to a return to single games, he continues to direct a portion of the proceeds to charities sponsored by The Cleveland Press and The Plain Dealer.

Honors accorded him for his services and accomplishments in sports include an award by the New York Football Writers Assn. and the Sports Media Assn. of Cleveland and Ohio in recent years.

Modell also has been a fund raiser for St. Vincent Charity Hospital, is a trustee of the Cleveland Clinic Foundation and serves on the executive committee of the Greater Cleveland Growth Association. He is a trustee of University School and has been chosen by Hiram College to be a member of its prestigious Garfield Society. John Carroll University awarded him an honorary LL.D. degree in 1979.

Modell is a member of the board of directors of the National City Bank of Cleveland, Higbee Co., Ohio Bell Telephone Co., and Lake Erie Radio Co., operator of radio station WJW.

Wilberforce University honored him several years ago for Outstanding Citizenship. Modell has served as foreman of the Cuyahoga County Grand Jury, and almost since the time he came to Cleveland he has been chief sponsor of the Muny Football Assn.

Sharing Modell's many humanitarian interests that benefit the Cleveland community is his wife, the former movie and television actress Pat Breslin. They have two sons, John, 21 and David, 19 and reside in suburban Waite Hill.

PAUL WARFIELD, Assistant to the President

Born: Nov. 28, 1942 at Warren, Ohio

Two years ago, former star receiver Paul Warfield chose to give up a career in television sports for a position with the Browns as assistant director of pro personnel.



This past winter owner Art Modell elevated Warfield to the newly created post of assistant to the president, a job that Modell believes Warfield will handle very well.

In his new capacity, Warfield will act as liaison person for the Browns with the NFL office in regard to matters relating to the mechanics of acquisition and release of players and the total waiver system. While this will constitute his major responsibility at the start, other

duties will be added.

A certain future selection for the Pro Football Hall of Fame in Canton, Warfield played for Cleveland from 1964 through 1969 and returned in 1976 and 1977. He performed for Miami from 1970 through 1974 during which period he appeared in three Super Bowls.

A fluid, graceful receiver, Warfield was recognized as one of the premier players in the NFL during his career. He had a lifetime average of just over 20 yards per reception and was voted All-Pro and to the Pro-Bowl teams on numerous occasions.

After one season in the World Football League in 1975, Warfield returned to Cleveland for two seasons before retiring. He joined the NBC television station in Cleveland in 1977 in its sports department.

Warfield is a native of Warren, Ohio where he was a high school star before going to Ohio State. His wife Beverly is also from Warren. With their two children, Sonja 10 and Malcolm 7, they reside in the Cleveland suburb of Beachwood.

JAMES N. BAILEY, Vice-President & General Counsel

Born: August 21, 1946 at Wilmington, Ohio

Jim Bailey continues to play a more and more important role in the Browns' front office since joining the organization in June of 1978.



Originally having come to the Browns as one who would handle all legal matters relating to the club, he has assumed an active role this year in negotiating contracts with both rookie and veteran players.

A three sport star in high school in Wilmington, Bailey then went on to Florida State University and received his law degree from the University of Michigan Law School.

He was admitted to the bar in Cleveland in 1971 and joined Guren, Merritt, Sogg and Cohen as a full time associate and was designated a partner in 1976. An expert in real estate and corporate law, Bailey represented Cleveland Stadium Corp. in its formation.

He and his wife Ann and their two daughters reside in Shaker Heights.

TOMMY PROTHRO, Draft Supervisor

Born: July 20, 1920 at Dyersburg, Tenn.

Tommy Prothro has acquired a fine reputation for evaluating football talent in more than three and a half decades of college and professional coaching and has directed his third



draft for the Browns this year.

Almost a dozen members of the current club have joined the roster as draftees since 1979 including players of the caliber of Cody Risien, Charles White, Lawrence Johnson, Clinton Burrell, Willis Adams and Paul McDonald, some of whom have already played key roles for the club or who figure to be important in the future. He coached the L.A. Rams in 1971 and 1972 and took over as head coach at San Diego in 1974.

In each situation the club he left was far better than the one he took over.

His college years were equally productive with a 104-55 record in 16 years as head coach at Oregon State (1955-1964) and UCLA (1965-1970).

Prothro was a star blocking back in the single wing for Wallace Wade at Duke, and a fifth-round draft choice of the New York Giants in 1942.

Chose to go immediately into college coaching at Western Kentucky instead of playing pro football. Served as an of-ficer in the U.S. Navy from 1943 to 1945, then resumed assistant coaching at Vanderbilt and UCLA.

In May of this year, Prothro chose to relinquish his title of executive vice-president in charge of player personnel to concentrate solely on the draft. While he has not decided where his permanent residence will be, he will return to Cleveland for the winter months to direct the draft.

Tom and his wife Shirley have one daughter, Ann.

SAM RUTIGLIANO, Head Coach

4th Season with the Browns, 28th in Coaching Born: July 1, 1932, Brooklyn, N. Y. Graduated University of Tulsa

"What we accomplished last year leaves us more determined to do even better in 1981." With that said, Sam Rutigliano embarks on the next phase



in his burgeoning program to elevate the Cleveland Browns to the top level of the National Football League.

Considering what has been accomplished in Rutigliano's first three years as head coach, the realization of the next objective appears within reach. The progress is detailed in the record: From 8-8 in 1978 to 9-7 in 1979 to 11-5 and the club's first AFC Central Division title in nine years last season.

"On a scale of 1 to 10, I would say we were probably a seven going into last season and now we are an eight or a nine," says Rutigliano.

"When we first came to Čleveland, we were somewhere in the category of a three or a four. We were hoping just to be a .500 team, which we were that first year.

"The most important thing we have achieved was to close the gap between ourselves and Pittsburgh and Houston. And now, the most important thing is to stay where we are, ahead of everybody in the Central Division."

Recognition of the Browns' revitalization resulted in Rutigliano being named AFC Coach of the Year by United Press International a second straight time, and third place in balloting by the Associated Press.

Rutigliano, in his 15th year of NFL coaching, has brought stability and direction to the team, along with an ever-stronger foundation. A prime motivator, he is highly-regarded for his ability to handle players.

Brian Sipe, whose quarterbacking has been so instrumental in the Browns' growing success, says, "There are so many people around here who deserve credit for what we've been able to accomplish, but without a doubt the guy who's got to be mentioned first is Sam. He is a miracle worker."

Veteran wide receiver Reggie Rucker comments, "Sam is unique in that he is like a father, friend, another player, as well as coach." And longtime running back Calvin Hill says, "One thing that's exciting to me is that if Sam sees something better than what he's got, a philosophy or system or play, he'll change and utilize it. A lot of coaches will reach a level of success and never change, but not Sam."

Rutigliano's bright, humorous approach to football in particular and life in general is easily recognized and appreciated. But beneath it all is a determination, a drive, for his team and himself to be successful.

An offshoot of last season's success was the naming of Rutigliano and his staff to coach the AFC squad in the Pro Bowl game in Hawaii.

Erasmus Hall High School in Brooklyn, N.Y., was Rutigliano's prepping ground, culminating as an all-scholastic end on the New York City championship team in 1949. His collegiate career included junior college All-America honors at East Central Junior College in Decatur, Miss., then as a member of General Bob Neyland's national championship Tennessee team in 1951. After that, Rutigliano transferred to Tulsa and lettered under Coach Bobby Dobbs, another former West Pointer.

Rutigliano began his coaching career on the high school level in the New York and Connecticut areas — Lafayette High

SAM RUTIGLIANO

ART MODELL ON SAM RUTIGLIANO: "Sam has made his mark in Cleveland in many ways. He's not only a fine coach, but he's a popular figure, an excellent representative of our team . . . I'm convinced he's a winner, another Blanton Collier. Sam relates better with his players than any coach I've seen."

SAM RUTIGLIANO ON SAM RUTIGLI-ANO: "I'm not a vanilla and chocolate guy. I like variety . . . Security is for cowards. I've never compromised my convictions. We're in a high risk, high reward field. It's like walking through a mine field . . . My way is to somehow, some way reach a person. Once that happens, progress and results will follow."

- 8 -

School in Brooklyn; Greenwich (Conn.) High School, and Chappaqua (N.Y.) High School. He also earned his M.A. degree at Columbia University during that period.

In 1964 he was invited by Rick Forzano to join his University of Connecticut staff as offensive coordinator and the UConns promptly whipped Yale for the first time that season.

Joining Lou Saban as Maryland's freshman coach in 1966, Rutigliano was promoted to offensive coordinator after spring practice. When Saban accepted the general manager-head coach posts with Denver of the AFL in 1967, Rutigliano accompanied him to the pro ranks as pass offense coordinator.

In 1971, he went to New England and was the lone staff member retained by Chuck Fairbanks when he assumed the Patriots' helm in 1973.

Rutigliano accepted the opportunity to return to the New York area in 1974 as defensive backfield coach of the Jets under newly-appointed head coach Charley Winner. Two years later he joined Hank Stram when the latter became New Orleans' head coach.

It was off the Saints' staff in December 1977 that Browns' owner Art Modell hired Rutigliano to become the fifth head coach in the club's then 32-year history.

Rutigliano is an accomplished lecturer and after-dinner speaker and has addressed such prestigious groups as the Fellowship of Christian Athletes, the U.S. Military Academy's Lettermen's Club, the Montreal Ad and Sales Club, and others.

In addition, he has a growing reputation as a television consultant at post-season games. He worked the 1977 and 1979 Super Bowl games and the 1979 AFC championship game, all for the National Broadcasting Company. Rutigliano is married to the former Barbara Abe and is the

Rutigliano is married to the former Barbara Abe and is the father of three children — Paul 24, Alison 16 and Kerry 14. The family resides in Waite Hill in Lake County, about 22 miles from Cleveland Stadium.

ASSISTANT COACHES



Coach, Linebackers BIRTHDATE—June 6, 1937 BIRTHPLACE—Akron, Ohio COLLEGE—Akron U. SEASONS IN COACHING—20 SEASONS WITH BROWNS—3

DAVE ADOLPH

Moves into a new role this season as coach of the linebackers after remolding the defensive line into a more aggressive, effective unit last year. Linebacking has become an increasingly critical part of the defense in the 3-4 alignment now employed by the Browns.

Long before stepping into his first full-time venture on the pro level, Dave Adolph was an inveterate Browns' fan as a native of nearby Akron. His only previous pro experience was as a part-time defensive coach with the Montreal Alouettes for several summers a few years back.

An outstanding student and athlete at Akron, Adolph won a special citation for scholarship and leadership. He played guard and linebacker, and was selected top lineman in the Ohio Conference in 1958.

Served four years as a commissioned officer in the Air Force following graduation in 1959 and began his coaching career at Shaw High School in East Cleveland in 1962. Named Akron's offensive line coach in 1963 and first met Sam Rutigliano after joining Rick Forzano's staff at the University of Connecticut in 1965. Went to Kentucky in 1969 as defensive coordinator under John Ray, became linebacker coach at Illinois in 1973, and went with Woody Hayes at Ohio State in 1977 as defensive line coach.

He and his wife Julie live in Bath, Ohio, with their three sons: Michael 18, Mark 16 and Thomas 11.



LEN FONTES

Coach, Defensive Backfield BIRTHDATE—March 8, 1938 BIRTHPLACE—Canton, Ohio COLLEGE—Ohio State SEASONS IN COACHING—22 SEASONS WITH BROWNS—2

Eleven interceptions by cornerbacks Ron Bolton and Clinton Burrell were among the achievements of the Browns' defensive backfield in its first season under Len Fontes.

A former player on Ohio State's 1957 championship team and a former high school coach at Logan, Canton McKinley and Mansfield Madison high schools, Fontes has deep roots in Ohio.

Fontes came to the Browns from the University of Miami (Florida) where he was the defensive backfield coach for three seasons. Prior to that he had college coaching stints as a defensive backfield tutor at Eastern Michigan (1968); Dayton (1969-72) and Navy (1973-76).

Fontes played under Woody Hayes at Ohio State and following his graduation in 1960, he coached at the three above-named Ohio high schools until 1968. His Mansfield team won one conference title and while he was at Canton McKinley, the school captured two state championships and missed a third in a showdown with Massillon.

He performed in four sports and won state football and baseball honors at Warren, Mass. High School. He actually had a brief trial with the Boston Red Sox before entering Ohio State.

He and his wife Mimi have three children—Kathy, Debbie and Leonard and reside in Strongsville, Ohio. His younger brother Wayne has been defensive backfield coach for Tampa Bay since 1976.



JIM GARRETT

Coach, Running Backs; Special Personnel Assistant BIRTHDATE—June 19, 1930 BIRTHPLACE—Rutherford, N.J. COLLEGE—Utah State SEASONS IN COACHING—21 SEASONS WITH BROWNS—4

Incorporating the highly-effective running and receiving of fullback Mike Pruitt and a variety of quality halfbacks into one of the NFL's most potent passing attacks is the primary responsibility of personable Jim Garrett.

His work last year included the development of No. 1 draft choice Charles White, the return of Greg Pruitt from 1979 knee surgery and the strategic use of veterans Cleo Miller and Calvin Hill. Garrett, a pro coach and scout since 1966, has a wellrounded background of more than two decades on all levels of football.

Earned four letters in football and baseball at Utah State and was named All-Skyline Conference. After serving in the Army two years played briefly with Philadelphia and the New York Giants of the NFL and British Columbia and Ottawa of the Canadian League.

Garrett moved into coaching in various capacities at the U.S. Coast Guard Academy, Lehigh and Susquehanna before joining the pros in 1966 as a scout for the NFL's BLESTO combine. Became a talent scout for the Dallas Cowboys in 1968 and two years later was appointed coach with the Giants, handling the special teams, offense and defense during a four-year stay.

Rejoined the Cowboys in 1974 as an assistant coach, but soon was named head coach of the Houston Texans of the World Football League. Once again returned to Dallas as a scout in late 1974, then was invited by Hank Stram to serve on the New Orleans' staff, where one of his fellow coaches was Sam Rutigliano.

Garrett and his wife, Jane, are parents of eight children ranging from 21 to 14—Jim, Jane, Jennifer, Janine, Jill, John, Jason and Judd. They reside in Cleveland Heights.



PAUL HACKETT Coach, Quarterbacks BIRTHDATE—July 5, 1947 BIRTHPLACE—Burlington, Vt. COLLEGE—California-Davis SEASONS IN COACHING—12 SEASONS WITH BROWNS—1

With the departure of Jim Shofner to the Houston Oilers as their offensive coordinator, the assignment of working with Brian Sipe and the Browns' younger quarterbacks has been given newcomer Paul Hackett.

In a short coaching career that spans 11 seasons, Hackett has acquired a reputation as a brilliant offensive teacher several of whose proteges at California and Southern California now perform in the National Football League.

Paul McDonald of the Browns, who set 17 NCAA, Pac-10 and USC passing records and who is regarded as a bright prospect for future duty with the Browns, was developed by Hackett.

Hackett's prize pupil to date has been Atlanta's Steve Bartkowski, the nation's leading college passer in 1974. Bartkowski is regarded as one of the NFL's premier passers largely responsible for Atlanta's rise as an NFL power. In 1975, Hackett taught Joe Roth who appeared headed for pro stardom until his untimely death.

In his first year at USC, Hackett helped with the rapid development of Vince Evans, now the Chicago Bears' No. 1 quarterback, and also taught Rob Hertel, currently the Philadelphia Eagles backup passer.

Hackett himself was a quarterback at the University of California - Davis and he led the Far Western Conference in passing as a senior. He has his master's degree from California State-Sacramento. He and his wife Elizabeth have settled in Strongsville, Ohio with their two children — Davis 9 and Nathaniel 1½.



ROD HUMENUIK Coach, Offensive Line BIRTHDATE—June 17, 1938 BIRTHPLACE-Detroit, Mich. COLLEGE-Southern California SEASONS IN COACHING-18 SEASONS WITH BROWNS-7

A major reason for the Browns having one of the most prolific offenses in the sport today can be traced directly to the production of the offensive line under Rod Humenuik's quidance.

A master at teaching and adjusting personnel, Humenuik last year effected the transferring of positions by young Cody Risien to right tackle and veteran Henry Sheppard back to left guard, plus the installation of All-Pro Joe DeLamielleure at right guard without missing a beat.

The combination of superb pass protection and continued fine run blocking resulted in the Browns' average gain per play increasing to 5.5 yards.

Humenuik starred at guard for USC from 1956 through 1958, then played three seasons under Bud Grant at Winnipeg in the Canadian Football League. Entered coaching as an assistant at Fullerton Junior College in 1964, and joined the staff of John McKay at USC in 1966. Trojans appeared in four consecutive Rose Bowl games during Humenuik's five years there.

Went to Cal State-Northridge in 1971, then coached the Toronto Argonauts' line under John Rauch for two seasons before coming to Cleveland. Humenuik was the only Browns' assistant held over when Sam Rutigliano became head coach in 1978.

Rod and his wife, Susie, have three daughters: Kim 21, Kerry 19 and Kelly 15; and one son, Mike 13. The Humenuiks live in Brecksville, Ohio.



RICH KOTITE Coach, Receivers BIRTHDATE—October 13, 1942 BIRTHPLACE-Brooklyn, N.Y. COLLEGE-Wagner SEASONS IN COACHING-8 SEASONS WITH BROWNS-4

The Browns' passing attack reached a new zenith last year in Rich Kotite's third season as coach of the club's multitalented receivers.

With five receivers pulling down 50 or more passes, Cleveland averaged 244.7 aerial yards per game and established an array of team records.

Kotite began his pro coaching in 1977 on the New Orleans' staff with Sam Rutigliano. He was in charge of quality control, consisting largely of breaking down and analyzing films.

Previous coaching experience was four years at Tennessee-Chattanooga under his ex-New York Giant teammate Joe Morrison, starting in 1973.

Kotite earned Little All-America honors as a player at Wagner College on Staten Island, N.Y., where he rewrote the school's record book in receiving. Signed by the Giants in 1967, spent the following season with Pittsburgh, then rejoined the Giants for a four-year period in 1969. Rich and his wife, Elizabeth, have a four-year-old daugh-

ter, Alexandra, and live in Berea, Ohio.



JOHN PETERCUSKIE Coach, Special Teams BIRTHDATE—January 31, 1925 BIRTHPLACE—Old Forge, Pa. COLLEGE—East Stroudsburg Teachers SEASONS IN COACHING—31 SEASONS WITH BROWNS—4

Special teams, under the guidance of John Petercuskie, is an area of ever-increasing importance to the success of the Browns. Last year, the return of Keith Wright from knee surgery and the continued fine play of Dino Hall helped increase the effectiveness of the kick return units.

Petercuskie served four years in the U.S.Marine Corps in World War II, including participation in the invasion of Okinawa, before starting to build a reputation as a fine high school and college coach.

Graduated from college in 1950 and entered into a 15year period that earned him recognition as one of the leading high school coaches in eastern Pennsylvania. His team compiled the remarkable record of 59 victories, one loss and five ties at Neshaminy High School in Langhorne, Pa.

Was defensive line coach at Dartmouth from 1966 to 1968; defensive line coach and defensive coordinator at Boston College 1969 to 1972, and had similar responsibilities at Princeton from 1973 to 1977.

Petercuskie and his wife, Dorothy, live in Strongsville, Ohio, and have three grown sons—John, Jerry and Gary. They also have a granddaughter, Jill Anne.



TOM PRATT

Coach, Defensive line BIRTHDATE—June 21, 1935 BIRTHPLACE—Edgerton, Wis. COLLEGE—Miami SEASONS IN COACHING—25 SEASONS WITH BROWNS—1

Tom Pratt has spent 18 seasons as a defensive line coach in the National Football League for Kansas City and New Orleans where he developed strong lines.

With the Chiefs, he developed their 1970 Super Bowl championship unit of Jerry Mays, Aaron Brown, Buck Buchanan and Curly Culp and his 1979 New Orleans Saints' line set a new club mark of 46 quarterback sacks.

Pratt played linebacker at Miami (Fla.) from 1954 through 1956 and remained at his alma mater as an assistant coach from 1957 through 1959.

He left Miami for an assistant coaching job at Southern Mississippi in 1960 where he remained until he joined the Chiefs in 1963. After 15 years with Kansas City he joined New Orleans in 1978 shortly after Sam Rutigliano left the Saints to accept the Browns' head coaching job.

Pratt and his wife, Hope, started construction on a new home in Medina, Ohio shortly after he joined the Browns. They have three children: Kendra 18, Shana 15 and Tyler 9.



MARTY SCHOTTENHEIMER Defensive Coordinator BIRTHDATE—Sept. 23, 1943 BIRTHPLACE—Canonsburg, Pa. COLLEGE—Pittsburgh SEASONS IN COACHING—8

SEASONS WITH BROWNS-2

Continued improvement in the Browns' overall defensive performance is the job of Marty Schottenheimer in his second year as the club's coordinator.

Came to the Browns last year after two seasons as the Detroit Lions' linebacker coach. Began his post-playing career as an assistant coach with Portland in the World Football League in 1974, then joined Bill Arnsparger as linebacker coach of the New York Giants in 1975. Was promoted to defensive coordinator in 1977.

A seventh-round draft choice of the Buffalo Bills in 1965 after gaining All-America honors as a linebacker at the University of Pittsburgh, Schottenheimer played in the 1965 and 1966 American Football League title games. Concluded his playing career with the Patriots in 1969 and 1970.

Went into the real estate development business in Miami and Denver areas from 1971 until turning to coaching three years later.

Schottenheimer and his wife, Patricia and two childrendaughter Kristen, 11 and son Brian, 8-reside in a new home they have built in Strongsville.

BROWNS' ASSISTANT COACHES 1946-1981 Dave Adolph 79-81. Raymond Berry 76-77; Paul Bixler 54-62; John Brickels 46-48; Howard Brinker 52-73; Buck Buchanan 78. Blanton Collier 46-53, 62, 75-76; William (Red) Conkright 46; Walt Corey 75-77; John David Crow 72-73. Bill Edwards 47-48; Dick Evans 60-63; Weeb Ewbank 49-53. Len Fontes 80-81. Dick Gallagher 47-49, 55-59; Jim Garrett 78-81; Doug Gerhart 75; Forrest Gregg 74. Paul Hackett 81 Fritz Heisler 46-70; Rod Humenuik 75-81. William (Dub) Jones 63-67. Howard Keys 70-71; Billy Kinard 76-77; Rich Kotite 78-81; Dale Lindsey 74. Dick MacPherson 78-80; Richie McCabe 71-75; Dick Modzelewski 68-77. Bob Nussbaumer 66-71. John Petercuskie 78-81; Fran Polsfoot 72-74; Tom Pratt 81; Ray Prochaska 71-72. Mary Schottenheimer 80-81; George Sefcik 75-77; Jim Shofner 78-80; Nick Skorich 64-70; Jerry Smith 73. Al Tabor 72-77; Timmy Temerario 50-51 Ed Ulinski 54-70. Bob Voigts 46. Jerry Williams 71. Chuck Weber 78-79; Dick Wood 74.

- 14 -



ED ULINSKI Film Coordinator

Eddie Ulinski is in his 31st year as a valuable member of the Browns in the capacities of player, assistant coach and a coach's administrative aide.

Retired from coaching nine years ago and since then has been in charge of the coaching films, including film exchange, an important assignment in pro football.

One of the original Browns, Ulinski played guard from 1946 through 1949 when the team was in the All-America Conference. He had been outstanding at Marshall College in West Virginia. Began coaching at Santa Clara, then at Purdue, before rejoining the Browns in 1954. Served in a number of positions on the staff before becoming the full-time film coordinator.

Ed is married to the former Gerry Kelly. They live in Cleveland Heights, Ohio, with their two children, Karin and Kevin.



LEO MURPHY Trainer

Leo Murphy is one of the most respected trainers in all of professional sports and has administered to the Browns' aches and pains for more than a quarter of a century.

His sparkling sense of humor is a valuable asset in the training room where his expertise is a vital factor in helping keep the club healthy and sound.

A 1947 graduate of Notre Dame, Murphy worked with the Chicago Rockets and the New York Yankees before joining the Browns in 1950, the year the club joined the National Football League.

Murphy and his wife Betty have two children and two grandchildren, and reside in Medina, Ohio.



CHARLES CUSICK Equipment Manager

The ever more important task of overseeing the purchase, use and maintenance of the Browns' vast amount of player equipment was turned over to Charles Cusick as veteran Morrie Kono began winding down his lengthy career six years ago.

Cusick, a hard-working, affable young man, comes from an athletic family which includes his brother, Pete, an out-

standing player at Ohio State before turning pro where a series of injuries held back his career. Cusick himself was a fine high school athlete until a knee injury ended his playing days. Cusick is single and lives in Rocky River. Ohio.



BILL TESSENDORF Assistant Trainer



CHIP FALIVENE Administrative Asst.



BOB GLENN Equipment Aide

EXECUTIVE STAFF



NATE WALLACK Vice-President, Public Relations



DENNIS LYNCH Director of Operations



RICK LEASE Associate Legal Counsel



GORDON HELMS Treasurer-Controller



KEVIN M. BYRNE Director of Publicity



BILL BREIT Ticket Manager

MEDICAL STAFF



DR. JOHN BERGFELD Team Physician



DR. LEONARD GREENBAUM Osteopathic Physician



DR. LON CASTLE Associate Team Physician



DR. ED ROBBINS Team Dentist



DR. VIC IPPOLITO Consulting Physician



DR. ED WHITMAN Associate Team Dentist

- 16 -



MIKE NIXON Director of College Scouting

This will be Mike Nixon's eighth season as head of the important department of college scouting. He had worked as a scout in that area for five years prior to 1974.

One of the most respected men in the NFL, Nixon has had a lengthy career in the league for over 26 seasons. He was head coach for the Washington Redskins and Pittsburgh Steelers for

several years.

An All-American player at Pitt under Doc Sutherland, Nixon later coached at Pittsburgh and West Virginia after playing in the NFL for the Brooklyn Dodgers.

He and his wife Thelma reside in Brecksville, Ohio. They have one married daughter. Last spring Mike was accorded the high honor of being voted into the Pennsylvania Sports Hall of Fame.



ALLAN WEBB Director of Pro Personnel

Allan Webb is in his third season with the Browns, working closely with Sam Rutigliano in scouting Browns' future opponents and evaluating all NFL players.

The former New York Giants' player, scout and assistant coach has a diversified background in pro football. Gained Little All-America honors at Arnold College in Connecticut, served in the U.S.

Navy and then played in the Canadian League before joining the Giants in 1961.

Following his retirement as an active player in 1965, he coached in the Atlantic Coast Football League before rejoining the Giants in 1972 as a scout and later a coach.

A native of Washington, D.C., Webb and his wife Olga reside in Berea. They have a 22-year-old daughter Lisa and son Marc, 15.



BEN BEDINI Area Scout

Ben Bedini has been a high school and college coach and administrator most of his life prior to joining the Browns as a scout who covers the eastern seaboard from Maine to North Carolina.

A graduate of Springfield (Mass.) College, he coached high school teams in Rye and Port Chester, N.Y. before coaching at Iona and Fordham, then

taking over as athletic director and director of physical education at Rockland Community College in Suffern, N.Y.

He and his wife and two children reside in Upper Saddle River, N.J.



CHUCK GARCIA Area Scout

Chuck Garcia came to the Browns in 1979 from the Seattle Seahawks for whom he had worked during their initial three seasons. His first position in the NFL was as a CEPO scout starting in 1972

Garcia, who covers the southern areas of the country and part of Texas for the Browns, played football at Prairie

View College. Following three years in the U.S. Army, he held high school coaching and athletic director posts in Texas until 1968 when he went to Bishop College as defensive co-ordinator.

He is single and resides in Dallas.



BILL LONG Area Scout

Bill Long concentrates on the Plains States area colleges including the Big Eight and Western Athletic Conferences. He starts his seventh season with the Browns in this capacity.

Long played briefly at Pittsburgh in 1949 and 1950 when Mike Nixon was the Steelers' head coach. Following that came 10 years as a high school coach plus 11 years at Austin and Oklahoma

State. Bill and his wife Helen live in Marietta, Okla. They have four children.



TOM MINER Area Scout

Tom Miner was player personnel director and vice-president, player relations for the San Diego Chargers before joining the Browns.

He was an All-Missouri Conference end and place-kicker at Tulsa Univer-sity and later played in the Canadian League before joining Pittsburgh of the NFL in 1958. He set a club mark of 14 field goals that year including a 49-

yarder against Cleveland.

After coaching at Tulsa as an assistant and then operating a sporting goods business, Miner joined San Diego on a parttime scouting basis in 1963 until he was offered a full-time post in 1966. He joined Cleveland in 1975 and covers the west coast area.

He and his wife Pat reside in Palm Springs, Cal. They have two daughters.



AL SATTERFIELD Area Scout

This will be the tenth season of scouting for AI Satterfield, who surveys the important pro territory of the Southwest Conference plus Texas and New Mexico.

Al coached at Virginia Tech., Maryland and Virginia Military until joining the Browns. Satterfield played a year of pro football with San Francisco.

He and his wife Bobbie Sue live in Greenville, Tex. They have one daughter.

- 18 -

BRIAN SIPE

BRIAN SIPE ON BRIAN SIPE: "I don't find it natural to talk about myself as much as people want me to talk about myself . . . Sam's team concept made us succeed and I'm aware of that each time the press isolates me as a standout. I'm not comfortable with the extra attention . . . I'm trying to maintain a normalcy with my and my family's lives."

VETERAN PLAYERS



WILLIS ADAMS-Wide Receiver

BIRTHDATE—August 22, 1956 BIRTHPLACE—Weimar, Texas HOW ACQUIRED—Draft (1st in '79) COLLEGE—Houston HIGH SCHOOL—Schulenburg (Texas) HEIGHT—6-2 WEIGHT—194 YEARS PRO—3

Came to the Browns as a diamond in the rough and now after two years of polishing is ready to add even more sparkle to a fine corps of receivers.

Used sparingly so far due to the continued excellent performances of more experienced Reggie Rucker and Dave Logan, but averaged 20.6 yards last year with eight catches. Longest was a 39-yarder against Kansas City.

"It was a whole different ball game for me going in last season," said Willis. "Being the No. 1 draft choice, I was kind of nervous the year before. I was more relaxed last year and I knew a lot more about the system."

Admits his biggest immediate goal is to score his first pro touchdown. Another is to contribute much more than he has had a chance to so far.

Caught only one pass for six yards as a rookie after being set back in training camp — first by a hand injury, then by strained knee ligaments in the second pre-season game. Result was a loss of 10 days of valuable early camp time and two pre-season games.

Knows his time will come and intends to be ready when it does. Says Willis, "As much as we throw the ball, I think there's room for three of us to play at wide receiver."

Averaged 18.4 yards per catch in compiling 534 yards on 29 receptions as a college senior. Played in East-West Shrine and Japan Bowl games, and was the fifth rated player in the country by the Browns' scouting group. Married Natalie Christine Russell of Houston, May 2, 1980. Son, Willis Jr., born last January 21. Returned to University of Houston past offseason to continue studies toward his degree in health and physical education.

		RECE	IVING		
Year	No.	Yds.	Avg.	Long	TD
1979	1	6	6.0	6	0
1980	8	165	20.6	39	0
TOTALS	9	171	19.0	39	0
		RUS	HING		
Year	Att.	Yds.	Avg.	Long	TD
1979	2	4	2.0	3	0
1980	2	7	3.5	15	0
TOTALS	4	11	2.8	15	0



LYLE ALZADO—Defensive End

BIRTHDATE—April 3, 1949 BIRTHPLACE—Brooklyn, N. Y. HOW ACQUIRED—Trade (see bio.) COLLEGE—Yankton HIGH SCHOOL—Lawrence (Cedarhurst, N. Y.) HEIGHT—6-3 WEIGHT—250 YEARS PRO—11

When Sam Rutigliano was asked to evaluate his aggressive, all-out defensive end, he said, "Lyle's presence is hard to measure. On a scale of 1 to 10, I'd have to give him a 9." Veteran strong safety Clarence Scott put it another way: "Words could never express what he means to our defense. He means everything. He makes a world of difference in all aspects of our defense.

"Because of him, the other linemen are more aggressive and more people are hustling. He's a 100 percent hustling guy who excites other people."

Having overcome a strained knee that seriously hampered his effectiveness in 1979, his first year with the Browns, Lyle flashed back to his previous pro form and was the cornerstone of the Cleveland defense last season.

Led the team in sacks with nine, and tied for second in total tackles with 104. It was vintage Alzado and his effort which played a strong part in the Browns' most successful season in a decade.

In the end, he was chosen All-Pro for the third time by Associated Press, named All-AFC by United Press International and selected as Cleveland's defensive player of the year by the city's Touchdown Club.

Even prior to the season, however, he was named the team's defensive captain in a vote by his peers. Says Lyle, "Being captain indicates you have earned their respect."

Was returned to his familiar right side post for 1980 after volunteering to fill in at left end and even tackle during injury emergencies in the months following the trade that brought him to Cleveland from Denver.

It was one of the more important and rewarding trades in the Browns' history. Cleveland sent two draft choices to the Broncos in return—a No. 2 in 1980 and a No. 3 in 1981.

Came out of little-known Yankton College in South Dakota as a fourth-round draft choice by Denver in 1971 and moved in as a starter his rookie year. Remained a regular throughout his stay with the Broncos except for 1976 when a knee injury on the season's first play sidelined him for the season.

Won the coveted Byron (Whizzer) White Award in 1977 as the NFL Players Assn.'s Man of the Year. The association also named him AFC Defensive Player of the Year in 1978 when he led the Broncos with nine sacks and recorded 77 first hits on tackles.

Additional honors included the Bart Starr Meritorious Service Award and National 'Friend of Youth' Award by the Optimists of U.S. and Canada in 1978.

Lyle describes his approach to the game in this manner: "Before every play, mental pictures flash through my mind. I see myself slamming into the guy with the ball and busting it loose for a fumble. I see myself sacking the quarterback. Every play I want to make the big play."

Bench presses 500 pounds and deadlifts 595 with his amazing strength. Set a weightlifting record while competing in 1978 Superstars on television, finishing fourth in overall events.

OPPONENTS' FUME	DELO NECOVENED
Year	No.
1972	5
1973	1
1974	2
1975	3
1977	3
1979	1
TOTALS	15
SAF	ETY
Year	No.
1978	1

Had a 27-bout winning streak as a Golden Gloves boxer and returned to the ring briefly in 1979 to fight exhibition match with three-time heavyweight champion Muhammad Ali in Denver. Delights in working with handicapped children and was Colorado chairman for the Special Olympics while with Denver. Single, he purchased a new home in Brentwood, Cal., last year.

Had roles in two TV shows, "I'm a Big Girl Now" and "Trapper John" this year, plus two movies: "Double McGuffin" and "The Girl, the Gold Watch and Dynamite."



DICK AMBROSE—Linebacker

BIRTHDATE—January 17, 1953 BIRTHPLACE—New Rochelle, N. Y. HOW ACQUIRED—Draft (12th in '75) COLLEGE—Virginia HIGH SCHOOL—Iona Prep (New Rochelle) HEIGHT—6-0 WEIGHT—228 YEARS PRO—7

Dick's motto is "it's better to give than receive" and last year he dealt out a total of 120 tackles to lead the Browns by a comfortable margin.

The previous year the figure was 137, but a move to the 3-4 defense and the presence of another hard hitter, Robert L. Jackson, as the accompanying inside linebacker changed things somewhat. Jackson himself had a hand in 104 tackles.

"I like contact as long as I'm not the one being punished," says Dick.

Sam Rutigliano describes him as "a very productive ball player. In my mind he is the most underrated middle linebacker in the league."

Dick has been a full time middle man every year but one since being drafted as a longshot 12th-round pick out of Virginia in 1975. A severe ankle injury kept him out most of his second season.

"I worked as hard as I could right from the start, but I would have done that as an early-round pick, too," he says. "To me, it's the easiest way to approach something. My outlook was positive from the beginning."

Was first paired up with Jackson late in the 1979 season and the results were so impressive that the Browns decided to revamp the alignment for good. Cleveland Touchdown Club named Dick the Browns' De-

Cleveland Touchdown Club named Dick the Browns' Defensive Player of the Year in 1977 because of his dedication and effectiveness. Beat out veteran Bob Babich as a rookie and has played with equal intensity ever since.

Married Barbara Yanke of Middleburg Heights, Ohio, Jan. 27, 1977. Owns his home in North Ridgeville, 25 miles west of Cleveland.

		INTERC	EPTIONS		
Year	No.	Yds.	Avg.	Long	TD
1978	2	46	23.0	39	0
1979	1	0	0.0	0	0
TOTALS	3	46	15.3	39	0
	OPPON	ENTS' FUM	BLES RECO	VERED	
	Year			No.	
	1975			1	
	1977			2	
	1978			1	
	1979			1	
	TOTALS			5	
		KICKOFF	RETURNS		
Year	No.	Yds.	Avg.	Long	TD
1975	1	3	3.0	3	0
1976	1	16	16.0	.16	0
1977	1	20	20.0	20	0
TOTALS	3	39	13.0	20	0

AUTRY BEAMON—Safety



BIRTHDATE—November 12, 1953 BIRTHPLACE—Terrell, Texas HOW ACQUIRED—Free Agent COLLEGE—East Texas State HIGH SCHOOL—Kaufman (Texas) HEIGHT—6-1 WEIGHT—190 YEARS PRO—7

Signed by the Browns as a free agent two days after young right cornerback Lawrence Johnson fractured a shoulder on the second weekend against Houston last season, Autry's five years in the NFL provided the Browns with valuable defensive backfield insurance.

"We wanted someone with a great deal of experience at the safety positions and he fit the mold for us," said head coach Sam Rutigliano.

Main contribution was on special teams, however, as the secondary avoided serious injuries the balance of the campaign.

Originally drafted by Minnesota in the 12th round out of East Texas State in 1975 and played in Super Bowl XI against Oakland a year later. Traded to Seattle in 1977 and started in all but six of 45 games until released in the Seahawks' final cutdown last summer.

Co-captained the team his last two seasons with Seattle and has 13 career interceptions.

Had 32 interceptions in college and was named to the All-Lone Star Conference team four times. Played in the Coaches All-America and the Blue-Gray games. Graduated as a business administration major.

His father is a high school football and track coach in Texas. Continues to reside in Seattle where he has been active in many community activities. Is single. Spent offseason as management trainee for Western International Hotels.

		INTE	RCEPTIO	NS		
Year	No.	Yds.	A	vg.	Long	TD
1975	1	0	0	0.0	0	0
1976	1	41	41	1.0	41	0
1977	6	36	6	5.0	16	0
1978	4	17	4	1.3	15	0
1979	1	38	38	3.0	38	0
TOTALS	13	132	10	0.2	41	0
		PUN	T RETURN	NS		
Year	No.	FC	Yds.	Avg.	Long	TD
1975	1	0	0	0.0	0	0
1976	7	0	19	2.7	0	0
TOTALS	8	0	19	2.4	0	0
	OPPO	NENTS'	FUMBLES	RECOVI	ERED	
	Year				No.	
	1975				2	
	1976				1	
	1978				1	
	1979				1	
	TOTALS				5	
			SAFETY			
	Year				No.	
	1975				1	
		то	UCHDOW	N		
	Year				No.	
	1977		-		1*	

RON BOLTON—Cornerback



BIRTHDATE—April 16, 1950 BIRTHPLACE—Petersburg, Va. HOW ACQUIRED—Trade (see bio.) COLLEGE—Norfolk State HIGH SCHOOL—Peabody (Petersburg) HEIGHT—6-2 WEIGHT—170 YEARS PRO—10

"Ron is playing better now than at any time in his entire career," says Sam Rutigliano. "He's part of the glue holding together the defensive backfield."

Some of that glue apparently was on Ron's fingers, too, last year. He led the Browns with six interceptions during the regular season and added two more in the divisional playoff game with Oakland.

Career total, including the post-season effort, now stands at 35, with a combined return yardage of 324. Considering his first theft in 1980 didn't come until the eighth game, he obviously was in top form in pressure games down the stretch.

"I'm playing more soundly, technique-wise, and more consistently," Ron admits. "I'm relying more on help from the linebackers and the other defensive backs now and this allows me to play more up to my ability."

His 42-yard return for a touchdown against the Raiders was Cleveland's first by that method in 29 games. It also was the longest by a Browns' defender since Thom Darden went 46 yards against Atlanta in the third game of the 1978 season.

A fine tackler despite his slender but muscular build, Ron participated in 69 tackles last year to tie for sixth highest on the club.

"I involve myself emotionally in the game, and in certain instances receivers notice the aggressive play of the cornerback," he says. "They think about it and sometimes don't get as much out of a play as they would otherwise. It can take away from the offensive performance."

Drafted in the fifth round by New England in 1972, he led the Patriots in interceptions the following three years, including a career-high 56-yard runback against Philadelphia in 1973.

Came to Cleveland the spring of 1976 in exchange for offensive tackle Bob McKay and stepped in as the right cornerback his first season. A back problem forced him to give way to Oliver Davis a year later, but came back to become a valuable special teams' man with his speed and hitting ability.

		INTERCI	EPTIONS		
Year	No.	Yds.	Avg.	Long	TD
1972	0	0	0.0	0	0
1973	6	65	10.8	56	0
1974	7	18	2.6	10	0
1975	5	33	6.6	15	0
1976	53	76	25.3	39	1
1977	3	50	16.7	43	0
1979	3	20	6.7	13	0
1980	6	62	10.3	29	0
TOTALS	33	324	9.8	56	1
	OPPON	ENTS' FUM	BLES RECO	VERED	
	Year			No.	
	1973			1	
	1978			3	
	1979			1	
	TOTALS			5	

Tied a club record with three interceptions against Los Angeles late in the 1977 campaign. Fractured an arm in the New Orleans Superdome during the 1978 season, but bounc-

- 24 -

ed back to win the regular left corner job the following year and still is there.

A year-around resident of Cleveland, he owns a large home in the prestigious Cedar Hill area.



HENRY BRADLEY—Defensive Tackle

BIRTHDATE—September 4, 1953 BIRTHPLACE—St. Joseph, La. HOW ACQUIRED—Free Agent (see bio.) COLLEGE—Alcorn State HIGH SCHOOL—Davidson (St. Joseph) HEIGHT—6-2 WEIGHT—260 YEARS PRO—3

"To say that Henry is an overwhelming success is an understatement," says Sam Rutigliano. "We're very lucky. You can't play the 3-4 defense without a nose man who can block."

Dave Adolph, who coached the defensive line last year, comments, "Henry is tough, very durable and intense, and he just doesn't know pain."

Came from obscurity to instant prominence last year after being caught up in the numbers battle the previous summer. Was first brought to training camp two years ago at the suggestion of Tommy Prothro.

Prothro was head coach at San Diego when the Chargers drafted Henry in the ninth round in 1978. Cleveland signed him off the waiver list and kept him until the final cutdown in late August.

Henry was driving a truck in Cleveland when Jerry Sherk was shelved for the season with a staph infection 10 games into the campaign. The Browns immediately re-signed Henry and last year he participated in approximately 95 percent of all the defensive plays.

Tied Ron Bolton for sixth place in tackles with 69, had three quarterback sacks and recovered one fumble. Had high performance grades in every game.

Says center Gerry Sullivan, who works against Henry daily, "I've never played against a guy who plays in practice like he does in a game. You've got to admire the guy, playing nearly every down all season."

Henry explains, "At the school I went to (Alcorn State in Mississippi), you had to go hard all the time."

Single, he resided in San Diego last off-season. Kept in shape in offseason by working for a construction company.

OPPONENTS' FUMBL	ES RECOVERED
Year	No.
1979	1
1980	1
TOTALS	2



CLINTON BURRELL—Safety

BIRTHDATE—September 4, 1956 BIRTHPLACE—Franklin, La. HOW ACQUIRED—Draft (6a in '79) COLLEGE—Louisiana State HIGH SCHOOL—Franklin HEIGHT—6-1½ WEIGHT—192 YEARS PRO—3

Stepped into the hot seat at right cornerback the second game of last season when Lawrence Johnson suffered a fractured shoulder against Houston, and finished as the Browns' second-leading interceptor.

Clinton found himself the target of opposing quarterbacks in his early weeks as a first-time pro regular, but rapidly improved to the point that he no longer was being picked on.

Had two interceptions against Tampa Bay, two more against the Steelers in Pittsburgh and a fifth one in a 17-14 victory over the New York Jets.

Will be switched from cornerback to bid for free safety post this year.

"What pleases me particularly is his desire to learn," says defensive backfield coach Len Fontes.

Was drafted in the sixth round out of Louisiana State in 1979 and duties as a rookie included being the fifth back in the 'nickel' defense and playing on special teams.

Also played flanker in high school, but was recruited as a defensive back by LSU and now says, "I know wide receivers get more acclaim and people come to see points on the board, but not everyone can be a cornerback."

Was an outstanding college player at LSU and probably would have been a first-round draft pick, until set back by knee damage in 1976 that required two operations and kept him inactive for most of 1977 and 1978. Intercepted nine passes in three seasons and also returned punts for LSU.

Father is a police officer in Franklin, La. where Clint was born. Made his offseason residence in Berea, Ohio. Married Jacqueline Richardson of St. Francisville, La. last June.

		INTE	RCEPTIO	NS		
Year	No.	Yds.	A	vg.	Long	TD
1980	5	51	1	0.2	29	0
		PUN	T RETUR	NS		
Year	No.	FC	Yds.	Avg.	Long	TD
1979	0	2	0	0.0	0	0
	OPPO	NENTS' F	UMBLES	RECOVI	ERED	
	Year				No.	
	1979				1	



DON COCKROFT—Placekicker

BIRTHDATE—February 6, 1945 BIRTHPLACE—Cheyenne, Wyo. HOW ACQUIRED—Draft (3rd in '67) COLLEGE—Adams State HIGH SCHOOL—Fountain (Colo.) HEIGHT—6-1 WEIGHT—195 YEARS PRO—14

The Browns' leading scorer for 12 consecutive seasons hopes 1981 will be a better one for him personally than last year when a cartilage problem in his left knee and sciatic nerve pain in his left leg hampered his production. Surgery repaired the knee after the season.

Don still accounted for 87 points to lift his career total to 1,080 and bring him within 269 of the figure posted by the famed Lou (The Toe) Groza with the Browns in the 1950s and '60s.

Within striking distance this year, however, is Groza's total of 234 field goals in the National Football League. Don goes into this season with 216.

Typically, his kicks accounted for the margin of victory in five games last year after being the difference in six games the previous campaign. Coming through in the clutch long has been a trademark in his 13-year pro career. "I'm stronger now than I've ever been," stated Don at a somewhat troublesome point in 1980, "Which is why what's happening is so frustrating. I've got the desire and dedication that are needed."

Described by Sam Rutigliano as 'a kickaholic,' Don admits to being a perfectionist. "I feel like I am kicking better than ever," he said. "I have more pop in the ball. I'm getting good height and there's a lot of snap in my leg."

Returning to full health should enable him to put those pluses to full use again this season.


Has played in 188 consecutive games with the Browns and climaxed last season's work with a pressure field goal against Cincinnati that clinched the division title with 1:25 left. Kicked three against Denver, including a 45-yarder, his longest of the year. Career average is a lofty .658 (216 of 328 attempts).

Drafted in the third round out of Adams State in Colorado in 1967, Don became only the third placekicker in the Browns' history a year later after Groza retired. Sam Baker had the assignment for a short time in 1961 while Groza was injured.

Don's best year was 1974 when his 87.5 percentage was second-highest in accuracy ever recorded in NFL. Groza had 88.5 in 1953.

			PI	ACEKIC	KING			
Year		XPA	х	P	FGA	F	G	TP
1968		48	4	16	24	-	18	100
1969		45	4	15	23		12	81
1970		35	3	34	22		12	70
1971		34		34	28		15	79
1972		29		28	27		22	94
1973		24		24	31		22	90
1974		30		29	16		14	71
1975		24		21	23		7	72
1976		30		27	28		15	72
1977		31		30	23		17	81
1978		40		37	28		9	
1979		43		38	29		17	94
1980		44		39	26		6	89
TOTAL	s	457	43		328	21		87
IUIAL		457	45	2	320	21	0	1,080
				PUNTIN	IG			
Year		No		Yds.		Avg.		Long
1968		61		2,297	7	37.7		59
1969		57		2,138	3	37.5		55
1970)	71		3,023	3	42.6		71
1971		62	E	2,508	3	40.5		59
1972		81		3,498	3	43.2		65
1973	1	82		3,321		40.5		71
1974		90		3,643		40.5		64
1975	÷	82		3,317		40.5		67
1976		64		2,487		38.9		51
1977	0	1		30		30.0		30
TOTAL	S	651		26,262		40.3		71
			FIELD (GOAL A	CCURACI	,		
	1.	19 2	0-29	30-39	40-49	50	+	
	25-		7-89	58-89	52-102	4-3	20	
Pct.	8	9.3	86.5	65.2	51.0	20	.0 TO	TAL 65.8
				RUSHIN	G			
Year		Att.	Yds		Avg.	Lon	g	TD
1971 1973		1	12		12.0	12		0
TOTALS		1 2	-3		-3.0	-3		0
OTALS		-	9			12		0
			200	PASSIN	No.			
Year 1974	Att.	Comp.	Pct.	Yds.	Long	TD	Av. Gn	
1974	1	1	100.0	27	27	0	27.0	0
	2	2	100.0	0	1	0	0.0	0
1976	1	0	.000	0	0	0	0.0	0
TOTALS	4	3	75.0	27	27	0	6.8	

Doubled as the team's punter from 1968 through 1976, owning career average of 40.3 yards. Erased many earlier club records set by Horace Gillom in the 1950s. Married Dianna Gayle Heikes of Fountain, Colo., Dec. 19, 1964. Two daughters: Michelle Lee (9-7-70) and Melinda Gale (2-12-73). Is a member of Fellowship of Christian Athletes and does much public speaking in connection with this group. Named in 1969 as Colorado's Pro Athlete of Year by state's Sports Hall of Fame. Resides in Lake George, Colo.



BILL COWHER—Linebacker

BIRTHDATE—May 8, 1957 BIRTHPLACE—Pittsburgh, Pa. HOW ACQUIRED—Free Agent COLLEGE—North Carolina State HIGH SCHOOL—Carlynton (Pittsburgh) HEIGHT—6-3 WEIGHT—225 YEARS PRO—2

"The game of football is being in the right place at the right time," says Bill and that describes perfectly his rookie campaign with the Browns last season.

Signed as a free agent, the former North Carolina State athlete earned a place on the roster and started against Chicago and Baltimore in the injury absence of Robert L. Jackson at one of the inside linebacker posts.

"I knew he was ready," says fellow inside linebacker Dick Ambrose. "He's smart, fast enough, likes to hit and knows the program."

Bill finished with 45 tackles and says, "Linebackers have to be good tacklers, especially in the 3-4 defense, and I think I've got a nose for the ball."

Passed over in the 1979 draft, he signed with Philadelphia as a free agent and was the last linebacker cut after sticking through three pre-season games.

Captained N.C. State his senior year, twice led the team in tackles, was all-conference three times and helped beat the University of Pittsburgh in the Tangerine Bowl. Latter was particularly satisfying since he was born in Pittsburgh and grew up there.

Single, he joined the growing colony of Browns living in the Greater Cleveland area year-around, renting an apartment in Berea.



RON CREWS—Defensive Tackle

BIRTHDATE—Oct. 9, 1956 BIRTHPLACE—Springfield, III. HOW ACQUIRED—Draft (4a in '80) COLLEGE—Nevada-Las Vegas HIGH SCHOOL—Hickman (Columbia,

Mo.) HEIGHT—6-3 WEIGHT—256 YEARS PRO—2

One of a number of promising young defensive linemen to make the squad last year, Ron backed up durable Henry Bradley at the grueling nose tackle position.

Has a powerful build and a reputation as a big-play pass rusher with exceptional mobility. Figures to make his presence felt even more this year with a pro season under his belt.

Drafted in the fourth round out of Nevada-Las Vegas, where he earned Player of the Year award as a senior with 44 unassisted tackles, 20 assists and six sacks.

Began his career at Notre Dame, but underwent knee surgery and later transferred. Credited with nine tackles as a Browns' rookie.

Returned to Nevada-Las Vegas this year to work toward his degree in hotel administration.



THOM DARDEN—Safety

BIRTHDATE—August 28, 1950 BIRTHPLACE—Sandusky, Ohio HOW ACQUIRED—Draft (1st in '72) COLLEGE—Michigan HIGH SCHOOL—Sandusky HEIGHT—6-2 WEIGHT—193 YEARS PRO—9

Became the Browns' all-time leading interceptor on October 19th last year when he picked off a 62-yard pass from Green Bay quarterback Lynn Dickey intended for James Lofton late in the first quarter.

It marked the 41st time Thom had done what defensive backs love best to do and pulled him out of a deadlock with the late Warren Lahr in that department. Added another one in the final game at Cincinnati to help nail down the AFC Central title for the Browns.

Long regarded as one of the finest free safeties in pro football, Thom has boosted his club record return yardage on interceptions to 752 in eight seasons. Figure undoubtedly would be higher had he not been forced to miss the 1975 campaign because of knee surgery required in pre-season.

Thom has been one of the main stabilizing factors in the secondary since being a first-round draft choice out of the University of Michigan in 1972. First set a Browns record in 1978 by intercepting 10 passes to surpass the season mark held by Tommy James for 28 years.

The pride of Sandusky, Ohio, was Cleveland's lone representative in the Pro Bowl that winter in addition to being named the team's Defensive Player of the Year by the Cleveland Touchdown Club, and voted Northern Ohio's Pro of the Year by the Sports Media Assn. of Cleveland and Ohio.

		INTER	CEPTIO	NS		
Year	No.	Yds.	A	vg.	Long	TD
1972	3	64	2	1.3	20	0
1973	1	36	3	6.0	36	0
1974	87	105	1	3.1	31	0
1976	7	73	1	0.4	21	0
1977	6	107	1	7.8	49 46	1
1978	10	200				0
1979	5	125		5.0	39t	1
1980	2	42	2	21.0 23		0
TOTALS	42	752	1	7.9	49	2
		PUNT	RETUR	NS		
Year	No.	FC	Yds.	Avg.	Long	TD
1972	15	7	61	4.1	37	0
1973	9	10	51	5.7	11	0
1974	21	0	173	8.2	45	0
TOTALS	45	17	285	6.3	45	0
		KICKO	FF RETU	JRNS		
Year	No.	Yds.	Avg.		Long	TD
1980	1	-1	-	1.0	-1	0
	OPPO	NENTS' F	UMBLES	RECOV	ERED	
	Year				No.	
	1972				1	
	1974				1*	
	1976				1	
	1978				1	
	1979				1	
	TOTALS				5	
		*Ret	urn for 1	D.		

In 1979 was selected second-team All-Pro by Associated Press and second-team All-AFC by United Press International and last year named honorable mention All-AFC by UPI. Earned All-Big Ten honors as a junior and senior with the Wolverines, and played in the 1969 and 1972 Rose Bowls, plus the Hula Bowl his final year.

Now a permanent resident of the Greater Cleveland area, owns a home in Beachwood. A very busy person in off-season as time sales rep for WHK, flagship station of the Browns' radio network. Also has a one-hour Sunday night jazz show on WMMS. Is Browns' representative in McDonald's Ronald McDonald House program, a temporary home in the University Circle area of Cleveland for families whose children are receiving treatment for serious illnesses (primarily cancer) at Rainbow Bables' and Children's Hospital. Single.



OLIVER DAVIS—Safety

BIRTHDATE—August 29, 1954 BIRTHPLACE—Columbus, Ga. HOW ACQUIRED—Draft (4a in '77) COLLEGE—Tennessee State HIGH SCHOOL—Mt. Olive (Ft. Mitchell, Ala.) HEIGHT—6-1½ WEIGHT—205 YEARS PRO—5

Although his playing time was limited last season, Oliver had a fine day in a key victory over Cincinnati in Cleveland with his lone interception of the year and a 47-yard lateral following a theft by linebacker Clay Matthews.

Oliver's interception was the 11th of his four-year pro career. He also contributed 25 tackles.

Spent the season backing up starting cornerbacks Ron Bolton and Clinton Burrell after suffering a slight shoulder separation in pre-season, but saw action when the Browns went to 'nickel' and 'sixpence' defenses in passing situations.

Became the Browns' starting right cornerback as a fourthround draftee out of Tennessee State in 1977, but an elbow injury cost him three games the following year. Still finished with six interceptions, second-highest behind Thom Darden.

Teamed with Bolton at the corners in 1979 and was fifth on the team with 90 tackles. Thrives on contact, calling desire the key ingredient.

Had a vital interception and 33-yard return against the New York Jets on opening day in 1979 to set up a winning field goal by Don Cockroft with overtime about to expire.

Oliver was an All-America honorable mention at Tennessee State and intercepted three passes in the North-South Shrine Game. Also played in the Senior Bowl and Blue-Gray games. College coach John Merritt described him as one of the better defensive backs sent by the university to the NFL.

Single, he has been off-season resident of Greater Cleveland area, residing in Bedford Heights. He and rookie Joel Patten were winners of NFLPA drawing for free Caribbean cruise this winter.

		INTERCI	EPTIONS		
Year	No.	Yds.	Avg.	Long	TD
1977	3	71	23.7	32	0
1978	6	65	10.8	33	1
1979	1	33	33.0	33	0
1980	1*	70	35.0	47	Ō
TOTALS	11	239	21.7	47	1
		*1 La	teral for 23	yds.	
	OPPON	ENTS' FUM	BLES RECO	VERED	
	Year			No.	
	1979			1	



JOE DeLAMIELLEURE—Guard

BIRTHDATE—March 16, 1951 BIRTHPLACE—Detroit, Mich. HOW ACQUIRED—Trade (see bio) COLLEGE—Michigan State HIGH SCHOOL—St. Clement (Centerline, Mich.) HEIGHT—6-3 WEIGHT—245 YEARS PRO—9

Among the qualifications assistant coach Rod Humenuik seeks in offensive linemen are size, quickness, agility, feistiness, intelligence, alertness and instant recall. The man they call Joe D. has them all and was a ready-made prime addition when the Browns obtained him from Buffalo last year.

It was the week before the season opener that fans were pleasantly surprised to learn Joe had been acquired for draft choices No. 2 in 1981 and No. 3 in 1982. Four games into the season he made his first start for Cleveland following an injury to Robert E. Jackson and played regularly the remainder of the campaign.

"Each week I felt better and better because I knew I was contributing more and more," says Joe. "I never knew any right guards who won football games, but I know they can help."

Joe has been a major help on offensive lines ever since the Bills drafted him in the first round out of Michigan State in 1973. Played in 103 consecutive games for the Bills.

Fitted in so smoothly with the Browns last season that he wound up being named to the AFC Pro Bowl squad for sixth straight year. Also was voted All-AFC by United Press International and All-Pro by the Pro Football Writers Assn.

"I'm a blue-collar guy, a factory-town guy," says Joe. "I come from a family of 10 kids and my wife comes from a family of eight. Cities like Cleveland, Detroit and Buffalo are my kind of towns. This works out perfectly for us. I just couldn't be happier about coming to Cleveland."

Was the most honored Buffalo lineman since Billy Shaw in the 1960s. Three-time All-Big Ten as a guard and tackle under Duffy Daugherty, gained All-America honors his senior year, and played in the North-South and Senior Bowl games.

Majored in criminal justice at Michigan State and while with Bills spent one winter working for Erie County Sheriff's Department. When a Buffalo resident he participated in many civic activities including United Way, American Heart Assn., American Lung Assn. and others.

Now a resident of Detroit suburb Birmingham. Married Gerri Smith of Detroit, March 24, 1972. Four children: Ellen (7-25-73), Mary (9-3-76) and twins Todd and Alison (1-31-79). Is sales rep for Hawk Industries of Akron, Ohio.



TOM DeLEONE—Center

BIRTHDATE—August 13, 1950 BIRTHPLACE—Kent, Ohio HOW ACQUIRED—Free Agent COLLEGE—Ohio State HIGH SCHOOL—Roosevelt (Kent) HEIGHT—6-2 WEIGHT—248 YEARS PRO—10

Patience, hard work, and total dedication have combined with native ability to bring Tom to the point where he is recognized as one of the fine centers in pro football today.

Was named to the AFC Pro Bowl squad for a second straight time last winter, and voted second-team All-AFC by United Press International.

Pass protection is one of Tom's top abilities, but he admits it was an acquired skill. "I had to learn it all," he says, looking back to the time he was drafted in the fifth round by Cincinnati in 1972.

"If you can't pass protect, you can't make it in this league. If you can run block, too, it's a plus, but if you can't pass block, you don't have a chance."

Has held down the center job for the Browns in all but one of 85 regular season games since 1975, a year after being signed as a free agent. Settled in for a lengthy stay after being traded by Cincinnati and released by Atlanta and Houston in a matter of weeks the summer of 1974.

"The center's job is harder now with teams using the three-man line and putting a nose tackle right over center, but I like it that way," he says. "At least, I know where my man is. In a four-man front, my man could come from almost any direction."

Quiet confidence has marked Tom's progress since he succeeded John Demarie six games into the 1975 season. Has been a key part of one of the most effective pass protection units in the NFL. Cleveland had only 23 sacks in 554 pass plays last season.

Was an All-America first team choice at Ohio State where he also was named Most Valuable Player as a senior.

Married Mindy Karn of Gahanna, Ohio April 15, 1978. Resides with her and daughter Rachel (10-8-80) in Medina, Ohio. Took new off-season job as sales representative for Hawk Industries of Akron.



DOUG DIEKEN-Offensive Tackle

BIRTHDATE—February 12, 1949 BIRTHPLACE—Streator, III. HOW ACQUIRED—Draft (6th in '71) COLLEGE—Illinois HIGH SCHOOL—Streator HEIGHT—6-5½ WEIGHT—252 YEARS PRO—11

Moves into his 11th pro season with a 137-game string of consecutive starting assignments at offensive left tackle and high praise from Sam Rutigliano.

"Doug has the ability to 'absorb' a defensive player, to stay in front of him," says Rutigliano. "He also is smart. He studies the guy he's playing against and has great finesse. He's a fine technician."

Named to the AFC Pro Bowl squad for the first time last winter, he also moved up from All-AFC honorable mention in 1979 to second-team in voting gathered by United Press International. In addition, acts as the Browns' representative for the NFL Players Assn.

Remarkably durable and able to play despite injuries, Doug has missed more than half of a game only twice since taking over for Dick Schafrath 10 games into his rookie season in 1971. Both occasions were last fall when he suffered a knee sprain in the first half of a Monday night victory over Chicago and was able to play little against Baltimore six days later.

"Let's see, since I've been here I've had two knee operations, had a broken hand twice, dislocated an elbow, had bone chips, teeth chipped and the sprained knee," relates Doug. "The most painful problem is my foot. Somebody stepped on a bone or cartilage in my foot several years ago."

Yet the playing streak goes on, and Rutigliano says, "Doug is an amazing guy."

Drafted in the sixth round out of Illinois, where he scored seven touchdowns as a sophomore split end and two-year tight end. Still relishes the memory of making a TD catch on a pass from Dave Logan off a fake field goal play against Detroit in 1978 pre-season game.

Doug's development as an offensive tackle was especially impressive considering his only previous experience on the interior line was one quarter of the Blue-Gray game shortly before the Browns drafted him.

Has resided in the Greater Cleveland area since joining the club and owns a lovely lakefront home in Bay Village, a western suburb. Makes many appearances in and out of season before youth and hospital groups. Always willing to lend a hand to community projects. Single, he is the prankster of the club coming up with many witticisms and practical jokes on all players and members of the Browns' staff and media. Associated with former Brown Gene Hickerson as rep for a steel company.

	Year			No.	
				NO.	
	1976			1	
		SAF	ETY		
	Year			No.	
	1971			1	
		KICKOFF	RETURNS		
Year	No	Yds.	Avg.	Long	TD
1971	1	16	16.0	16	0
1973	2	14	7.0	7	0
TOTALS	3	30	10.0	16	0



RICKY FEACHER—Wide Receiver

BIRTHDATE—February 11, 1954 BIRTHPLACE—Crystal River, Fla. HOW ACQUIRED—Free Agent COLLEGE—Mississippi Valley State HIGH SCHOOL—Brooksville (Fla.) HEIGHT—5-10 WEIGHT—174 YEARS PRO—6

Figuring more prominently each year in the Browns' success, Ricky had his finest hour in five pro seasons in last year's important final regular season victory over Cincinnati.

Caught scoring passes of 35 and 34 yards less than three minutes apart early in the second half to bring Cleveland from seven points down to a 24-17 lead. The Browns went on to win, 27-24.

win, 27-24. "That was the greatest thing that ever happened in my career," says the popular wide receiver named by his teammates as the club's special teams' captain last year.

"I want to contribute in any way possible," he says. "I thank God that I have a lot of talent and I can do a lot of things."

Also scored touchdowns against Tampa Bay and in an earlier meeting with Cincinnati to bring his pro total to five. Finished with 10 catches for 244 yards and a 24.4-yard average, highest on the team last season.

Ricky has been particularly effective against the Bengals. His first TD catch against them last year covered 55 yards, second-longest of the season for the Browns. In 1979, he caught his initial pro TD at Cincinnati's expense, and recovered a fumble on a punt return to preserve a victory.

Drafted 10th by New England out of Mississippi Valley State in 1976, Ricky was signed by Cleveland as a free agent later that year after being released by the Patriots. Caught his first NFL pass two years later after establishing himself as a fine special teams performer.

He is single and resides in the Cleveland suburb of Warrensville Heights.

		RE	CEIVING			
Year	No.	Yds.	A	vg.	Long	TD
1978	4	76		9.0	42	0
1979	7	103	14	1.7	25	1
1980	10	244	24	1.4	55t	4
TOTALS	21	423	20	0.1	55t	5
		RU	SHING			
Year	Att.	Yds.	A	Avg. L		TD
1979	1	-1	-1.0		-1	0
		PUNT	RETURN	NS		
Year	No.	FC	Yds.	Avg.	Long	TD
1976	13	1	142	10.9	49	0
1977	2	0	15	7.5	15	0
TOTALS	15	1	157	10.5	49	0
		KICKO	F RETU	RNS		
Year	No.	Yds.	Avg.		Long	TD
1976	24	551	23	3.0	46	0
1977	11	219		9.9	26	0
1979	2	51	25	5.5	27	0
TOTALS	37	821	22	2.2	46	0
	OPPOI	NENTS' FI	JMBLES	RECOVE	ERED	
	Year				No.	
	1977				1	
	1978				1	
	1979				1	
	TOTALS				3	



JUDSON FLINT—Cornerback

BIRTHDATE—January 26, 1957 BIRTHPLACE—Farrell, Pa. HOW ACQUIRED—Free Agent COLLEGE—Memphis State HIGH SCHOOL—Farrell HEIGHT—6-0 WEIGHT—201 YEARS PRO—2

Signed as a free agent three weeks into the season last year after starting right cornerback Lawrence Johnson suffered a fractured shoulder. In addition to providing defensive backfield insurance, played on virtually every special teams' unit.

Projected himself into the spotlight by grabbing onside kickoffs to preserve Browns' victories over Chicago, Baltimore and Houston. Says, "The key is picking up the ball on the bounce, like an infielder catching the ball on the big hop."

Originally drafted in the seventh round by New England in 1979, but was lost for the season after the second pre-season game due to knee surgery to remove a torn cartilage. Rejoined the Patriots last summer and was the final player cut.

Was two-time All-Pennsylvania defensive back at Calif-

		KICKOFF	RETURNS		
Year	No.	Yds.	Avg.	Long	TD
1980	1	0	0.0	0	0
	OPPON	NENTS' FUM	BLES RECO	VERED	
	Year			No.	
	1980			1	

ornia (Pa.) State College, then transferred to Memphis State and earned a scholarship as a walk-on. Played safety as a junior and cornerback as a senior, finished with 74 tackles in two years and also returned punts.

Lived in Boston this offseason, Married Linda Martin of his home town, Farrell, Pa., in June.



FI VIS FRANKS—Defensive End

BIRTHDATE-July 9, 1959 BIRTHPLACE-Doucette, Texas HOW ACQUIRED-Draft (5th in '80) COLLEGE-Morgan State HIGH SCHOOL-Kirby (Woodville, Texas) HEIGHT-6-4 WEIGHT-238 YEARS PRO-2

Size, quickness and speed helped Elvis win a place on the roster as a fifth-round draftee behind starting defensive ends Lyle Alzado and Marshall Harris last season.

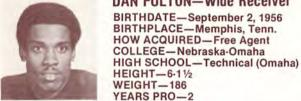
Has good pass rushing ability and, despite limited playing time, had one quarterback sack, 20 tackles and recovered an enemy fumble. Could figure even more prominently this second year.

Earned four letters at Morgan State, played in the Black All-Star Game, and was named to the All-American Pitt Courier team.

Was a football, basketball and track star in Woodville, Texas. Remained in the Greater Cleveland area this past offseason.

OPPONENTS' FUN	BLES RECOVERED
Year	No.
1980	1

DAN FULTON—Wide Receiver



Buffalo Bills' No. 3 selection in 1978. Missed his first season with Bills due to foot problems, played in six games in 1979 and caught two passes. Released last year before start of season.

AP first team All-America in 1976 when he led the nation's college receivers with 67 receptions good for 1,581 yards and 16 touchdowns. Once caught TD passes in 11 straight games. Attended Nebraska for one year before switching to Nebraska-Omaha.

Single and lives in Omaha. Plays the saxaphone; hobbies are chess and basketball. Has done much volunteer work at boys' clubs and YMCA.

		R	ECEIVING		
Year	No.	Yds.	Avg.	Long	TD
1979	2	34	17.0	18	0

DON GOODE—Linebacker



BIRTHDATE—June 21, 1951 BIRTHPLACE—Houston, Texas HOW ACQUIRED—Trade (see bio.) COLLEGE—Kansas HIGH SCHOOL—Booker T. Washington (Houston) HEIGHT—6-2 WEIGHT—240 YEARS PRO—8

Helped provide experienced reserve strength at outside linebacker after being acquired from San Diego for a draft choice (fourth in '81) a few days prior to last year's opener.

Participated in 24 tackles and had one quarterback sack. Browns released five-year veteran Dave Graf to make room for Don.

A quick, powerfully-built athlete, he was the 15th player in the nation chosen in the 1974 draft after co-captaining the University of Kansas team as a senior. Was the second of Chargers' two first round choices.

Missed only one game in first five seasons with Chargers before suffering a shoulder separation in the final 1979 preseason game. Returned after three weeks, but underwent surgery at the end of the season.

Has nine interceptions as a pro, including six in 1976. Made 24 tackles with the Browns last year.

Married Pat Davis, Feb. 28, 1981. Resides in Houston.

		INTE	RCEPTION	IS		
Year	No.	Yds.	Av	g.	Long	TD
1975	1	37	37	.0	37	0
1976	6	82	13	.7	27	0
1978	1	0	0	.0	0	0
1979	1	0	0	.0	0	0
TOTALS	9	119	13	.2	37	0
	OPPO	NENTS' F	UMBLES	RECOVE	RED	
	Year				No.	
	1070				4	
	1976				1	
	1976	PUN	T RETURN	IS		
Year	1976 No.	PUN FC	T RETURN Yds.	IS Avg.	Long	TD
Year 1978					Long	TD
		FC	Yds.	Avg.		



CHARLIE HALL—Linebacker

BIRTHDATE—December 2, 1948 BIRTHPLACE—Yoakum, Texas HOW ACQUIRED—Draft (3rd in '71) COLLEGE—Houston HIGH SCHOOL—Yoakum HEIGHT—6-31/2 WEIGHT—235 YEARS PRO—11

"Charlie is a very solid player. He's steady, game-in, gameout, and very tough against the run."

Those were the words of Dick MacPherson, who coached the Browns' linebackers for three seasons before becoming the head coach at Syracuse University early this year. Charlie was fourth in total tackles on the club in 1980

Charlie was fourth in total tackles on the club in 1980 with 96, and also had two quarterback sacks along with boosting his interception total as a pro to 12. His latest thefts came against Green Bay and Pittsburgh.

Admits that competition brings out the best in him. Has been an effective, reliable force at left linebacker ever since becoming a regular a year after being drafted in the third round out of the University of Houston in 1971. Cleveland used a choice obtained from Kansas City in exchange for defensive end Marvin Upshaw to select Charlie.

Has started 131 consecutive regular season games. Says, "I'm fortunate not to have had any serious injuries. I think the secret is to stay in condition the year around.

"I went to training camp last year 15 to 20 pounds under my training weight. That's from working on my farm, tossing bales of hay around, putting in fence posts by hand and things like that. It's a lot tougher than playing football."

Is proudest about never having missed a practice either in college or as a pro. Was named the Browns' Defensive Player of the Year by the Cleveland Touchdown Club in 1979.

Married Ruby Riley of Houston, July 1, 1968. Son Roderic Charles (9-17-71) and daughter Michelyn DeShaun (9-7-75). Lives in Yoakum, Texas where he operates a cattle ranch. Completed construction of a new home last year.

		INTER	RCEPTION	IS		
Year	No.	Yds.	Av	g.	Long	TD
1972	1	12	12	.0	12	0
1974	2	54	18	.0	291	1
1975	2	28	14	.0	19	0
1976	1	12	12	.0	12	
1977	1	2	2	.0	2	0
1978	1	6	6.	.0	6	0000
1979	2 2	14	7	.0	11	0
1980	2	3	1	.5	3	0
TOTALS	12	131	11	.0	29t	1
	OPPON	IENTS' F	UMBLES	RECOVE	ERED	
	Year				No.	
	1972				2	
	1974				1	
	1975				2*	
	1976				1	
	1977				2	
	1978				1	
	TOTALS			_	9	
		.Recove	ered one f	or TD		
		PUN	T RETURN	NS		
Year	No.	FC	Yds.	Avg.	Long	TO
1973	1	0	10	10.0	10	0



DINO HALL—Kick Returns-Running Back

BIRTHDATE—December 6, 1955 BIRTHPLACE—Atlantic City, N. J. HOW ACQUIRED—Free Agent COLLEGE—Glassboro State HIGH SCHOOL—Pleasantville (N. J.) HEIGHT—5-7 WEIGHT—165 YEARS PRO—3

"Dino's a big guy, he's just not tall," says Sam Rutigliano. "He's a tough guy."

The smallest of the Browns at 5-7 also is one of the most exciting to watch, especially as a kickoff returner. Was very busy again in that department last season with 32 for 691 yards and a 21.6-yard average. Longest runback covered 49 yards against Baltimore.

Now ranks as the Browns' all-time leading kickoff returner with 82 in only two seasons.

Dino also returned six punts, and rushed twice for 26 yards. Recovered a Bengal punt return fumble in the final game to open the way to a touchdown that pulled Cleveland even, 24-24.

Tied NFL record two years ago in his first pro game with nine kickoff returns for 172 yards against Pittsburgh. Also set Browns' season records of 50 kickoff runbacks for 1,014 yards.

Scored his first pro touchdown in 1979 with a 52-yard run from scrimmage against St. Louis.

Averaged 133 yards a game as a senior in college and was the NCAA Division II national rushing champion. Batted .340 for the baseball team and was successful on 99 of 105 basestealing attempts.

Single, resides in Pleasantville, N.J. near Atlantic City. Returned to Glassboro State in offseason to continue studies toward degree in physical education.

		RL	SHING			
Year	Att.	Yds.	A	vg.	Long	TD
1979	22	152	6	5.9	521	1
1980	2	26	13	3.0	19	0
TOTALS	24	178	7	7.4	52t	1
		RE	CEIVING			
Year	No.	Yds.	A	vg.	Long	TD
1979	2	14	7.	.0	8	0
		KICKOF	F RETU	RNS		
Year	No.	Yds.	A	vg.	Long	TD
1979	50	1,014	20	0.3	33	0
1980	32	691	21	1.6	40	0
TOTALS	82	1,705	20	0.8	40	0
		PUNT	RETURN	NS		
Year	No.	FC	Yds.	Avg.	Long	TD
1979	29	5	295	10.2	47	0
1980	6	3	41	6.8	14	0
TOTALS	35	8	336	9.6	47	0
	OPPO	NENTS' FU	MBLES	RECOVE	ERED	
	Year				No.	
	1980				1	



MARSHALL HARRIS Defensive End

BIRTHDATE—December 6, 1955 BIRTHPLACE—San Antonio, Texas HOW ACQUIRED—Trade (see bio.) COLLEGE—Texas Christian HIGH SCHOOL—Southwest (Ft. Worth) HEIGHT—6-6 WEIGHT—261 YEARS PRO—2

One of the major surprises on the club last year in not only filling a gaping hole at left end in the Browns' newlycreated 3-4 defense, but doing so well he was named to the UPI's All-Rookie team.

"I came in as a longshot and the Browns were skeptical," admits Marshall. "It wasn't until the third or fourth week that I began to come on."

Originally drafted in the eighth round by the New York Jets in 1979, but left training camp after a week and a half.

An accomplished painter and sculptor, he turned to the art field for a job before finally reconsidering. Browns gave the Jets a 1981 draft choice (8th) to obtain him.

"Pro football is an opportunity not given to everyone in a lifetime," he says. "It worried me that I might be sitting around at the age of 45, wishing I would have stayed in football.

"It was a gamble for any team to give me a second chance. There was nothing that said a guy who walked out of one camp wouldn't do it again."

Not only stuck with the Browns but played fulltime, made

55 tackles, had two sacks, and recovered one fumble.

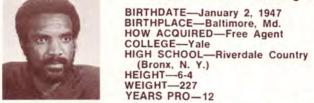
Says coach Sam Rutigliano, "He has become a better pass rusher and is going to get stronger and better. Marshall is bright and has a good feel for what you want him to do."

Earned four letters at Texas Christian University. Had 106 tackles as a senior and was named the School's most valuable player by the coaches. Associated Press placed him on its All-Southwest Conference second team.

Became offseason resident of Greater Cleveland area, residing in Parma. Single.

OPPONENTS' FUI	MBLES RECOVERED
Year	No.
1980	1

CALVIN HILL—Running Back



"Calvin is an amazing guy," marvels Sam Rutigliano after watching the veteran's latest series of outstanding contributions, including a team-high six touchdown catches last season.

"He has super hands, is a big target and he's good at finding a hole in the zone. It's tough to measure by statistics just what he has meant to us."

Longest reception was a 50-yarder against Green Bay to spark a two-touchdown rally in the closing minutes for a 26-21 victory. Caught five for 94 yards for the day. Also had a 43yarder on one of two scoring plays against Tampa Bay, and a 31-yarder against New England.

"I like to use him when the other team is in a blitzing situation," says quarterback Brian Sipe.

Carried the ball only once throughout the 16-game regular season and gained 11 yards against Cincinnati. But topped that in the divisional playoff game with Oakland by taking a sweep 18 yards for the longest run of the day to set up a field goal, giving Cleveland a 9-7 third-quarter lead.

Career totals in 11 years of NFL ball now stand at 6,060 yards rushing, and 2,711 yards receiving. Total TD's are 63.

Says Calvin, "I enjoy playing; I enjoy watching film; I enjoy strategy; I even enjoy training camp. I'm the kind of guy who would probably be playing touch football if I weren't playing football here. I'm a fan as well as a player."

football here. I'm a fan as well as a player." Was the Dallas Cowboys' No. 1 draft pick out of Yale in 1969, and gained immediate pro stardom. Had 5,009 yards rushing, another 1,359 receiving and scored 45 TD's in six seasons. Helped Dallas reach Super Bowls V and VI.

Signed with the Browns as a free agent four weeks into the 1978 season after seeing limited duty with Washington for two years, and did much to alleviate a backfield shortage created by injuries. Had played briefly in 1975 with Hawaii of WFL. Stepped in and rushed for 289 yards, caught 25 passes for 334 yards, and led all running backs in the league with six scoring receptions.

Became one of only seven receivers in Cleveland history to catch three scoring passes in a game in a 1978 clash with Baltimore.

Honors have been numerous over the years, including being named to the Pro Bowl in 1972 and 1974, and being named Rookie of the Year by Sporting News in 1969. Has business interests in Texas and Virginia and in 1979 accepted assignments as Senator John Glenn's representative in the Cleveland area for the campaign to seek summer jobs for high school students. Married Janet McDonald, Jan. 30, 1971. Son Grant (10-5-72). His wife and Clifford Alexander, former secretary of the army, are partners in a consulting business.

		RUSH	HING		
Year	Att.	Yds.	Avg.	Long	TD
1969	204	942	4.6	55	8
1970	153	577	3.8	20	4
1971	106	468	4.4	17	8
1972	245	1,036	4.2	26	6
1973	273	1,142	4.2	21	6
1974	185	844	4.6	27	7
1976	79	301	3.8	15	1
1977	69	257	3.7	34	0
1978	80	289	3.6	21	1
1979	53	.193	3.6	33	1
1980	1	11	11.0	11	0
TOTALS	1,448	6,060	4.2	55	42
		RECE	IVING		
Year	No.	Yds.	Avg.	Long	TD
1969	20	232	11.6	28	0
1970	13	95	7.3	21	0
1971	19	244	12.8	27	3
1972	43	364	8.5	33	3
1973	32	290	9.1	29	0
1974	12	134	11.2	39	0
1070	7	100	14.3	23	0
1976		154	8.5	23	1
1976	18				
	18 25	334	13.4	531	6
1977			13.4 10.0	531	6
1977 1978	25	334			



DAVE JACOBS—Kicker

BIRTHDATE—July 15, 1957 BIRTHPLACE—Scranton, Pa. HOW ACQUIRED—Free Agent COLLEGE—Syracuse HIGH SCHOOL—Washington (Philadelphia) HEIGHT—5-7 WEIGHT—155 YEARS PRO—2

Re-signed as free agent by New York Jets in November, 1979, he was helpful to them in latter stages of that season when regular kicker Pat Leahy was injured. Booted three field goals against Baltimore including a 42-yarder that was Jets' longest of season and his two field goals including the game winner with 1:57 left against New England, earned him a game ball.

Was Denver's 12th round choice in 1979, claimed by Jets in July and released two weeks later. Signed by New England and released in September.

PLACEKICKING								
Year	XPA	XP	FGA	FGM	TP			
1979	11	10	9	5	25			

Syracuse's leading all-time scorer with 234 points. Holds every school record and his 53 field goals placed him second on all-time NCAA list. Kicked record eight PAT's in East-West Shrine game and once had 54 successful PAT's in row at Syracuse.

Was All-State kicker at George Washington High School in Philadelphia. Has his degree in speech communication. Single, lives in Fayetteville, N.Y.



ROBERT E. JACKSON—Guard

BIRTHDATE—April 1, 1953 BIRTHPLACE—Charlotte, N. C. HOW ACQUIRED—Free Agent COLLEGE—Duke HIGH SCHOOL—North Mecklenberg (Huntersville, N. C.) HEIGHT—6-5 WEIGHT—260 YEARS PRO—7

Has played an important role in the success of the Browns' offensive line since being signed as a free agent rookie out of Duke in 1975.

Won a starting assignment his first season and remained at right guard for five years, except for temporary service at right tackle during an injury emergency in 1978.

Gave way to All-Pro Joe DeLamielleure early last season when a damaged knee put him out of action for four games, but still contributed in the Browns' method of rotating players to maintain freshness. After the season, Bob had a cartilage repaired in a knee and managed the club's winter basketball team while recuperating.

Went to Duke originally as a quarterback, but was switched to tight end and center before settling into a tackle post as a junior. His pulling ability on running plays led the Browns to convert Bob into a guard.

Now a permanent resident of the Greater Cleveland area, holding down an offseason job as sales representative for Gammons Products. Owns a home in suburban Bay Village. Married Linda Oldenburg of Rocky River on June 2, 1979.

	Year			No.	
	1975			1	
	1977			1	
	TOTALS			2	
		KICKOFF	RETURNS		
Year	No.	Yds.	Avg.	Long	TD
1976	1	16	16.0	16	0
1977	1	21	21.0	21	0
1978	1	19	19.0	19	0
1979	1	18	18.0	18	0
1980	1	0	0.0	0	0



ROBERT L. JACKSON—Linebacker

BIRTHDATE—August 7, 1954 BIRTHPLACE—Houston, Texas HOW ACQUIRED—Draft (1st in '77) COLLEGE—Texas A&M HIGH SCHOOL—M. B. Smiley (Houston) HEIGHT—6-1 WEIGHT—230 YEARS PRO—4

"Robert has so much in front of him. He has all the ingredients of a Jack Lambert," says Sam Rutigliano. High praise, but well-deserved after the inside linebacker's finest pro season yet in which he tied for second in team tackles with 104, and had three quarterback sacks. Also picked off his first two pro interceptions against Denver and Green Bay.

Beyond cold statistics, however, was the importance of Robert's emotional leadership. His inspired play did much to pull together a new and generally young 3-4 defense.

pull together a new and generally young 3-4 defense. "I play with emotion for myself, and I want to keep everyone else fired up," says Robert. "When they see one guy up like that, it gets them up, too. That's the way we did it in high school and college."

Since overcoming a severe knee injury at the very outset of training camp as a rookie in 1977, Robert has worked his way back to the high performance level that made him a firstround draft choice out of Texas A&M, where he earned All-America honors.

The Browns revamped their entire defensive concept last season with the objective of playing Robert fulltime alongside another hard-hitting inside linebacker, Dick Ambrose.

Among his more outstanding games last season, Robert was credited with 15 tackles against the Houston Oilers and prime running back Earl Campbell in a renewal of their college rivalry. "That was the real me," said the linebacker.

Pro scouts had Robert rated the fifth-best athlete in the nation four years ago behind only Tony Dorsett, Ricky Bell, Wilson Faumuina and Marv Powell. By now, the rating has been fully justified. So has the fact he was named first team by AP, UPI, Football News, NEA, Kodak and Pro Football Writers as a college senior.

Single, lives in Warrensville Heights, Ohio.

		INTERCI	EPTIONS		
fear	No.	Yds.	Avg.	Long	TD
1980	2	15	7.5	9	0



LAWRENCE JOHNSON—Cornerback

BIRTHDATE—September 11, 1957 BIRTHPLACE—Gary, Ind. HOW ACQUIRED—Draft (2a in '79) COLLEGE—Wisconsin HIGH SCHOOL—Roosevelt (Gary) HEIGHT—5-11¹/₂ WEIGHT—204 YEARS PRO—3

Starting anew this season after recovering from a fractured left shoulder, Lawrence is seeking to regain the regular right cornerback assignment he had earned shortly before the injury.

Was hurt in a Monday night game against Houston on the second weekend of the season and spent the remainder of the campaign recuperating. Clinton Burrell, who came in the same 1979 draft as Lawrence, took over on the right side.

Although drafted in the second round out of Wisconsin, played little as a rookie but learned a great deal and was ready when given the chance. Pulled down the Browns' first interception of the 1980 season in the opener against New England, and recovered an Earl Campbell fumble shortly before being injured in the second quarter against the Oilers.

"It was sort of discouraging to come here rated pretty high and not have the chance to play the first year, but that's what can happen when you go from one level to the next in football," says Lawrence. "I didn't get the chance to cover many great receivers in the Big Ten."

A sprinter twice voted most valuable on the Badgers' track team, Lawrence also is a hitter at cornerback. "You can't be bashful," he says. "I can be a good, solid player." Won the Big Ten 60 and 300-yard dashes indoors and the 100 and 200-meters outdoors as a freshman, then repeated in the 300 indoors and 100 outdoors in 1977.

Concentrated on football his last two college years, played in the East-West Shrine and Japan Bowl games as a senior, and was rated the best college defensive back in the nation by every pro scouting combine.

Although his home is in Gary, Ind., he remained in Cleveland this year and enrolled at Cleveland State University where he took courses in correctional institution administration. Single.

		INTERC	EPTIONS		
Year	No.	Yds.	Avg.	Long	TD
1980	1	3	3.0	3	0
	OPPON	NENTS' FUM	BLES RECO	VERED	
	Year			No.	
	1980			1	



DAVE LOGAN—Wide Receiver

BIRTHDATE—February 2, 1954 BIRTHPLACE—Fargo, N. D. HOW ACQUIRED—Draft (3rd in '76) COLLEGE—Colorado HIGH SCHOOL—Wheatridge (Colo.) HEIGHT—6-4 WEIGHT—216 YEARS PRO—6

"Practice is the only way to have the last word," says Dave. He catches a minimum of 35 passes each day in practice and the work has translated into a parade of last words at the expense of many of the best defensive backs in the NFL.

Among his more notable feats last season were eight catches for a Browns' season-high 131 yards against Pittsburgh, six catches for 87 yards against the New York Jets and five catches for 85 yards against Baltimore.

He gathered in a 65-yarder, longest of the year by a Cleveland receiver, in the season finale at Cincinnati and scored on a 46-yarder to overcome Green Bay, 26-21, with only 16 seconds left.

Dave's 822 yards led all Cleveland pass catchers, and his 16.1-yard average was highest among the regulars. The yardage total placed him 10th in the AFC, despite injuring an ankle in the season opener and missing more than half of the final game after spraining an ankle and knee.

Was named honorable mention All-AFC by United Press International.

The Browns' third-round draft pick out of Colorado in 1976 now has pro totals reading 171 receptions for 2,777 yards and 16 TDs. His 65-yard catch was the longest of his career. Often called "a Gary Collins with speed," Dave blends in

Often called "a Gary Collins with speed," Dave blends in perfectly with fellow wide receiver Reggie Rucker and tight end Ozzie Newsome to make one of the most formidable trios in pro football.

Established a club record of 36 straight games in which he caught at least one pass before being stopped by Houston in the Astrodome. Rucker set the previous mark of 32 in the 1975-77 period.

Helped set the tempo for the season in 1979 by grabbing a 37-yard pass from Brian Sipe with 14 seconds left in regulation time to set up a tying field goal against the Jets, then pulled down a 22-yard toss with 24 seconds left in overtime to position the ball for a winning field goal. Also scored two TD's only 1:53 apart against Pittsburgh that year.

Won four letters in football and three in basketball in college, and was the Buffaloes' second-most prolific receiver in history with 68 catches for 1,078 yards.

Is such a remarkable athlete that he was drafted by three pro sports teams, the others being the Kansas City Kings of the NBA and the Cincinnati Reds of the National League. Spurned both to eventually cast his lot with the Browns.

Single, he lives in Lakewood, Colo., a Denver suburb. Returned to Cleveland for a couple months this winter and was a mainstay of the Browns' basketball team.

			RI	ECEIVII	NG			
Year		No.	Yds.		Avg.	Lor	ng	TD
1976		5	104		20.8	52	2	0
1977		19	284		14.9	42	2	1
1978		37	585	-	15.8	44	1	4
1979		59	982		16.6	46		7
1980		51	822		16.1	65		4
TOTAL	S	171	2,777		16.2	65	5	16
			P	ASSIN	G			
Year	Att.	Comp.	Pct.	Yds.	Long	TD	Av. Gn.	Int.
1977	2	0	-	-	-	-	-	_



CLAY MATTHEWS—Linebacker

BIRTHDATE—March 15, 1956 BIRTHPLACE—Palo Alto, Cal. HOW ACQUIRED—Draft (1a in '78) COLLEGE—Southern California HIGH SCHOOL—New Trier (E. Winnetka, III.) HEIGHT—6-2 WEIGHT—230 YEARS PRO— 4

"My philosophy is to become a little better player each day of practice and improve on a different thing each week," says Clay.

Closely following those convictions, the Browns' regular rightside linebacker made tremendous strides last season.

Switching from the inside, where he had played most of his college career at the University of Southern California, to the outside posed some problems for Clay as a rookie and into his second pro season.

"I didn't play much my first season here, so 1979 really was my rookie season and at an unfamiliar position," he says. "It was a whole re-learning process. All of a sudden I was going up aginst some of the best athletes in the world and while I wasn't spectacular, I don't think I was hurting us."

Actually showed so much promise the summer of '79 that veteran Gerald Irons was released. Blossomed last season to rank fifth on the team in tackles with 83, and second in sacks with five.

Had his third pro interception in the first game against Cincinnati and next time Bengals got the ball Clay stripped a receiver of the ball and recovered his third fumble. Missed two early season games after suffering strained knee ligaments against Houston.

Was defensive leader at USC and despite missing the first three games as a senior due to an ankle injury, still was third in tackles. Browns had him rated the fifth-highest player in the nation behind Earl Campbell, Wes Chandler, Terry Miller and Steve Little prior to the draft.

Married Leslie Zdenek of Encino, Cal., Jan. 13, 1979. Daughter Jennifer Lynn born last Feb. 22. Resides in Los Angeles. Is an avid model airplane flyer. Is involved in real estate development in Los Angeles area.

			EPTIONS		
Year	No.	Yds.	Avg.	Long	TD
1978	1	5	5.0	5	0
1979	1	30	30.0	30	0
1980	1	6	6.0	6	Ő
OTALS	3	41	13.7	30	0
	OPPON	ENTS' FUM	BLES RECO	VERED	
	Year			No.	
	1979			2	





BIRTHDATE—February 23, 1958 BIRTHPLACE—Montebello, Cal. HOW ACQUIRED—Draft (4b in '80) COLLEGE—Southern California HIGH SCHOOL—Bishop Amat (La Puente, Cal.) HEIGHT—6-2 WEIGHT—185 YEARS PRO—2

Has yet to throw his first official pro pass, but shows the potential to eventually become a "left-handed Brian Sipe" in the opinion of those who have watched him closely.

"I have all the confidence in the world in Paul," says Sam Rutigliano. "I feel a lot more secure with him than I was my first two years here. He's going to be a pro quarterback, just like Brian."

Says Paul, "Sitting and watching and learning without actually playing is the way to go. It's better than having to learn on the move. I've learned a lot of subtle things just watching Brian play."

Saw brief service against Seattle, Pittsburgh, Baltimore and Cincinnati, but primary duty as a fourth-round draftee out of Southern Cal last year was holding placements for Don Cockroft.

Has an impressive list of college credentials after leading the Trojans to two Rose Bowl victories and one National Championship. Holds the NCAA record for lowest interception percentage, only 13 in 561 pass attempts, among many marks he established.

His USC standards include most touchdowns by passing (37), most passing yardage (4,138) and highest passing completion percentage (59.7). Named first-team All-PAC 10 and second-team All-America by Associated Press, and starred in the Hula Bowl.

Was cool in pressure situations at USC, firing a TD pass against Louisiana State for a 17-12 win and directing an 83yard march late in the game to defeat Ohio State in the 1980 Rose Bowl, 18-17.

McDonald was treasurer of the Blue Key Fraternity and a member of the Blackstonians, a pre-law honor society. He is single and is aiming for a career in law or business. Took some business finance courses at USC this winter. Lives in Covina, Calif.

		RUS	HING		
Year	Att.	Yds.	Avg.	Long	TD
1980	3	-2	-0.6	-2	0
	OPPON	ENTS' FUM	BLES RECO	VERED	
	Year	14 M. 10 M.		No.	
	1980			1	



CLEO MILLER—Fullback

BIRTHDATE—September 5, 1952 BIRTHPLACE—Pine Bluff, Ark. HOW ACQUIRED—Free Agent COLLEGE—Arkansas AM&N HIGH SCHOOL—Merrill (Pine Bluff) HEIGHT—5-11 WEIGHT—214 YEARS PRO—7

Although used primarily for his blocking ability last year, Cleo reminded everyone he still can be quite a rusher as well with 28 carries for 139 yards and both Cleveland touchdowns in a 17-14 triumph over the Houston Oilers in the Astrodome.

"It's nice to have people like Cleo around," says Sam Rutigliano. "Among other things, he's the best blocker we have."

One of the veteran running back's runs against the Oilers covered 50 yards and was the second-longest against Houston all season. It also was the longest of Cleo's seven-year pro career, topping a 47-yarder he had as a rookie with Kansas City in 1974.

Chiefs signed him as a free agent out of Arkansas A&M, then released him a year later. The Browns promptly signed him after Larry Poole fractured an arm in the eighth game against Detroit.

Averaged 5.0 yards per carry last season, but main contribution was his exceptional blocking, particularly for fullback Mike Pruitt.

"I know I have the ability to run with the ball as well as anybody, but this is what the coaches want me to do, so I accept it and do the best I can," says Cleo. "It has become a matter of pride in the way I block.

"I also know there are players on other teams who are afraid of me, who don't want to see me come into the game because they know I can do the job as a blocker. It pleases me that guys respect me."

		RUS	HING		
Year	Att.	Yds.	Avg.	Long	TD
1974	40	184	4.6	47	0
1975	6	3	0.5	6	1
1976	153	613	4.0	21	4
1977	163	756	4.6	38	4
1978	89	336	3.8	18	1
1979	39	213	5.5	39t	1
1980	28	139	5.0	50	3
TOTALS	518	2,244	4.3	50	14
		RECE	IVING		
Year	No.	Yds.	Avg.	Long	TD
1974	14	149	10.6	34	0
1975	2	20	10.0	10	0
1976	16	145	9.1	38	0
1977	41	291	7.1	28	1
1978	20	152	7.6	23	0
1979	26	251	9.7	33	0
1980	2	8	4.0	7	0
TOTALS	121	1,016	8.4	38	1
		KICKOFF	RETURNS		
Year	No.	Yds.	Avg.	Long	TD
1974	14	310	11.1	19	0
1975	12	241	20.1	31	0
1976	1	23	23.0	23	0
1978	1	15	15.0	15	0
1979	1	14	14.0	14	0
1980	2	22	11.0	13	0
TOTALS	31	625	20.2	31	0

Has played both fullback and halfback for the Browns and gained 756 yards rushing in 1977. Included was a 21-carry,

117-yard performance against Buffalo.

In addition to his blocking, Cleo is a valued part of the Cleveland offense with his quickness, determination and thorough knowledge of the system. He also is a major special teams contributor.

Lives in Pine Bluff, Ark., where he was born. Is a loan officer of National Bank of Commerce in offseason. Married Lenel Stribling, March 20, 1971. Two children: Latricia Denice (8-18-72) and Cleo III (9-19-75). Lives in Greg Pruitt's home during season.



MATT MILLER—Offensive Tackle

BIRTHDATE—July 30, 1956 BIRTHPLACE—Durango, Colo. HOW ACQUIRED—Draft (4a in '79) COLLEGE—Colorado HIGH SCHOOL—Durango HEIGHT—6-6 WEIGHT—270 YEARS PRO—3

Back for a fresh start on his still young pro career, interupted last year by knee surgery following an early training camp scrimmage with the Buffalo Bills.

Has the size, strength and quickness to be an excellent offensive tackle, with only experience lacking. Drafted in the fourth round out of Colorado in 1979, but saw limited duty while involved in the learning process.

Was a three-year starter in college and one of the nation's leading interior linemen, despite the need for knee surgery between his junior and senior seasons. Can bench press 400 pounds and has been timed at 5:02 in the 40.

United Press International selected Matt as a first-team All-America, while Associated Press and Sporting News awarded him honorable mention. Also named on both wire services' All-Big 8 first team. Majored in geology and was twotime Academic All-Big 8 selection with B-plus average.

Enjoys golf and fishing. Single, lives in Durango, Colo.



TERRY MILLER

-Running Back

BIRTHDATE—January 7, 1956 BIRTHPLACE—Columbus, Ga. HOW ACQUIRED—Trade (see bio.) COLLEGE—Oklahoma State HIGH SCHOOL—Mitchell (Colorado Springs, Colo.) HEIGHT—5-10 WEIGHT—196 YEARS PRO—4

If Cleveland's trade for Terry Miller with Buffalo last May proves to be as good as the one consummated with the Bills just prior to the opening of the 1980 season for guard Joe DeLamielleure, then the club will be most fortunate. In each instance the Browns gave up two draft choices.

instance the Browns gave up two draft choices. No one, including Miller himself, has any explanation as to his performances in 1979 and 1980 after an outstanding freshman year in 1978. He was the Bills' No. 1 selection, fifth player taken in the 1978 NFL draft.

He ran for 1,060 yards, sixth highest rushing total ever by a first year back, in 1978 and was among only 11 NFL backs who rushed for more than 1,000 yards that season. Miller was the lone NFL back to have a 200 yard rushing game in 1978 when he ran for 208 yards on 21 carries against the New York Giants. He alternated with Roland Hooks in 1979, carried 99 fewer times than in 1978, and gained only 484 yards. Last year he carried the ball but 12 times for 35 yards when rookie Joe Cribbs emerged as Buffalo's prime rusher.

It is interesting that Miller and second year man Charles White will be seeking to unseat the Browns' current starting running back, Greg Pruitt because Pruitt once tried to recruit Miller for Oklahoma until he decided to cast his lot at Oklahoma State.

Miller was a consensus All-America in both his junior and senior years at Oklahoma State where he rushed for 4,754 yards and 49 touchdowns in four seasons. He was runnerup to Earl Campbell in the 1977 Heisman Trophy balloting. His 4,754 yards rushing is still a Big Eight record, as is his feat of rushing for over 1,000 yards in three straight seasons.

A finance major in college, he has business interests in oil, banking and construction in the Oklahoma City area. Resides in Yukon, a suburb of Oklahoma City. Single.

		RUSH	IING		
Year	Att.	Yds.	Avg.	Long	TD
1978	238	1,060	4.5	60	7
1979	139	484	3.5	75	1
1980	12	35	2.9	6	0
Totals	389	1,579	4.1	75	8
		RECEI	VING		
Year	No.	Yds.	Avg.	Long	TD
1978	22	246	11.2	52	0
1979	10	111	11.1	52	0
1980	3	25	8.3	25	0
Totals	35	382	10.9	52	0
		KICKOFF	RETURNS		
Year	No.	Yds.	Avg.	Long	TD
1979	8	160	20.0	24	0
1980	16	303	18.9	43	0
Totals	24	463	19.3	43	0



JOHN MOHRING—Linebacker

BIRTHDATE—November 14, 1956 BIRTHPLACE—Glen Cove, N.Y. HOW ACQUIRED—Free Agent COLLEGE—C. W. Post HIGH SCHOOL—Locust Valley (N.Y.) HEIGHT—6-3 WEIGHT—230 YEARS PRO—2

Acquired off the waiver list early last season, John helped provide valuable linebacker insurance and was impressive with special teams work after being released by the Detroit Lions. Signed on recommendation of new Browns' defensive coordinator, Marty Shottenheimer, who coached him at Detroit.

Recovered a Houston fumble on the opening kickoff in the Astrodome to set up a 7-0 Cleveland lead in a 17-14 victory. Also recorded a quarterback sack against Baltimore and made 16 tackles during the season.

Drafted in the eighth round out of C.W. Post College in 1979, John damaged his right knee on the fifth day of training camp and spent the season on the injured reserve list.

Primarily a defensive end in college and had three-year totals of 364 tackles and 49 sacks after being a walk-on. Twotime college division All-America choice and considered the best athlete ever turned out by C. W. Post. Married Trischa Madden of New York last May 2. Did construction work in offseason. Lives in Locust Valley, N.Y.

OPPONENTS FUN	BLES RECOVERED
Year	No.
1980	1



OZZIE NEWSOME—Tight End

BIRTHDATE—March 15, 1956 BIRTHPLACE—Muscle Shoals, Ala. HOW ACQUIRED—Draft (1b in '78) COLLEGE—Alabama HIGH SCHOOL—Colbert County (Leighton, Ala.) HEIGHT—6-2 WEIGHT—232 YEARS PRO—4

"A preacher once told me, 'Whatever you do, be the best at it," says Ozzie, and the former first-round draft choice from the University of Alabama is well on the way to accomplishing just that.

Pulled down 51 catches for 594 yards last season to bring his three-year pro totals to 144 for 1,964. Typically, all three of his scoring receptions came in tense, tight games. Ozzie has been a clutch player from the very beginning.

His 19-yard score against Green Bay triggered a dramatic rally in the last seven minutes. A week later, he gathered in an 18-yarder to complete another fourth-quarter come-frombehind-effort against Pittsburgh. Scored again in a rematch with the Steelers to help give Cleveland a lead it held until the game's final seconds.

Most productive game came in a triumph over Chicago as Ozzie caught five passes for 97 yards. Longest effort was a 44-yarder in a victory over Seattle.

"I want to be the best," he says. "Some say I already am, but other tight ends can do some things I can't. I've learned to do things a lot smoother, easier, but I've got a ways to go yet."

Being double and triple-teamed has reduced his yardage figures, but Ozzie willingly accepts that as being helpful to the club's overall success.

"I may not be as productive individually, but the way things are, we can be much more productive as a team," he points out. "When two guys are watching me, Dave Logan or Reggie Rucker has got to be open, and Brian (Sipe) knows it."

Comments receivers' coach Rich Kotite, "You tell him once and he fully understands. He applies it immediately."

Ozzie has lived up to his nickname, "The Wizard of Oz," from the day the Browns selected him in 1978 after a college career that led head coach Bear Bryant to describe him as "the finest receiver we've ever had at Alabama."

Although a wide receiver with the Crimson Tide, Ozzie was shifted to tight end upon reporting to the Browns and quickly adapted to his new role.

"I have no regrets now about switching," he says. "Not in the type of offense we have here. If we were more runoriented, I'd be highly disappointed. But the Browns are using all of my skills and at times I even have an inkling of being a wide receiver in the back of my mind."

Became the first rookie in the quarter-century history of the Cleveland Touchdown Club awards to be named the Browns' Offensive Player of the Year, and the following season was voted first-team All-AFC tight end by UPI and secondteam All-Pro by Associated Press. While he bases in Tuscaloosa, Ala., he has offseason job as public relations representative for Hyatt Regency Hotel of Birmingham. Single.

		RE	CEIVING			
Year	No.	Yds.	A	g.	Long	TD
1978	38	589	15	5.5	47	2
1979	55	781	14	1.2	74	9
1980	51	594	11	.6	44	3
TOTALS	144	1,964	13	3.6	74	14
		R	USHING			
Year	Att.	Yds.	A	Avg. Long		TD
1978	13	96	7	.4	33t	2
1979	1	6	6	.0	6	0
1980	2	13	6	.5	9	0
TOTALS	16	115	7	.2	33t	2
		PUNT	RETUR	NS		
Year	No.	FC	Yds.	Avg.	Long	TD
1978	2	1	29	14.5	24	0
1979	0	1	0	0.0	0	0
TOTALS	2	2	29	14.5	24	0



McDONALD ODEN—Tight End

BIRTHDATE—March 28, 1958 BIRTHPLACE—Franklin, Tenn. HOW ACQUIRED—Free Agent COLLEGE—Tennessee State HIGH SCHOOL—Spring Hill (Tenn.) HEIGHT—6-41/2 WEIGHT—215 YEARS PRO—2

When he arrived in training camp a year ago as a free agent rookie, McDonald vowed, "I am going to make this team."

The promise was fulfilled and the former Tennessee State captain went on to make his mark as a fine special teams' performer while helping to back up Ozzie Newsome at tight end.

This season, with Curtis Weathers moved to linebacker, McDonald looms even larger in the Browns' plans.

Caught three passes for 18 yards in his first pro campaign, but most notable accomplishment was a solid hit that jarred the ball loose from Houston's Jeff Groth on the opening kickoff return. Linebacker John Mohring recovered, the Browns scored in three plays, and the tempo was set for a crucial late-season victory.

Was all-state in football and basketball in high school, earned four grid letters in college, and played both tight end and wide receiver in the Senior Bowl. Also named to the Black College All-Star team.

While his home is in Spring Hill, Tenn., he lived in Cleveland this year and enrolled in some communication courses at Cleveland State University. Single.

		RECE	IVING		
fear	No.	Yds.	Avg.	Long	TD
980	3	18	6.0	8	0



CLIFTON ODOM—Linebacker

BIRTHDATE—Aug. 15, 1958 BIRTHPLACE— Beaumont, Texas HOW ACQUIRED—Draft (3d in '80) COLLEGE—Texas-Arlington HIGH SCHOOL—French (Beaumont) HEIGHT—6-2 WEIGHT—220 YEARS PRO—2

Promising outside linebacker with fine speed and a reputation as outstanding tackler. Gained valuable experience in a backup role as a third-round draft choice last season before going on the injured reserve list after eight games.

Captained the Texas-Arlington team as a senior and was the leading tackler for a second consecutive season until forced out by a chipped thigh bone. Surgery corrected the problem and he was sound again by draft time.

Had five unassisted tackles and one quarterback sack in limited playing time as a rookie last year. Once had 18 tackles in a college game and has been clocked at 4.7 seconds in the 40. Named to the All-Southland Conference second team as a senior.

Was an outstanding high school player in Beaumont, where he still lives. Single. Took courses at Texas-Arlington this offseason.



JOEL PATTEN—Offensive Tackle

BIRTHDATE—Feb. 7, 1958 BIRTHPLACE—Augsberg, Germany HOW ACQUIRED—Free Agent COLLEGE—Duke HIGH SCHOOL—Robinson (Fairfax, Va.) HEIGHT—6-6 WEIGHT—240 YEARS PRO—2

Made rapid progress as a rookie free agent out of Duke last year despite being switched from his college role as a tight end to that of an offensive tackle.

"At Duke, all of us tight ends called ourselves 'wide receivers' because 90 per cent of our job was blocking, not catching passes," says Joel. "Even when we went out for a pass, most of the time we were only a decoy."

Could turn out to be a repetition of Doug Dieken's experience at Illinois. Dieken made the same transition in 1971 and went on to become one of the fine tackles in the NFL. Joel added 23 pounds to his upper body with a concen-

Joel added 23 pounds to his upper body with a concentrated weightlifting and eating program before reporting to camp last year and the bulk served him well.

Won three letters in college and co-captained the Blue Devils. Lived in Berea this past offseason and is single. Born in Germany where his father was an Army colonel.



GREG PRUITT—Running Back

BIRTHDATE—August 18, 1951 BIRTHPLACE—Houston, Texas HOW ACQUIRED—Draft (2a in '73) COLLEGE—Oklahoma HIGH SCHOOL—Elmore (Houston) HEIGHT—5-10 WEIGHT—190 YEARS PRO—9

"Greg's catching hasn't surprised us," says offensive

backfield coach Jim Garrett. "He has the most remarkable hands of anybody I've ever seen. He has fantastic hands, like he's catching a tennis ball."

With his repaired knee still not quite fully recovered, Greg turned to receiving as his primary contribution to the Browns' division title drive last season. This year, he hopes to regain his full effectiveness as a ball carrier, as well.

Pulled down a career-high 50 passes in 1980, good for 444 yards and five TDs. Bulk of the catches came during the critical stretch drive.

On the ground, Greg's work was limited to 40 carries for 117 yards, lowest production in his eight-year pro career.

"Greg wasn't ready as a regular runner last year," says Garrett. "He hadn't played as a regular since October, 1979, so he wasn't in the groove. He couldn't run full blast in practice, so he couldn't get his timing down — and timing is what he had. He makes so many remarkable cuts. He's the greatest athlete in knowing where the soft spots of the defense are."

The return of those skills would be a tremendous asset to the Browns' attack this season. Greg has darted and scampered for 5,372 yards since being a second-round draft pick out of Oklahoma in 1973 and has 25 TDs on the ground.

As a receiver, he has accounted for 2,386 yards and 13 TDs. Add to that another 1,441 yards returning kickoffs and 659 running back punts and the grand total of overall yardage climbs to an impressive 9,858. Beyond that, he has completed eight of 18 passes for an additional 182 yards.

"Greg is as tough a guy as there is in the league," says Garrett. "If he's healthy enough to be a regular again, we'll have a remarkable tandem with the two Pruitts." Mike has topped 1,000 yards each of the last two seasons at fullback.

Greg's most productive day last year resulted in 10 catches for 75 yards and a TD against the New York Jets. Also had six for 67 against Cincinnati, and scored twice on tosses in a 27-26 triumph over Pittsburgh. Longest reception was a 43yarder against the Packers.

Never encountered a knee problem until incurring a mild sprain against Dallas four games into the 1979 season. No sooner returned to a starting role five weeks later than he tore a ligament on the opening play at St. Louis and underwent surgery.

It took almost a full year before Greg was ready to resume a major load as a receiving threat coming out of the backfield, but progress was rapid once he began getting back into the groove.

Was primarily a kickoff and punt returner the first two years before breaking loose with three consecutive 1,000yard rushing seasons. Led the Browns in rushing five years in a row until 1979 and has gained 100 or more yards 17 times, including a career-high 214 against Kansas City in 1975.

Honored by the Cleveland Touchdown Club in 1974 as the Browns' Offensive Player of the Year, and was accorded the same award three years later when he also was chosen a third time for the Pro Bowl and named second-team All-Pro by NEA.

Stood only 4-3 when he began participating in sports in junior high and was 5-7½ when he entered Oklahoma. Played tight end in high school and caught over 80 passes as a senior.

Rushed for 1,665 yards at Oklahoma in 1971 and 938 yards in 1972 despite having opponents keying on him. Scored career total of 40 touchdowns in college and was named runner-up to Nebraska's Johnny Rodgers in voting for 1972 Heisman Trophy.

Earned his degree in journalism by returning to Oklahoma after each of first three seasons with Cleveland.

A gifted all-round athlete and competitor, Greg earned nearly \$100,000 in winnings from twice competing in tele-

			RI	JSHIN	G				
Year		Att.	Yds.		Avg.		Lor	ng	TD
1973	-	61	369		6.0		65	1	4
1974		126	540		4.3		54		3
1975		217	1.067		4.9		50		8
1976		209	1,000		4.8		64		4
1977		236	1.086		4.6		78		3
1978		176	960		5.5		70		3
1979		62	233		3.8		27		0
1980		40	117		2.9		19		0
TOTALS		1,127	5,372	_	4.8		78		25
			RE	CEIVIN	IG				
Year		No.	Yds.		Avg.		Lon	a	TD
1973		9	110		12.2		42	-	1
1973		21	274		13.0		42		1
1975		44	299		6.8		43		1
1976		45	341		7.6				
1976		37	471		12.7		27 60		1
1978		38	292		7.7		26		2
1979		14	155		11.1		27		1
1980		50	444		8.9		43		5
TOTALS		258	2,386		9.2		60		13
			PUNT	RETU	IRNS				
Year		No.	FC	Yds.	-	Avg.		Long	TD
1973		16	3	180		11.3		46	0
1974		27	0	349		12.9		72	0
1975		13	1	130		10.0		30	0
TOTALS		56	4	659		11.8		72	0
			KICKOF	FRE	TURN	S			
Year		No.	Yds.		Avg.		Lon		TD
1973		16	453		28.3		54		0
1974		22	606		27.5		88	t	1
1975		14	302		21.6		40		0
1976		1	27		27.0		27		0
1978		1	31		31.0		31		0
1979		1	22		22.0		22		0
TOTALS		55	1.441		26.2		88		1
			PA	SSING	G				
Year	Att.	Comp.	Pct.	Yds.	Lor	g	TD	Av. Gn.	Int.
1973	1	0	-	-	-		-	-	-
1974	2	2	100.0	115	60		2	57.5	0
1976	3	2	66.7	39	29		1	13.0	0
1977	9	4	44.4	28	13		3	3.1	0
1978	3	0	-	-	-		-	-	2

GREG PRUITT 100-YARD GAMES (17)

	1973	
Dec. 2	Kansas City	110
	1974	
Dec. 15	Houston	102
	1975	
Nov. 16	Oakland	103
Nov. 23	*Cincinnati	121
Dec. 14	*Kansas City	214
	1976	
Sept. 12	*New York Jets	124
Oct. 17	Atlanta	191
Oct. 31	Cincinnati	124
	1977	
Sept. 26	*New England	151
Oct. 30	*Kansas City	153
Nov. 14	Pittsburgh	108
Dec. 18	Seattle	127
	1978	
Sept. 3	*San Francisco	106
Sept. 10	*Cincinnati	120
Dec. 3	Seattle	113
Dec. 10	*New York Jets	138
Dec. 17	Cincinnati	182
	*At Cleveland Stadium	

vision's annual "Superstars."

Single, he owns a home in Shaker Heights, a Cleveland suburb, and has established his own company, Pruitt Energy Sources, an electrical wire and cable distributing company.



MIKE PRUITT—Fullback

BIRTHDATE—April 3, 1954 BIRTHPLACE—Chicago, III. HOW ACQUIRED—Draft (1st in '76) COLLEGE—Purdue HIGH SCHOOL—Wendell Phillips (Chicago) HEIGHT—6-0 WEIGHT—225 YEARS PRO—6

Performed the two-pronged rarity of being the Browns' leading rusher and busiest pass catcher last year with a combined yardage of 1,505. Handled the ball on 312 of the team's 773 running and passing plays.

"I want to contribute as much as I can and any way the coaches say," exclaims Mike. "Most of all, I want to win. That's the name of the game."

In ringing up his second straight 1,000-yards plus season on the ground, Mike rushed for 129 against Chicago, 116 against Seattle and 103 against Baltimore. Boosted his total of 100-yard rushing games to nine.

Had the Browns' longest run of the campaign with a 56yard touchdown against Chicago for the deciding points in a 27-21 victory.

Led the Browns in total catches throughout the season and broke Mac Speedie's 28-year-old club record by one with 63 receptions for the year. Gathered in at least one pass in each of the 16 regular season games.

"Mike obviously is our most solid starter," says offensive backfield coach Jim Garrett. "He has good fluidness and awareness, blocks well and is catching the ball better than ever."

Finished third in the AFC and eighth in the league with 1,034 rushing yards. Reception total was fifth-highest in the conference and 12th in the NFL.

Rewarded by being named to the Pro Bowl for the second straight time along with second-team All-AFC by UPI, and the Browns' Offensive Player of the Year by the Cleveland Touchdown Club.

Regarding his power running, augmented by surprising speed for a man his size once he shakes free, Mike says, "I'd like to run the ball 18 to 20 times a game, minimum."

Has worked hard to improve his pass catching skills, which were largely untapped until two years ago.

"In high school, we didn't throw more than two passes a game," says Mike. "We ran on third down and sometimes even on fourth down. A pass was used just to throw the other team off.

"In the Big Ten (at Purdue), we didn't pass much, either. I caught maybe 25 my whole college career after only five in high school, all short ones."

Contrast that with 104 receptions his last two seasons with the Browns.

Rushing yardage of 1,294 two years ago was the highest for a Cleveland player since Jim Brown's 1,544 in 1965. Career figure since being named the club's No. 1 draft choice in 1976 now stands at 3,231.

Named Purdue's Most Valuable Player in 1975 after rushing for 899 yards and three touchdowns. Three-year totals were 1,588 yards in 351 carries for a 4.5-yard average and six TDs. Gained All-Big Ten honorable mention.

Selected as "Man of Year" by Browns' fans for his contri-

butions to community and charities.

Owns home in the Cleveland suburb of Westlake. Married Karen Boulware of Gary, Ind., July 10, 1976. Son Aaron Michael born last March 2. He is vice-president of Pruitt and Grace Development Corp., a firm rehabilitating apartment buildings, homes and shopping centers in East Cleveland as well as being involved in new construction.

		RUSI	HING		
Year	Att.	Yds.	Avg.	Long	TD
1976	52	138	2.7	18	0
1977	47	205	4.4	21	1
1978	135	560	4.1	71t	5
1979	264	1,294	4.9	77t	9
1980	249	1,034	4.2	56t	6
TOTALS	747	3,231	4.3	77t	21
		RECE	IVING		
Year	No.	Yds.	Avg.	Long	TD
1976	8	26	3.3	15	0
1977	3	12	4.0	6	0
1978	20	112	5.6	15	0
1979	41	372	9.1	50t	0 2 0
1980	63	471	7.5	28	0
TOTALS	135	993	7.4	501	2
		KICKOFF	RETURNS		
Year	No.	Yds.	Avg.	Long	TD
1976	6	106	17.7	30	0
1977	6	131	21.8	31	0
TOTALS	12	237	19.8	31	0

	1978	
Oct. 29	*Buffalo	173
	1979	
Oct. 21	*Cincinnati	135
Nov. 4	Philadelphia	104
Nov. 11	*Seattle	141
Dec. 2	*Houston	111
Dec. 9	Oakland	149
	1980	
Oct. 12	Seattle	116
Nov. 3	*Chicago	129
Nov. 19	Baltimore	103



CODY RISIEN—Offensive Tackle

BIRTHDATE—March 22, 1957 BIRTHPLACE—Bryan, Texas HOW ACQUIRED—Draft (7th in '79) COLLEGE—Texas A&M HIGH SCHOOL—Cy-Fair (Cypress, Tex.) HEIGHT—6-7 WEIGHT—255 YEARS PRO— 3

The Browns' "find of '79" as a rookie starting guard, did it all over again last year as the regular right tackle and the youngest starter on the offensive line.

"I was sort of shocked when the coaches told me I was moving to tackle," Cody admits. "I had prepared myself for guard again and even though I had played a lot of tackle before, it still required an adjustment. I'm comfortable again over there now, though."

Was drafted in the seventh round as a tackle out of Texas

A&M, but was switched to guard in training camp and made such rapid progress he stepped in for veteran George Buehler in the seventh game. At season's end, was named to UPI All-Rookie team.

"It probably was just as well I broke in at guard," says Cody. "I felt secure there with the center and tackle on either side and it was a good way to start out. As a tackle, you're isolated and usually one-on-one with the defensive end."

Most difficult time for Cody at the outset of his pro career came in the early days of training camp when he had to rush back to Texas to be at the bedside of his terminally ill father. Overcoming the emotional impact was an important personal victory for the young athlete.

Received honorable mention on All-America squads of Sporting News, Associated Press and College and Pro Football Weekly. AP and UPI both selected him on All-Southwest Conference first team. Played in 1979 Hula Bowl and Senior Bowl games.

Name is pronounced "rise-un". Married Kathy Thornton of Houston, June 2, 1979. Resides in Houston and ultimately hopes to be involved in building construction. Took courses in this field at Texas A&M in offseason.



REGGIE RUCKER—Wide Receiver

BIRTHDATE—September 21, 1947 BIRTHPLACE—Washington, D. C. HOW ACQUIRED—Trade (see bio.) COLLEGE—Boston U. HIGH SCHOOL—Anacostia (D. C.) HEIGHT—6-2 WEIGHT—190 YEARS PRO—12

"I'd like to think that I'm getting better each year," says Reggie. "I don't have the same straightaway speed I used to have, but I make up for it by being smarter, knowing how to get open and hanging on to the ball."

Reggie did it all once again in 1980, finishing second on the club in catches with 52, second in yardage with 768 and second in average per catch at 14.8.

Biggest game came in a crucial 17-14 victory over the Jets on the 14th weekend when Reggie caught five passes for 108 yards, including a season-high 45 yarder to launch the Browns' drive to a winning TD late in the game.

Browns' drive to a winning TD late in the game. Also gathered in seven for 81 yards and four for 74 in two meetings with Cincinnati, four for 79 against Tampa Bay, and three for 83 yards against Denver. Included were a 42-yard catch against the Buccaneers and a 40-yarder against Denver.

Eleven-year pro totals now read 420 receptions for 6,533 yards, and 43 TDs. Since coming to the Browns from New England in 1975 in exchange for a fourth-round draft choice, Reggie has caught 283 passes for 4,418 yards and 31 TDs.

Those 283 catches have moved him two ahead of Ray Renfro's total and into second place on Cleveland's all-time list. Gary Collins leads with 331.

Caught at least one pass in 59 consecutive games for New England and Cleveland until the streak ended against Houston on the fifth week of the 1977 season.

Originally signed by Dallas as a free agent in 1968, Reggie's all-time season highs are 60 catches in 1975, 893 yards in 1978, and eight TDs in 1976 and '78.

Accepts injuries and pain as part of the game after overcoming a broken shoulder, fractured wrist and surgery on both knees and a foot during his career.

Started in place of injured Lance Rentzel when the Cowboys played Baltimore in Super Bowl V, but didn't strike it big until reaching New England in 1972 after being released by Dallas and the New York Giants the previous season. Sam Rutigliano was on the Patriots' staff during Reggie's term there and the former Boston University athlete says, "Sam is one of the rare individuals in this league who is a teacher as well as a coach. He has the ability to convey not only what he wants you to do, but why he wants you to do it and how he wants it done.

"There is no doubt in my mind that Sam saved my career. He taught me so many things, on the field and off. I owe him so much. I'm doing my best to show him I appreciate his influence."

Always keeps in top physical condition and is one of Brian Sipe's favorite targets with his gliding gait, sure hands and leaping ability.

Resides in Cleveland suburb of Beachwood with wife Carole and their three children: Derek (10-2-66), Shannon (1-5-70) and Sean (2-18-71). Last spring accepted a position as a public relations representative for the Coca-Cola Bottling Co. of Cleveland.

		RECE	IVING		
Year	No.	Yds.	Avg.	Long	TD
1970	9	200	22.2	52t	1
1971	4	52	13.0	19t	1
1972	44	681	15.5	62	3
1973	53	743	14.0	64	3
1974	27	436	16.1	691	4
1975	60	770	12.8	401	3
1976	49	676	13.8	45	8
1977	36	565	15.7	40	8 2 8
1978	43	893	20.8	69t	
1979	43	749	17.4	54	θ
1980	52	768	14.8	45	4
TOTALS	420	6,533	15.6	69t	43
		RUSI	HING		
Year	Att.	Yds.	Avg.	Long	TD
1971	1	14	14.0	14	0
1972	3	5	1.7	8	0
1976	3 2 2 2	30	15.0	27	0
1977	2	6	3.0	3	0
1978	2	14	7.0	9	0
TOTALS	10	69	6.9	27	0
		KICKOFF	RETURNS		
Year	No.	Yds.	Avg.	Long	TD
1972	8	227	28.4	43	0
1978	1	1	1.0	1	0
TOTALS	9	228	25.3	43	0



CLARENCE SCOTT—Safety

BIRTHDATE—April 9, 1949 BIRTHPLACE—Atlanta, Ga. HOW ACQUIRED—Draft (1st in '71) COLLEGE—Kansas State HIGH SCHOOL—Trinity (Decatur, Ga.) HEIGHT—6-0 WEIGHT—190 YEARS PRO—11

Clarence's 30th career interception was one he and all Browns' fans will remember for a long time. It came deep in Cleveland territory with little more than a minute left and Houston threatening a 17-14 lead in a vital game for both teams on the 13th weekend last season at the Astrodome.

The 10-year veteran has carved a new niche for himself at strong safety the last two seasons after holding down the left cornerback post from the time of his arrival as a firstround draft choice out of Kansas State in 1971.

Also had an interception against Pittsburgh, and finished season with 64 tackles. Total return yardage on thefts stands

at 332.

Was given first taste of strong safety work in 1978, but injuries to cornerbacks Ron Bolton and Oliver Davis that season resulted in Clarence returning to his old position.

Despite his quiet, polite nature off the field, Clarence long ago gained the reputation of being a hitter. Two-year totals at safety are 99 solo tackles and 37 assists. Has filled the role of defensive captain at times in his career.

Played in the 1971 College All-Star Game, then immediately took over for longtime standout Erich Barnes at left corner. Was a member of the AFC team in the 1974 Pro Bowl.

Lives in Decatur near Atlanta where he was born. Attends John Marshall Law School in Atlanta in offseason. Married Regina Barnett, June 13, 1975. Two daughters: Kawana Chanelle (9-27-78) and Chimere Monet (10-22-80).

		INTERCI	EPTIONS		
Year	No.	Yds.	Avg.	Long	TD
1971	4	47	11.8	21	0
1973	5	71	14.2	45t	1
1974	4	42	10.5	25	0
1975	2	4	2.0	4	0
1976	4	11	2.8	5	0
1977	3	72	24.0	491	1
1978	3	15	5.0	7	0
1979	3	56	18.7	29	0
1980	2	14	7.0	9	0
TOTALS	30	332	11.1	49t	2
	OPPO	NENTS' FUN	BLES RECO	OVERED	
	Year			No.	
	1975			1	
	1976			2	
	1978			1	
	1979			1	
	TOTALS			5	
		TOUCH	DOWN		



HENRY SHEPPARD—Guard

BIRTHDATE—November 12, 1952 BIRTHPLACE—Cuero, Texas HOW ACQUIRED—Draft (5th in '76) COLLEGE—Southern Methodist HIGH SCHOOL—Cuero HEIGHT—6-6 WEIGHT—263 YEARS PRO— 6

Has been an integral part of the Browns' highly-efficient and effective offensive line from the time he reported as a fifth-round draftee out of Southern Methodist five years ago. Had neck surgery in June but is expected to be ready for season opener.

Returned to his familiar left guard slot last season after expertly filling a need at right tackle the previous campaign during a transition period. Last year, young Cody Risien was ready to move in as a tackle, freeing Henry to go back to guard.

Has tremendous tenacity, as shown anew by his determination to continue playing against Pittsburgh despite a severe ankle sprain in the first half. "Any time you can beat the Steelers, it's a big win and that was only the second time for me," said Henry.

Quickness afoot and excellent pass protection qualities, along with his impressive 6-6, 263 pound stature, were what called the scouts' attention to him in college.

Took karate lessons a year ago because "pass protection, in some sense, is hand-to-hand combat," says Henry. "It's a good cardiovascular workout and improves overall coordination, especially eye-hand coordination, which is essential for pass blocking. I very seldom get knocked off my feet now." Says offensive line coach Rod Humenuik, "It must have

helped. Henry was better last year than ever before. His sense of balance is greatly improved."

Earned All-America honorable mention in 1975 and twice was voted All-Southwest Conference after capturing All-State honors at Cuero (Texas) High School. Was named on scholastic coaches' All-America team.

Cuero, with a population less than 7,000, has sent three players to the NFL in recent years — Sheppard, Alois Blackwell of Kansas City and Arthur Whittington of Oakland. Resides in Cuero with his wife, Rachel, whom he married July 14, 1973. Operates his ranch in offseason.



JERRY SHERK—Defensive Tackle

BIRTHDATE—July 7, 1948 BIRTHPLACE—Grants Pass, Ore. HOW ACQUIRED—Draft (2nd in '70) COLLEGE—Oklahoma State HIGH SCHOOL—Grants Pass HEIGHT—6-4½ WEIGHT—250 YEARS PRO— 12

Jerry Sherk's decision just before the Browns' May minicamp to attempt one more comeback from his left knee problem came as a surprise to the club's hierarchy.

During most of the offseason, Sherk had indicated his plans to pursue a career as a professional photographer and to announce his retirement from football.

Sherk explains the situation, "It really is strange. A week before mini-camp I had planned to announce that I was retiring as an active player. Suddenly the inflammation and swelling left my knee and I decided to give it one more chance."

Sam Rutigliano cautiously says, "I think we are witnessing a miracle and I'm keeping my fingers crossed. It is too early to be sure, but what a lift it would give our team to have Jerry able to play."

Recognized as the finest defensive tackle in Browns' history, Sherk played the first two quarters of the team's opening game at New England last year before having to leave the game because of his knee. That concluded his activity

	OPPOR	NENTS' FUM	BLES RECO	VERED	
	Year			No.	
	1970			1	
	1971			2	
	1972			1	
	1974			2	
	1975			1	
	1976			1	
	1977			2	
	1979			1	
	TOTALS			11	
		INTERC	EPTIONS		
Year	No.	Yds.	Avg.	Long	TD
1971	2	3	1.5	3	0
1976	1	0	0.0	0	0
OTALS	3	3	1.0	3	0
		SAF	ETY		
	Year			No.	
	1977			4	

for the 1980 season.

A staph infection after Cleveland's 10th game of 1979 almost cost Sherk his leg and even his life. He spent six weeks in a hospital and then followed many more months of rest and recuperation before starting the long rehabilitation program to rebuild his knee and regain the 35 pounds he lost.

Sherk licked knee surgery in 1978 when he rebounded to a fine year after missing all of pre-season. He was close to his best form through the first 10 weeks of 1979 when he had 12 quarterback sacks.

Named the Browns' Defensive Player of the Year by the Cleveland Touchdown Club in 1972 and 1974. Awarded the Third Down Trophy by Newspaper Enterprise Assn. in 1974 as the Browns' Most Valuable Player. Played in Pro Bowl for fourth time in 1976.

Captured Big Eight heavyweight wrestling title in college and credits experience on the mat in high school, junior college and at OSU for his early effectiveness as a pro gridder.

Has become seriously involved in photography, which he plans to make his future business. Maintains homes in Cardiff, Cal. and Medina, just south of Cleveland. Single.



BRIAN SIPE—Quarterback

BIRTHDATE—August 8, 1949 BIRTHPLACE—San Diego, Cal. HOW ACQUIRED—Draft (13th in '72) COLLEGE—San Diego State HIGH SCHOOL—Grossmont (La Mesa, Cal.) HEIGHT—6-1 WEIGHT—195 YEARS PRO—8

A cascade of richly-deserved honors culminated Brian's remarkable 1980 campaign in which he led all NFL quarterbacks with a rating of 91.9.

As the engineer of the Browns' famed "Kardiac Kids," Brian sparked a succession of come-from-behind efforts that helped carry Cleveland to its first division title since 1971.

Biggest games were 391 aerial yards against Green Bay, second in club annals only to Graham's 401 against Pittsburgh in 1952. Completed 28 passes and four TDs in a 27-26 defeat of Pittsburgh, and had another four-TD day against Cincinnati.

Passed over 300 yards six times (391 vs. Green Bay, 349 vs. Pittsburgh here, 340 vs. New York Jets, 318 vs. Tampa Bay and 310 here and 308 away vs. Cincinnati.

Lifted his career TDs to 107, second only to Ryan's 134, and finished with a season completion percentage of 60.8, second-highest in team annals.

"Without question, Brian has all the qualities," says Sam Rutigliano. "He exceeds our expectations every week.

"If you put Brian next to a guy like Terry Bradshaw or Bert Jones in pre-game warmups, he suffers in comparison. But he's extremely bright and he has great mental toughness. It's the same kind of toughness the Johnny Unitases and Bart Starrs and Otto Grahams had.

"Brian proves his leadership every week. He might be the best ever at standing in there and concentrating in the face of a rush. The only guy I ever saw who came close was Joe Namath. Brian just doesn't feel the pressure."

Wrapped up his seventh full season, but only fifth as a starter, by being the most productive AFC quarterback in the Pro Bowl. Threw a nine-yard scoring pass to New England's Stanley Morgan in a 21-7 loss.

Success was a long time coming for the 13th-round draft choice out of San Diego State in 1972, however. Two years were spent on the taxi squad, then two more understudying Mike Phipps. It wasn't until Phipps suffered a serious shoulder injury in the 1976 opener that Brian finally was given his first major opportunity.

Has steadily progressed ever since with the only serious interruption coming when a shoulder blade was fractured against Pittsburgh well into the 1977 season. Missed the last five games.

"I don't have the strongest arm in the world, but you really don't need a tremendous arm," says Brian. "You need to be able to get the ball to your receivers. You need to be able to probe a defense."

A master at probing, Brian made use of every receiver at his command in completing 63 aerials to Mike Pruitt, 52 to Reggie Rucker, 51 apiece to Dave Logan and Ozzie Newsome, 50 to Greg Pruitt, and lesser numbers to Calvin Hill, Charles White, Ricky Feacher and four others.

Threw first pro pass in 1974, and two years later set two club records with an 82.1 percent passing efficiency against San Diego and 26 completions against Cincinnati. Twice completed a club record 12 passes in a row in 1976 (vs. San Diego and Miami), but topped that last year with 13 straight against Tampa Bay.

Can scramble for yardage, too, on occasion and last year ran 20 times for 55 yards, including a TD against Minnesota.

Was named the Browns' Offensive Player of the Year for the second time by the Cleveland Touchdown Club in 1979 in addition to third in UPI voting on AFC Player of the Year, and second-team All-Pro by AP, but all that paled in comparison to last year's rewards. (continued on page 67)

				PASSING	3			
Year	Att.	Comp.	Pct.	Yds.	Long	TD	Av. Gn.	Int.
1974	108	59	54.6	603	37	1	5.6	7
1975	88	45	51.1	427	22	1	4.9	3
1976	312	178	57.1	2,113	52	17	6.8	14
1977	195	112	57.4	1,233	52t	9	6.3	14
1978	399	222	55.6	2,906	69t	21	7.3	15
1979	535	286	53.5	3,793	74	28	7.1	26
1980	554	337	60.8	4,132	65	30	7.5	14
OTALS	2,191	1,239	56.5	15,207	74	107	6.9	93
				RUSHIN	G			
Year		Att.	Yds	s.	Avg.	Lon	9	TD
1974		16	44	4	2.8	17		4
1975		9	60	0	6.7	21		0
1976		18	71	1	3.9	17		0
1977		10	14	4	1.4	9		0
1978		28	87	7	3.1	35		3
1979		45	178		4.0	34		2
1980		20	5	5	2.8	24		1
TOTAL	.s	146	509	9	3.5	35		10
		PO	INT AF	TER TO	JCHDOW	VN		
		Year				No		
		1976				1*		
				*Run.				

BRIAN SIPE 300-YARD GAMES (11)

	1978	
Nov. 19	Baltimore	309
	1979	
Sept. 2	*New York Jets	302
Oct. 7	Pittsburgh	351
Nov. 18	*Miami	358
Nov. 25	Pittsburgh	333
	1980	
Sept. 28	Tampa Bay	318
Oct. 19	*Green Bay	391
Oct. 26	*Pittsburgh	349
Nov. 23	*Cincinnati	310
Dec. 7	*New York Jets	340
Dec. 21	Cincinnati	308
	*At Cleveland Stadium.	

- 61 -

			CLE	VEL	AN	D BF	ROWNS' 19	CLEVELAND BROWNS' 1981 ROSTER		
					NFL		VETERANS			GAMES
NO.	. NAME	POS.	HT.	WT	EXP.	DATE	BIRTHPLACE	COLLEGE	RESIDENCE	08. NI
80	Adams, Willis	WR	6-2	194	S	8-22-56	Weimer, Tex.	Houston	Houston, Tex.	16
17	Alzado, Lyle	DE	6-3	250	11	4-03-49	Brooklyn, N.Y.	Yankton	Brentwood, Calif.	16
52	Ambrose, Dick	LB	0-9	228	2	1-17-53	New Rochelle, N Y	Virginia	North Ridgeville, Ohio	16
24	Beamon, Autry	s	6-1	190	2	11-12-53	Terrell, Tex.	East Texas State	Seattle, Wash.	13
28	Bolton, Ron	CB	6-2	170	10	4-16-50	Petersburg, Va.	Norfolk State	Cleveland, Ohio	16
91	Bradley, Henry	DT	6-2	260	3	9-04-53	St. Joseph, La.	Alcorn	San Diego, Calif.	16
49	Burrell, Clinton	s	6-1 1/2	192	3	9-04-56	Franklin, La.	Louisiana State	Berea, Ohio	15
12	Cockroft, Don	X	6-1	195	14	2-06-45	Cheyenne, Wyo.	Adams State	Lake George, Colo.	16
53	Cowher, Bill	LB	6-3	225	2	5-08-57	Pittsburgh, Pa.	North Carolina State	Berea, Ohio	16
93	Crews , Ron	DT	6-3	256	2	10-09-56	Springfield, III.	Nevada-Las Vegas	Columbia, Mo.	16
27	Darden, Thom	s	6-2	193	6	8-28-50	Sandusky, Ohio	Michigan	Beachwood, Ohio	16
21	Davis, Oliver	s	6-11/2	205	2	8-29-54	Columbus, Ohio	Tennessee State	Bedford Heights, Ohio	15
64	DeLamielleure, Jo	6 G	6-3	245	6	3-16-51	Detroit, Mich.	Michigan State	Birmingham, Mich.	16
54	DeLeone, Tom		6-2	248	10	8-13-50	Kent, Ohio	Ohio State	Medina, Ohio	16
73	Dieken, Doug	T	6-5	252	11	2-12-49	Streator, III.	Illinois	Bay Village, Ohio	16
83	Feacher, Ricky	WR	5-10	174	9	2-11-54	Crystal River , Fla.	Mississippi Valley	Warrensville Heights, Ohio	16
20	Flint, Judson	CB	0-9	201	2	1-26-57	Farrell, Pa.	Memphis State	Farrell, Pa.	13
94	Franks, Elvis	DE	6-4	238	2	7-09-59	Doucette, Tex.	Morgan State	Beachwood, Ohio	16
86	Fulton, Dan	WR	6-11/2	186	2	9-02-56	Memphis, Tenn.	Nebraska-Omaha	Omaha, Neb.	0
50	Goode, Don	LB	6-2	231	80	6-21-51	Houston, Tex.	Kansas	Houston, Tex.	15
59	Hall, Charlie	LB	6-31/2	235	11	12-02-48	Yoakum, Tex.	Houston	Yoakum, Tex.	16
26	Hall, Dino	RB-KR	2-2	165	3	12-06-55	Atlantic City, N.J.	Glassboro State	Pleasantville, N. J.	16
6	Harris, Marshall	Ш	9-9	261	2	12-06-55	San Antonio, Tex.	Texas Christian	Parma, Ohio	16

35	Hill, Calvin	RB	6-4	227	12	1-02-47	Baltimore, Md.	Yale	Reston, Va.	15
10	Jacobs, Dave	K	5-7	155	2	7-15-57	Scranton, Pa.	Syracuse	Fayetteville, N.Y.	0
68	Jackson, Robert E.	9	6-5	260	2	4-01-53	Charlotte, N.C.	Duke	Bay Village, Ohio	14
26	Jackson, Robert L.	LB	6-1	230	4	8-07-54	Houston, Tex.	Texas A&M	Warrensville Heights, Ohio	0 14
48	Johnson, Lawrence	CB	5-11 1/2	204	3	9-11-57	Gary, Ind.	Wisconsin	Gary, Ind.	2
85	Logan, Dave	WR	6-4	216	9	2-02-54	Fargo, N.D.	Colorado	Lakewood, Colo.	16
57	Matthews, Clay	LB	6-2	230	4	3-15-56	Palo Alto, Calif.	Southern California	Los Angeles, Calif.	14
16	McDonald, Paul	08	6-2	185	2	2-23-58	Montebello, Calif.	Southern California	Covina, Calif.	15
30	Miller, Cleo	EB	5-11	214	8	9-05-52	Pine Bluff, Ark.	Arkansas-AM&N	Pine Bluff, Ark.	16
11	Miller, Matt	F	9-9	270	2	7-30-56	Durango, Colo.	Colorado	Durango, Colo.	0
42	Miller, Terry	RB	5-10	196	4	1-07-56	Columbus, Ga.	Oklahoma State	Yukon, Okla.	16
55	Mohring, John	LB	6-3	230	2	11-14-56	Glen Cove, N.Y.	C. W. Post	Locust Valley, N.Y.	14
82	Newsome, Ozzie	TE	6-2	232	4	3-15-56	Muscle Shoals, Ala.	Alabama	Tuscaloosa, Ala.	16
84	Oden, McDonald	TE	6-4 1/2	228	2	3-28-58	Franklin, Tenn.	Tennessee State	Spring Hill, Tenn.	16
58	Odom, Clifton	LB	6-2	220	2	8-15-58	Beaumont, Tex.	Texas-Arlington	Beaumont, Tex.	60
69	Patten, Joel	T	9-9	240	2	2-07-58	Augsberg, Germany	Duke	Fairfax, Va.	9
34	Pruitt, Greg	RB	5-10	190	6	8-18-51	Houston, Tex.	Oklahoma	Shaker Heights, Ohio	16
43	Pruitt, Mike	FB	0-9	225	9	4-03-54	Chicago, III.	Purdue	Westlake, Ohio	16
63	Risien, Cody	-	6-7	255	3	3-22-57	Bryan, Tex.	Texas A&M	Houston, Tex.	16
33	Rucker, Reggie	WR	6-2	190	12	9-21-47	Washington, D.C.	Boston U.	Beachwood, Ohio	16
22	Scott, Clarence	s	0-9	190	11	4-09-49	Atlanta, Ga.	Kansas State	Decatur, Ga.	16
65	Sheppard, Henry	9	9-9	263	9	11-12-52	Cuero, Tex.	Southern Methodist	Cuero, Tex.	16
72	Sherk, Jerry	DI	6-41/2	250	12	7-07-48	Grants Pass, Ore.	Oklahoma State	Medina, Ohio	1
17	Sipe, Brian	QB	6-1	195	80	8-08-49	San Diego, Calif.	San Diego State	Encinitas, Calif.	16
61	Sullivan, Gerry	C-1	6-4	250	80	1-15-52	Oak Park, III.	Illinois	Missoula, Mont.	16
87	Weathers, Curtis	LB	6-5	220	3	9-16-56	Memphis, Tenn.	Mississippi	Berea, Ohio	10
25	White, Charles	RB	5-10	183	2	1-22-58	Los Angeles, Calif.	Southern California	Laguna Niguel, Calif.	14
89	Wright, Keith	WR-KR	5-91/2	175	4	1-30-56	Mercedes, Tex.	Memphis State	Tyler, Tex.	12

						ROOKIES			
			1		BIRTH-				MOH
NO.	NAME	POS.	HT.	WT.	DATE	BIRTHPLACE	COLLEGE	RESIDENCE	ACQ.
40	Bennett, Tom	RB	5-11	194	7-23-58	Endicott, N.Y.	C. W. Post	Endicott, N.Y.	FA
75	Bloch, Raymond	T	6-7	255	2-06-59	Lackawanna, N Y.	Ohio University	Trenton, Mich.	FA
56	Bond, Hubie	TE	6-3	238	4-27-59	Neptune, N.J.	Montclair State	Asbury Park, N J	FA
88	Booze, David	WB	6-2	190	1-09-58	St. Petersburg, Fla.	Eastern Kentucky	St. Petersburg, Fla.	FA
60	Bushak, Andy	LB	6-4	230	6-24-54	Cleveland , Ohio	Navy	Parma, Ohio	FA
67	Byrom, Bruce	0	6-3 1/2	240	6-21-59	McKees Rocks, Pa.	Maryland	McKees Rocks, Pa.	FA
38	Cain, Stan	FB	6-3	258	7-13-55	Dothan, Ala.	Alabama	Columbia, S.C.	FA
00	Chatham, Hugh	TE	6-2	216	11-06-57	Elkin, N.C.	North Carolina	Ronda, N. C.	FA
15	Cox. Steve	P-K	6-4	195	5-11-58	Shreveport, La.	Arkansas	Charleston, Ark.	D5
29	Dixon, Hanford	CB	5-11	182	12-15-58	Mobile, Ala.	Southern Mississippi	Theodore, Ala.	D1
37	Foster, Henry	RB	0-9	200	8-03-58	Birmingham, Ala.	Tennessee State	Birmingham, Ata.	FA
41	Friday, Larry	s	6-4	205	1-23-58	Jackson, Miss.	Mississippi State	Jackson, Miss.	D11
4	Gray, Hector	CB	6-1	190	1-02-57	Miami, Fla.	Florida State	Miami, Fla.	WAI
2	Haynes, Lee	WR	6-3	190	2-21-58	Dallas, Texas	Tennessee State	Dallas, Texas	FA
9	Hicks, Tyrone	WR-KR	5-11	175	2-17-57	Warren, Ohio	Ohio State	Warren, Ohio	FA
96	Jackson, Marcus	DT	6-21/2	261	6-08-57	Lima, Ohio	Purdue	Lima, Ohio	D12('80)
39	Johnson, Billy	FB	0-9	260	3-29-57	Newcaton, Va.	North Carolina	Newcaton, Va.	FA
19	Johnson, Eddie	LB	6-1	210	2-03-59	Albany, Ga.	Louisville	Albany, Ga.	07
11	Knight, Tom	CB	5-9	180	2-14-58	Chicago, III.	Hawaii	Mt. Clemens, Mich.	FA
36	Locklin, Ray (1)	FB	6-2	235	9-12-57	Rockdale, Texas	New Mexico State	Rockdale, Texas	FA
20	McGill, Kevin	T	6-7	262	3-17-58	Portland, Ore.	Oregon	Portland, Ore.	D12
62	McKnight, Dennis	0	6-2	260	9-12-59	Dallas, Texas	Drake	Des Moines, Iowa	FA
47	Mills. Sam	LB	5-10	225	6-03-59	Neptune, N.J.	Montclair State	Long Branch, N.J.	FA
16	Moorer Kevin	TF	6-21/2	213	2-02-56	New Haven, Conn.	New Haven	New Haven Conn.	FA

- 64

N.J. N.J. N.J. N.J. N.J. N.J. N.J. N.J.	U	5-10 170 2-20-57 Atlanta, Ga. 6-5 245 9-29-58 Atlus, Okla. 6-1 230 9-08-58 Trenton, N.J. 5-10 190 1-16-59 Miami, Fla. 6-3 243 2-17-58 Middlesboro, Ky. 6-3 243 2-17-58 Middlesboro, Ky. 6-3 243 2-17-58 Middlesboro, Ky. 6-4 V2 256 8-19-56 Cleveland, Ohio 6-2 225 6-18-57 Connellsville, Pa. 6-6 244 10-23-57 Ft. Collins, Colo. 6-7 216 5-15-55 Warner Robins, Ga. 6-8 216 1-25-56 Milwaukee, Wis. 6-3 216 5-15-55 Larnoca, Cyprus 6-3 216 8-12-56 Larnoca, Cyprus 1a previous year but was not on the active squad. NHITE 5 80LTON 39 JOHNSON, B. 53 COWNER 80LTON 39 JOHNSON, B. 53 CONNER 50
170 2-20-57 Atlanta 245 9-29-58 Trentoi 230 9-08-58 Trentoi 190 1-16-59 Miami, 205 8-23-57 Provid 205 8-23-57 Provid 205 8-19-56 Clevela 205 8-19-55 Connell 225 6-18-57 Connell 245 5-15-55 Midde 245 5-15-55 Montre 245 5-16-57 Milwau 245 5-16-57 Milwau 245 5-15-55 Larnoc. 216 5-16-57 Milwau 216 8-25-55 Larnoc. 165 8-25-55 Larnoc. 165 8-25-55 Larnoc. 165 8-25-55 Larnoc. 165 8-25-55 Larnoc. 37 CorkLIN 49 37 CorkN. B. 51 38 Lonn. Banver 50	IR 5-10 170 2-20-57 Atlanta IE 6-5 245 9-29-58 Atlanta IE 6-5 245 9-29-58 Atlanta IE 6-1 230 9-08-58 Trentoi IE 5-10 190 1-16-59 Miami, IE 6-3 243 8-23-57 Provid IE 6-3 243 2-17-58 Middle IF 6-1 185 3-05-59 Hogans IE 6-4 245 8-19-56 Convela IF 6-0 244 10-23-57 Ft. Coll IF 6-0 244 10-25-56 Warner IF 6-0 244 10-25-56 Larnoc IF 6-3 216 5-16-57 Montre IF 6-3 216 5-16-57 Larnoc IF 6-3 200 9-12-56 Larnoc IF 5-6 165 <td< td=""><td>Ilps. Anthony WR 5-10 170 2-20-57 Atlant er. Dean DE 6-5 245 9-29-58 Attus. alski. John TE 6-1 230 9-08-58 Attus. alski. John TE 6-1 230 9-08-58 Attus. isey. Gifford S 5-10 190 1-16-59 Miami isey. Gifford S 5-10 195 8-23-57 Middl inson. Mee DE 6-3 243 2-17-58 Middl inson. Mike DE 6-4 245 5-16-57 Conne age. Lawrence (1) LB 6-6 245 5-16-57 Montre age. Lawrence (1) LB 6-6 245 5-16-57 Montre age. Lawrence (1) LB 6-6 245 5-16-57 Montre edon. Rew (1) G 6-6 245 5-16-57 Ean forona. Reve (1) MR 6-3 200 9-12</td></td<>	Ilps. Anthony WR 5-10 170 2-20-57 Atlant er. Dean DE 6-5 245 9-29-58 Attus. alski. John TE 6-1 230 9-08-58 Attus. alski. John TE 6-1 230 9-08-58 Attus. isey. Gifford S 5-10 190 1-16-59 Miami isey. Gifford S 5-10 195 8-23-57 Middl inson. Mee DE 6-3 243 2-17-58 Middl inson. Mike DE 6-4 245 5-16-57 Conne age. Lawrence (1) LB 6-6 245 5-16-57 Montre age. Lawrence (1) LB 6-6 245 5-16-57 Montre age. Lawrence (1) LB 6-6 245 5-16-57 Montre edon. Rew (1) G 6-6 245 5-16-57 Ean forona. Reve (1) MR 6-3 200 9-12
245 245 245 245 245 200 200 200 243 243 243 243 243 245 245 245 245 245 245 245 245 245 245	Image: New Year of the sector of th	Phillips. Anthony WR 5-10 170 3 Prater, Dean DE 6-5 245 5 Prater, Dean DE 6-5 245 5 Prater, Dean DE 6-5 245 5 Remsey, Gifford S 5-10 130 130 Restic. Joe (1) QB-P 6-3 243 3 Robinson, Ken WR-KR 5-10 185 3 Robinson, Ken DE 6-4 2 2 3 Schleusener, Randy D G 6-6 2 2 5 5 Stacina, Bob K 6-6 2 2 5 5 5 5 6 7
	Image: Weight of the sector Image: Weight of the sector <t< td=""><td>Phillips, Anthony WR 5-10 Prater, Dean DE 6-5 Puhalski, John TE 6-1 Ramsey, Gifford S 5-10 Restic, Joe (1) QB-P 6-3 Robinson, Ken WR-KR 5-10 Robinson, Ken WR-KR 5-10 Robinson, Ken DE 6-4% Schleusener, Randy G 6-6 Schleusener, Randy G 6-6 Schleusener, Randy DT 6-0 Stracina, Bob K 6-6 Stracina, Bob K 6-6 Stracina, Bob K 6-6 Wn Oodward, Doug (1) QB 6-3 Yepremian, Berj (1) K 6-6 Reported to an NFL training camp in a previou 25 MILLEN 27 0ANDURN Stracina, 20 STRACINA 29 Reported to an NFL training camp in 29 01LUN Stracina, 20 27 0ANDURN</td></t<>	Phillips, Anthony WR 5-10 Prater, Dean DE 6-5 Puhalski, John TE 6-1 Ramsey, Gifford S 5-10 Restic, Joe (1) QB-P 6-3 Robinson, Ken WR-KR 5-10 Robinson, Ken WR-KR 5-10 Robinson, Ken DE 6-4% Schleusener, Randy G 6-6 Schleusener, Randy G 6-6 Schleusener, Randy DT 6-0 Stracina, Bob K 6-6 Stracina, Bob K 6-6 Stracina, Bob K 6-6 Wn Oodward, Doug (1) QB 6-3 Yepremian, Berj (1) K 6-6 Reported to an NFL training camp in a previou 25 MILLEN 27 0ANDURN Stracina, 20 STRACINA 29 Reported to an NFL training camp in 29 01LUN Stracina, 20 27 0ANDURN

BROWNS' TRAINING CAMP DEPTH CHART

			OFFENSE			
WR	LT	PT	C	RG	RT	TE
 85 Logan 83 Feacher 7 Haynes 6 Hicks 9 K. Robinson 88 Booze 	73 Dieken 69 Patten • 70 McGill • 74 Sybeldon	65 Sheppard 66 Schleusener	54 DeLeone 79 Sullivan 67 Byrom 62 McKnight 78 Roarke	64 DeLamielleure 68 R. E. Jackson	63 Risien 71 M. Miller •75 Bloch	82 Newsome 84 Oden •95 Bond •97 Moorer •13 Puhalski • 8 Chatham
RB	FB		QB	P	¥	WR
24 G. Pruitt 25 White 42 T. Miller 35 Hill 26 D. Hall 40 Bennett 37 Foster	43 M. Pruitt30 C. Miller38 B. Johnson36 Locklin		17 Sipe 16 Mcdbonald •18 Woodward •23 Restic	-15 Cox -23 Restic	12 Cockroft 10 Lacobs 15 Cacobs 19 Stracina 1 Yepremian	33 Rucker 80 Adams 89 Wright 86 Fulton • 5 Fulton • 81 Taylor
	ш		DEFENSE		RE	
			91 Bradley		77 Alzado •99 Prater	
	94 Franks •92 M. Robinson		96 M. Jackson 98 Simmons			
	LOLB	LILB		RILB	ROLB	
	59 C. Hall 55 Mohring •61 Savage	56 R. L. Jackson 53 Cowher •47 Mills		52 Ambrose 58 Odom •60 Bushak	57 Matthews 50 Goode 87 Weathers •51 E. Johnson	
	LCB	FS		SS	RCB	
* Denotes Rookie	28 Bolton • 4 Gray • 11 Knight	27 Darden 49 Burrell 24 Beamon 41 Friday		22 Scott 21 Davis •31 Ramsey	48 L. Johnson 20 Flint -29 Dixon	

Lives in San Diego suburb of Encinitas with his wife Jeri whom he married June 24, 1973 and daughters Lani Seville (10-21-76) and Morgan (12-17-80).

BR	OWNS' CLUB RECORDS HELD BY BRIAN SIPE
MOST Y	ARDS PASSING
Career Season	15,207 (1974-80) 4,132 (1980)
MOST PA	SSES ATTEMPTED
Career Season	2,191 (1974-80) 554 (1980)
MOST PA	SSES COMPLETED
Career Season Game	1,239 (1974-80) 337 (1980) 30 (vs. New York Jets, 12-7-80)
MOST TO	UCHDOWN PASSES
Season	30 (1980)
MOST PA	SSES HAD INTERCEPTED
Season	26 (1979)
FEWEST	PASSES HAD INTERCEPTED
Game	in 42 attempts, (10-2-76 vs. Cincinnati and 11-18-79 vs. Miami)
HIGHEST Game	PASSING PERCENTAGE 82.1 (10-24-76 vs. San Diego, 28-23)
MOST CO	DNSECUTIVE COMPLETIONS 13 (9-28-80 vs. Tampa Bay)
MOST TO	UCHDOWN PASSES
	5 (10-7-79 vs. Pittsburgh, tied with Frank Ryan and Bill Nelsen)

HONORS ACCORDED BRIAN SIPE IN 1980


NFL MOST VALUABLE PLAYER: Pro Football Writers Association of America, Associated Press.

NFL PLAYER OF YEAR: Sporting News, Pro Football Weekly, United Press International (AFC), Football Digest Magazine.

ALL-PRO: Associated Press, Newspaper Enterprise Association, Football Writers Association of America, Sports Illustrated, New York Daily News, Newark Star-Ledger.

ALL-AFC FIRST TEAM: United Press International, Associated Press. STARTING QB FOR AFC IN PRO BOWL GAME.

Also honored by WASHINGTON TOUCHDOWN CLUB, KANSAS CITY 101 CLUB and SEATTLE SEAHAWKS-TIMES - U. OF WASHINGTON DINNER.



GERRY SULLIVAN—Center-Offensive Tackle

BIRTHDATE—January 15, 1952 BIRTHPLACE—Oak Park, III. HOW ACQUIRED—Draft (7b in '74) COLLEGE—Illinois HIGH SCHOOL—Oak Park HEIGHT—6-4 WEIGHT—250 YEARS PRO—8

Being the Browns' premier handyman has served Gerry well in seven pro seasons.

He can, and has, played all five interior positions on the offensive line at some point in his career, but that's not the limit for this jack-of-all-trades. He also does the long snapping on punts and field goals.

"His degree of accuracy has been better than anyone else in the league over the years," says line coach Rod Humenuik.

Gerry's primary function when the Browns aren't kicking is to stand ready to step in when injuries strike one of the starters, or a breather is ordered by Humenuik in order to keep the fulltime linemen fresh. Center and the two guard positions are where he helps out the most.

Experience, durability and solid blocking techniques have been combined to make the seventh-round draft pick from Illinois a valuable part of the team since 1974. Was able to take advantage of a strike by veteran NFL players his rookie training camp to earn a place for himself on the roster, helped along further by an injury to tackle Bob McKay.

Still doesn't know whether Pittsburgh defensive end L. C. Greenwood was kidding when he named Gerry No. 3 on his list of top opposing tackles. "Maybe I hypnotized him or something," says Gerry in typical quiet humor. "Now I'm one of the all-time greats."

Single, lives in Missoula, Mont.

OFFORLING TO	MBLES RECOVERED
Year	No.
1980	1



CURTIS WEATHERS—Linebacker

BIRTHDATE—September 16, 1956 BIRTHPLACE—Memphis, Tenn. HOW ACQUIRED—Draft (9b in '79) COLLEGE—Mississippi HIGH SCHOOL—Bishop Byrne (Memphis) HEIGHT—6-5 WEIGHT—220 YEARS PRO—3

Making a major switch from tight end to outside linebacker is the task Curtis is facing with considerable anticipation this season.

Says Sam Rutigliano, "All the other coaches have felt Curtis should go this way for the last year. He has 4.5 speed and he's big and played a little linebacker in his early college days at Ole Miss."

The Browns envision the third-year pro, a ninth-round draftee, as similar to Oakland's Ted Hendricks in size, quickness and range. Curtis is 6-5.

The presence of outstanding Ozzie Newsome, joined last year by promising rookie McDonald Oden from Tennessee State, dictated the change in order to make more and better use of Curtis.

A strained knee forced him to miss considerable time last season, including a five-week stay on the injured reserve list. Underwent minor surgery on the knee last winter.

Although he saw service on special teams, Curtis failed to catch a pass in 1980. Is especially adept at using his height and leaping ability to block opponents' placekicks.

Pulled down 71 passes in four years at Mississippi, where he majored in political science. Tied for fifth place on the school's all-time pass catching list and his 1,196 yards were second-best ever. Played in Blue-Gray and Japan Bowl postseason games.

Resides in Berea, Ohio in offseason. Married Nancy Stamps of Batesville, Miss. last June 22.

		RECE	IVING		
Year	No.	Yds.	Avg.	Long	TD
1979	1	14	14.0	14	0
		KICKOFF	RETURNS		
Year	No.	Yds.	Avg.	Long	TD
1979	1	0	-	-	-



CHARLES WHITE—Running Back

BIRTHDATE—January 22, 1958 BIRTHPLACE—Los Angeles, Cal. HOW ACQUIRED—Draft (1st in '80) COLLEGE—Southern California HIGH SCHOOL—San Fernando Valley (Cal.)

HEIGHT-5-10 WEIGHT-183 YEARS PRO-2

With his transitional rookie year behind him, Charles figures to become increasingly valuable to the Browns as his young pro career continues to unfold.

Filled an important role the first half of last season while Greg Pruitt concentrated on strengthening his surgicallyrepaired knee, and finished as the Browns' second-leading rusher with 279 yards. Saw only limited duty once Pruitt was ready for more active duty by the eighth game, however.

"I think Charles will be a very fine player, a fine runner," says Sam Rutigliano. "The reason he didn't play more was that he's young and inexperienced and Greg finally was healthy again."

Says Charles, "I've just got to be patient. Last year definitely was a learning experience. I hope this year will be different."

Tied for the team lead with six touchdowns, five on runs and the other on a 31-yard reception against Kansas City. Enjoyed his finest day at the Chiefs' expense with seven catches for 100 yards, another 59 yards rushing, and two TDs. Scored twice on five-yard runs in a 28-27 victory over Baltimore. Also returned a kickoff 20 vards against Minnesota.

The Browns' first-round draft choice in 1980 was the first Heisman Trophy winner ever selected by the club. A unanimous All-America with career totals of 6,245 yards rushing on 1,147 carries and 49 TDs at Southern California, his groundgaining accomplishments were second on the NCAA books only to Tony Dorsett's.

Surpassed the work of such other talented Trojan backs as Mike Garrett, O. J. Simpson, Rickey Bell and Anthony Davis, all of whom were All-Americans.

Sparked a USC victory over Notre Dame with 261 yards and four TDs in a 1979 42-23 game, and carried 39 times for 247 yards in a Rose Bowl victory over Ohio State in 1980. Was named the game's most valuable player.

An aspiring actor, White has played roles in such movie and TV shows as Kaz, Kojak, Battlestar Gallactica, Chips and White Shadow. He also won the Superstars' competition on ABC-TV in 1980. Spent offseason in California although he has purchased a condominium in the Cleveland suburb of Strongsville. Married Judy Ann McGovern of Mission Viejo, Cal. last April 25.

RUSHING									
Year	Att.	Yds.	Avg.	Long	TD				
1980	86	279	3.2	16	5				
		RECE	IVING						
Year	No.	Yds.	Avg.	Long	TD				
1980	17	153	9.0	31t	1				
		KICKOFF	RETURNS						
Year No. Yds		Yds.	Avg.	Long	TD				
1980	1	20	20.0	20	0				



KEITH WRIGHT—Wide Receiver-Kick Returns

BIRTHDATE—January 30, 1956 BIRTHPLACE—Mercedes, Texas HOW ACQUIRED—Draft (5th in '78) COLLEGE—Memphis State HIGH SCHOOL—Warren Central (Vicksburg, Miss.) HEIGHT—5-9½ WEIGHT—175 YEARS PRO—4

Surgery to repair ligaments on his left knee for the third time last May makes it improbable that Wright will be ready to play in the early part of the 1981 season.

Led the Browns in punt returns last season and was fourth in the AFC in kickoff returns. "Keith has an innate knack on returns," says Sam Rutigliano. "He makes a great surge as he picks up those blocks."

Needs only seven more kickoff returns to surpass the 76 set by Leroy Kelly (1964-73), the club record until Dino Hall soared to 82 last year, and is 10 shy of Kelly's punt return standard of 94. Also is only 14 yards from Kelly's club mark of 1,781 for kickoff returns.

Caught three passes last season and scored a touchdown on each one, starting with an 11-yarder in the opener against New England, continuing with a 12-yarder against Kansas City and climaxing with a 39-yarder against Seattle. They were the first in his three-year pro career.

Was well on his way to a second straight AFC kickoff return title when hurt against the Oilers in 1979. Averaged 26.8 yards, but was one return shy of the total required to qualify for the title. Set a Browns' season record with 37 punt returns as a rookie.

Averaged nearly 20 yards returning punts for Memphis State and broke every school record in that department. Was second in the entire NCAA in 1976.

Finished with a career average of 10.4 yards, including a 97-yarder against North Texas State, one of the longest punt returns in NCAA history.

Married Jane Weisinger of Gilmour, Texas, March 5, 1978. His father is football coach-athletic director of Vicksburg (Miss.) High School. Continued his studies at Memphis State in offseason and has established a permanent residence in Tyler, Texas.

		RE	CEIVING				
Year	No.	Yds.	Yds. Avg.		Long	TD	
1978	8	76	5	9.5	20 13 391	003	
1979	1	13	13	3.0			
1980	3	62	20	0.7			
TOTALS	12	151	12	2.6	39t	3	
		PUNT	RETUR	NS			
Year	No.	FC	Yds.	Avg.	Long	TD	
1978	37	16	288	7.8	42	0	
1979	12	6	50	4.2	13	0	
1980	29	4	129	4.4	25	0	
TOTALS	78	26	467	6.0	42	0	
		KICKOF	F RETU	RNS			
Year	No.	Yds.	A	vg.	Long	TD	
1978	30	789	26	5.3	86	0	
1979	15	402	26	5.8	45	0	
1980	25	576	23	3.0	50	0	
TOTALS	70	1,767	25	5.2	86	0	
	OPPO	NENTS' FU	MBLES	RECOVE	ERED		
Year			No.				
	1978				1		

MIKE PRUITT

RUNNING BACK COACH JIM GARRETT ON MIKE PRUITT: "How good is Mike? Mike was our leading rusher and receiver last season when he played as well as any fullback in the NFL. And we think he'll get better and so does he."

MIKE PRUITT ON MIKE PRUITT: "Along with playing time, confidence has made the difference. Not only my own confidence, but that of Sam, the assistants and my teammates. I want the responsibility our offense allows me."

DRAFTEES, FREE AGENTS

C. W. POST BENNETT, TOM RB Born: 7-23-58, Endicott, N. Y. 5-11, 194 FA COLLEGE: Opposing coaches described him as one of the most dangerous running backs on any level of college football. Averaged better than five yards per carry in four years. Received honorable mention on several All-America squads and All-ECAC. Team MVP as junior and senior. Also team captain.

PERSONAL: Selected on All-America high school team. Ultimately hopes to coach. Loves the outdoors and enjoys riding his own horse. Single, lives in Endicott.

BLOCH, RAYMOND т OHIO U. 6-7, 255 Born: 2-6-59, Lackawanna, N.Y.

COLLEGE: Second team All-MAC choice at Ohio U. Awarded three letters and captained the team as senior. Majored in system controls. Highlight of college career occurred when Bobcats ended Central Michigan's 23 game win streak.

PERSONAL: All-State performer in football and basketball in high school in Trenton, Mich. where he still lives. Is a coin and stamp collector. Single.

BOND. HUBIE TE MONTCLAIR STATE 6-3, 238 Born: 4-27-59, Neptune, N.J. FA

COLLEGE: Primarily a blocker on offense, he was rated best blocking lineman in school's history.

PERSONAL: Single, he resides in Asbury Park, N.J. Enjoys reading the Bible.

BOOZE, DAVID WR EASTERN KENTUCKY Born: 1-9-58, St. Petersburg, Fla. 6-2, 190 FA COLLEGE: Awarded four letters in football. Second team

All-Ohio Valley Conference. Received his degree in correctional institution administration.

PERSONAL: Resides in St. Petersburg. Single.

BUSHAK, ANDY 6-4, 230

6-24-54, Cleveland, Ohio Born: COLLEGE: Getting his chance in pro football after four years of service in U.S. Navy following his graduation from the Naval Academy at Annapolis where he played three seasons under George Welsh. Made All-East first team in his final two years as well as honorable mention on several All-America squads. Projected as an inside linebacker.

PERSONAL: A high school All-America at Valley Forge High School in Parma where he still lives. Can play the piano. Ultimately plans career in investment finance. Single.

MARYLAND BYROM, BRUCE C 6-31/2. 240 Born: 6-21-59, McKees Rocks, Pa. FA COLLEGE: Played in three bowl games at Maryland including last year's Tangerine Bowl. Earned four football letters. Majored in criminology at Maryland.

PERSONAL: An older brother played college football at Villanova. Single, lives in McKees Rocks outside Pittsburgh.

LB

NAVY FA

FA

COLLEGE: Faces monumental job of making grade without having played football since he was in eighth grade. Father of a coaching friend of Browns' backfield coach Jim Garrett recommended him. Was All-America performer in discus, javelin and shotput events in college.

Ran the 40 yard dash in the remarkable time of 4.5 seconds at Browns' May rookie camp. Garrett describes him as the greatest physical specimen he has seen enter pro ranks in 15 years.

PERSONAL: Currently he is assistant track coach at South Carolina. Hobbies are weightlifting and antique cars. Married, resides in Columbia, S.C.

CHATHAM, MIKE TE NORTH CAROLINA 6-2, 215 Born: 11-6-57, Elkin, N.C. FA

COLLEGE: A "walk-on" success story, who not only earned scholarship for his junior and senior seasons, but led Tar Heel receivers in catches his final two seasons. He had school record 8 TD's as junior when he won all-ACC honors and honorable mention All America. Played JV basketball as freshman.

PERSONAL: Outstanding prep athlete at Elkin (N.C.) High, lettering in football, basketball and baseball. Has four brothers — one trains quarter-horses; another is graduate assistant for UNC football. Single.

COX, STEVE

K/P

Born:5-11-58, Shreveport, La.

ARKANSAS

COLLEGE: Led NCAA punters last season with 46.5 yard average. Punted for first time as a junior and was best in SWC with 43.8 yard mark. A conventional placekicker, Cox allowed only 11 returns of 53 kickoffs as a senior and just 17 of 53 his junior year. Career punting average at Arkansas was 45.2 and longest was 86 yards. Played first two seasons at Tulsa, kicking three field goals his freshman year (1976) to lead Hurricane to 9-3 upset victory over Arkansas. All-Missouri Valley twice at Tulsa, Cox sat out the 1978 season. Second team All-America by Football News and College and Pro Football Newsweekly; he was also honorable mention All-America by UPI and Sporting News.

PERSONAL: Six-time local punt, pass and kick winner (ages 8-13) and twice national finalist. Earned 10 letters at Charleston (Ark.) High as football, basketball and track stand-out. Major is business. Single, he lives in Charleston.

DIXON, HANFORD CB SOUTHERN MISSISSIPPI 5-11, 182 Born: 12-25-58, Mobile, Ala. D1

COLLEGE: This four-year starter at Southern Mississippi was listed by most scouting services as the only pure CB in the 1981 draft. Dixon combines impressive speed (4.45 in 40) with aggressive play, quickness and intelligence. His collegiate totals include 188 tackles (127 unassisted and 61 assists) and nine interceptions. After helping USM to fifth best secondary in NCAA Division 1A, Dixon was named to the Sporting News All-American and All-South Independent teams. Had excellent showings in Senior Bowl and Blue-Gray games.

PERSONAL: Earned all conference and "most valuable defensive back" twice at Theodore (Ala.) High, where he also was a kick return specialist. Majoring in athletic administration and coaching. Enjoys fishing and backgammon. Single, lives in Theodore, Ala.

FOSTER, HENRY 6-0, 200 Born: 8-3-58, Birmingham, Ala. FA

COLLEGE: Comes from a school that has sent many outstanding performers to the NFL. Was a hard running back who played three years. Business administration major.

PERSONAL: All-County player in football, basketball and baseball in Birmingham where he still lives. Single.

FRIDAY, LARRY S MISSISSIPPI STATE 6-4 205 Born: 1-23-58, Jackson, Miss. D-11

COLLEGE: Played both corner and safety while leading MSU with five interceptions in 1980. Had 60 tackles (41 unassisted and 19 assists) as senior, 28 tackles as junior and 48 in his sophomore season. Transferred from Alcorn State after freshman year. A team captain, he helped MSU to 1980 Sun Bowl.

PERSONAL: Has two brothers, both play football, and four sisters. Enjoys dancing and reading. Major is physical education. Single, he lives in Jackson, Miss.

GRAY, HECTOR CB FLORIDA STATE 6-1, 193 Born: 1-2-57, Miami, Fla. WAI

PRO: Spent 1980 as member of Detroit Lions on injured reserve. Browns claimed him after Lions put him on procedural waiver list.

COLLEGE: Won two letters and captained FSU to 1980 Orange Bowl appearance. Started two seasons with Browns' 1981 sixth-rounder Ron Simmons. Runs 4.65 40.

PERSONAL: Attended Miami Springs High where he won all state and all city honors in football and earned letters in basketball and track. Interested in establishing sports' facility for young children. Single.

HAYNES, LEE 6-3, 190 Born: 2-21-58, Dallas, Texas FA

COLLEGE: Played three seasons at Tennessee State. Has good speed plus size to give smaller defensive backs tits. Business administration major.

PERSONAL: Four sport star in high school-football, track, swimming and tennis. Hobbies are tennis and racquetball. Single, lives in Dallas.

HICKS, TYRONE 5-11, 175 Born: 2-17-57, Warren, Ohio FA

PRO: Signed by Calgary of Canadian League in 1980, waived and then played one game with Saskatchewan. COLLEGE: Used as a kickoff specialist by Woody Hayes

COLLEGE: Used as a kickoff specialist by Woody Hayes in 1978 and then switched to flanker by new coach Earle Bruce in 1979. Also member of track team as sprinter at Ohio State.

PERSONAL: Star athlete at Warren Harding High School which produced Paul Warfield for Ohio State and Browns. Former state scholastic sprint champ, having run the 100-yard dash in 9.5 and the 220 in 21.1. Single, resides in Warren.

JACKSON, MARCUS

DT

PURDUE

6-2¹/₂, 261 Born: 6-8-57, Lima, Ohio D12 ('80) **PRO:** A 12th-round draft choice in 1980, he showed much promise in pre-season activity last year until he fractured a wrist in the pre-season game against the Chicago Bears. He was on the injured reserve list for the remainder of 1980.

COLLEGE: Teammates call him "Hungry Jack" at Purdue because of his great desire to play football. He was a nose

guard for the Boilermakers and earned four letters in football. He played in the Peach Bowl in 1978 and the Bluebonnet Bowl in 1979. Was named All-Big Ten in 1978.

PERSONAL: Single, he lives in Lima, Ohio. Particularly enjoys music and playing chess.

JOHNSON, BILLY FB NORTH CAROLINA Born: 3-29-57, Newcaton, Va. FA 6-0. 260

COLLEGE: Played four years at North Carolina and has good speed for his size.

PERSONAL: Comes from large family of eight children. Was his high school team's MVP and also starred in basketball and track. Single, lives in Newcaton, Va.

JOHNSON, EDDIE LB LOUISVILLE 6-1 210 Born: 2-3-59, Albany, Ga. **D7**

COLLEGE: Was a four-year starter at Louisville with senior statistics of 144 tackles (117 solo and 27 assists) and junior stats of 145 (96 and 49). Had six QB sacks in 1980. A team captain noted for his dedication, Johnson won MVP honors and was named to All-South Independent and All-Metro Conference teams. Played both inside and outside linebacking spots. MVP in Blue-Gray game after making 22 tackles.

PERSONAL: Has shaved his head since freshman year at Louisville. Named All-City and All-State at Daughtery High (Albany, Ga.), where he was also a basketball and track standout (long jump of 23'4" and triple jump of 45'63/4"). From family of five brothers and two sisters. Major is psychology. Single and lives in Albany. Ga.

FB LOCKLIN, RAY NEW MEXICO STATE 9-12-57, Rockdale, Texas 235 Born: FA

6-2, PRO: Had tryout as free agent with Dallas Cowboys last year.

COLLEGE: Played fullback and tight end at New Mexico State where he lettered four times. Wound up as fifth best rusher in school history and also selected for All-Missouri Valley Conference team. Graduated as economics and managements major. PERSONAL: Football, basketball, baseball and track star

in high school. Single, lives in Rockdale.

McGILL, KEVIN

6-7 262

т Portland, Ore. Born: 3-17-58,

COLLEGE: Gained 60 pounds since freshman campaign in a collegiate career that saw marked improvement each season. "Kevin's best years are ahead of him. Physically, he's matured late," Oregon head coach Rich Brooks said. Received most improved player award following spring practice in 1979.

PERSONAL: Turned down full track scholarship to Idaho after standing out as shot putter and discus thrower at Jackson High (Portland, Ore.). Also All-Metro in football as senior. Played most of senior season with knee ligament damage that required post-season surgery. Major is recreation and park management. Single, lives in Portland, Ore.

McKNIGHT, DENNIS

6-2, Born: 9-12-59, Dallas, Texas 260 COLLEGE: All-Missouri Conference first team choice and honorable mention All-American. Received four letters in football and was team captain. Played in 1981 Senior Bowl.

PERSONAL: Football, track and wrestling star at Wag-

OREGON D12

C

DRAKE FA

ner High School in Staten Island, N.Y. Married, now makes his home in Des Moines, Iowa.

MILLS, SAM LB MONTCLAIR STATE 5-10, 225 Born: 6-3-59, Neptune, N J FA COLLEGE: Set conference record for most tackles in a career and single game. Awarded four letters and honored as team captain. Very aggressive player. Majored in industrial

PERSONAL: Football and wrestling star in high school at

Long Branch, N.J. Was state runnerup in wrestling. Single, lives in Long Branch.

MOORER, KEVIN

6-2¹/₂, 213 Born: 12-2-56, New Haven, Conn. FA COLLEGE: Played tight end on offense, linebacker on defense in college where he earned four letters. Being tried as tight end by Browns. Also awarded four letters in track as sprinter.

TE

NEW HAVEN

OKLAHOMA STATE

D10

PERSONAL: Single, still resides in New Haven. Aspires to career as sports writers.

PHILLIPS, ANTHONY WR MORRIS BROWN 5-10, 178 Born: 2-20-57, Atlanta, Ga. WF

PRO: Had brief tryout with Minnesota Vikings in 1980. COLLEGE: Won three letters at Morris Brown, but also play-

ed baseball, basketball and track, setting 100 meter record.

PERSONAL: Four sport standout at Atlanta's Fulton High. Majoring in Business Management. Single.

DE

PRATER, DEAN

6-5 245

Born: 9-28-58, Altus, Okla.

COLLEGE: A walk-on as a freshman, Prater advanced to All-Big Eight honors as a senior when he accounted for 56 tackles (19 solos and 37 assists), six QB sacks, three blocked punts, four extra point attempts and one field goal. Credited with 63 return yards on blocks.

PERSONAL: Played football and threw discus at Rider High (Wichita Falls, Tex.). Enjoys skiing. Major is business management. Is single and lives in Vernon, Tex.

PUHALSKI, JAMES TE TRENTON STATE 6-1, 230 Born: 9-8-58, Trenton, N.J. FA

COLLEGE: Set school record for most yards by receiver in a season. Awarded four letters in football and also was team captain.

PERSONAL: Four sport star (football, basketball, baseball and cross country) at St. Anthony's High School in Trenton. Hobbies are power mechanics and wood working. Single, lives in Trenton.

RAMSEY, GIFFORD S FLORIDA A&M 5-10, 190 Born: 1-16-59, Miami, Fla. FA

COLLEGE: Earned four letters at Florida A&M where he was named captain his senior season. A Kodak All American (NCAA Division 1A), Ramsey played in Black College all star game. A third team A.P. All America, he was Florida A&M's most valuable defensive back three consecutive seasons.

PERSONAL: A physical education major, Ramsey hopes for a career in health services. He and his wife Eileen have a one year old daughter, Latosha Nicole.

RESTIC, JOE OB-P NOTRE DAME 6-3, 205 Born: 8-23-57, Providence, R.I. FA PRO: Chicago Bears' 10th draft choice in 1979, had trial with Los Angeles Rams in 1980.

COLLEGE: Three year regular as free safety at Notre Dame and also the team's No. 1 punter for four seasons. Twice made academic All-America. Holds Irish record for number of career punts (209) plus average (51.6 vs Air Force in 1975) for single game. Had 13 career interceptions.

PERSONAL: Currently enrolled as graduate student in school of dentistry at Pennsylvania. Father is head football coach at Harvard. Hobbies are fishing and photography. Single, home is in Milford, Mass.

ROARKE, KEN

C

KENTUCKY

ARIZONA

6-3, 243 Born: 2-17-58, Middlesboro, Ky. FA COLLEGE: All-Southeastern Conference first team in 1980. Played in Blue-Gray Game.

PERSONAL: Football, basketball and baseball star in Middlesboro High School. Single, still resides in Middlesboro. Enjoys hunting and fishing.

ROBINSON, KENNETH WR-KR LOUISVILLE

5-10, 185 Born: 3-5-59, Hogansville, Ga. FA COLLEGE; Captained his college team and received four letters in football as wide receiver and kick return specialist. Majored in finance.

PERSONAL: Awarded three letters in football and four in high jumping and he was voted MVP in each sport. Resides in his native Hogansville.

ROBINSON, MIKE DE 6-4¹/2, 260 Born: 8-19-56, Cleveland, Dhio

6-41/2, 260 Born: 8-19-56, Cleveland, Ohio D4 COLLEGE: Played two years at Oklahoma State before transferring to Arizona for junior and senior seasons. Sat out 1978 as transfer. Arizona statistics show 117 tackles (73 solos and 44 assisted), eight QB sacks (one for a safety vs. UCLA) and five forced fumbles. Runs 4.8 40. Won "Oil Can Award" in 1979 spring drills for contribution to spirit, attitude and enthusiasm of team. Named honorable mention to AP and Sporting News All-America teams. Was second team All-PAC 10. Played in Senior and Hula Bowls.

PERSONAL: A native Clevelander who lettered in football (3), basketball (2) and track at Glenville High. Earned All-Ohio in football senior season. Single, he lives in Cleveland, as do his parents.

SAVAGE, LAWRENCE LB MICHIGAN STATE

6-2, 225 Born: 6-18-57, Connellsville, Pa. FA PRO: Dallas Cowboys' eighth round draft choice in 1980, remained with club until final cuts.

COLLEGE: Two year starter and four year letterman. Missed most of freshman year because of knee injury that did not require surgery. Inside linebacker his first year, moved to the outside his final two seasons. Has size and speed for his position and is regarded as highly intelligent player. May have had best season in 1978 when he recovered four enemy fumbles and intercepted three passes.

PERSONAL: Gained All-Ohio first team honors at Warren Howland High School. Hobby is skiing both on snow and water. Was advertising-marketing major in college.. Single, lives in Niles, Ohio.

SCHLEUSENER, RANDY 6-6, 248 Born: 12-23-57, Ft. Collins, Colo. D9 COLLEGE: First team All-America (AP, UPI, NEA, Walter Camp and College and Pro Football Newsweekly) who gained

Camp and College and Pro Football Newsweekly) who gained national fame after scoring TD on 15-yard trick play (guard around) in 1979 TV game against Oklahoma. The Cornhusker offensive captain, Schleusener played in Orange (1978), Cotton (1979) and Sun (1980) Bowls.

SIMMONS, RON

PERSONAL: Pre-med major who hopes for career in orthopedics. Picked as NCAA post-graduate scholarship and National Football Foundation and Hall of Fame scholarship winner. High school All-America at Stevens High (Rapid City, S.D.) where he earned all "A's", except one driver education course. Resides with wife Pam in Lincoln, Neb. Name pronounced Sloyz-ner.

DT

FLORIDA STATE

6-0, 245 Born: 5-15-59, Warner Robins, Ga. D6 COLLEGE: Simmons is the highest acclaimed and most honored player in FSU history. Made All-America teams as a sophomore, junior and senior. A four-year starter, Simmons' career statistics include 382 tackles (236 unassisted and 146 assists) and 42 QB sacks. Missed most of three 1980 games with ankle injury. The FSU captain earned ABC-TV/Chevrolet "player of game" award four times. Finished ninth in 1979 Heisman Trophy voting, best of any lineman in country, and he was a finalist for Lombardi Award as nation's best lineman in both junior and senior seasons. His senior honors include first team All-America by UPI, Football Coaches, Walter Camp, Football News and College and Pro Football Weekly.

PERSONAL: Simmons, who has a 51-inch chest and a 20-inch neck, has bench-pressed 525 pounds. Was immortalized by song "Big Bad Ron." Named Georgia's Outstanding Lineman senior season at Warner Robins High. Major is business administration. Single, he lives in Warner Robins.

STRACINA, BOB K ACADIA (CANADA) 6-4, 218 Born: 3-10-57, Montreal, Que. (Canada) FA PRO: Drafted by Winnipeg Blue Bombers of Canadian League in 1978.

COLLEGE: Was outstanding kicker at Acadia University of Wolfville, Nova Scotia. All-Conference for three years. Received his degree in political science and sociology.

PERSONAL: Father, Joe Stracina, played in CFL from 1956 through 1964. Bob is married and resides in Mississauga, Ont., Canada.

SYBELDON, STEVE G NORTH DAKOTA 6-5, 260 Born: 1-25-56, Milwaukee, Wis. FA

PRO: Was drafted in 10th round by New York Jets in 1979, released and had tryout with Kansas City last year. Played against Browns in 1980 pre-season.

COLLEGE: Was football four letter man and three year starter. Tri-captain and All-North Central Conference as senior. Has good initial charge and down field blocking techniques.

PERSONAL: Holds a pilot's license and plans career in administration. Can play five string banjo. Was outstanding high school player in Green Bay. Single, still lives in Green Bay.

TAYLOR, ANTHONY 6-3, 216 Born: 5-16-57, Glen Ridge, N Y FA

COLLEGE: Wide receiver and free safety in college, is being considered as receiver by Browns.

PERSONAL: Single, lives in Verona, N.J. where he was high school standout. Plans career in theatrical management.

WOODWARD, DOUG OB PACE UNIVERSITY 6-3, 200 Born: 9-12-58, Peekskill, N Y FA PRO: Spent several weeks as free agent with Dallas last summer but lost out when Cowboys had six rookie passers.

COLLEGE: Was outstanding in college where he started

every game as his team compiled 25-7-1 mark during his four years. Passed for 4,405 yards and 34 touchdowns for school career records. Twice chosen team MVP and also selected for EACA All-Star Team.

PERSONAL: Voted most athletic student in high school where he earned three letters in each of three sports - football, basketball and baseball. Father is high school physical education teacher. Single, resides in Peekskill.

YEPREMIAN, BERJ κ FLORIDA 5-6, 165

Born: 8-28-55, Larnaca, Cyprus

PRO: Had brief tryout with Buffalo Bills in 1979 and Browns last year.

COLLEGE: Holds record for most field goals in South-eastern Conference for one season (16) and also set mark for most consecutive field goals in one year (11). PERSONAL: Is younger brother of Garo, formerly of Miami Dolphins and now with New Orleans Saints. Another brother, Krikor, is general manager of the New York Cosmos' soccer club. Single, lives in Miami where he runs youth camps.



COX



DIXON



FA


FRIDAY



M.JACKSON



E.JOHNSON



McGILL



PRATER



M.ROBINSON





SIMMONS

Sunday, Sept. 7 Patriots 34, BROWNS 17 (49,222) at Foxboro, Mass.

The Browns dropped their first opener in five seasons as New England pulled away to a 34-3 advantage before Brian Sipe connected on scoring passes of 10 yards to Dave Logan and 11 yards to Keith Wright in the fourth quarter.

Defensive tackle Jerry Sherk was lost for the season when he encountered more problems with his rehabilitated left knee in the first half, and Logan reinjured his left ankle when he ran into a wall after making his scoring catch.

Monday Night, Sept. 15 Oilers 16, BROWNS 7 (80,243) at Cleve.

Ball control by Houston spelled the difference after the Browns led 7-3 at halftime on a three-yard flare pass from Brian Sipe to Calvin Hill.

Cleveland had possession for only three minutes and 47 seconds in the last two quarters as Earl Campbell finished with 106 yards rushing and Ken Stabler completed 23 of 28 passes. Browns lost right cornerback Lawrence Johnson for the season with a fractured shoulder.

Sunday, Sept. 21 BROWNS 20, Chiefs 13 (63,614) at Cleve.

Top draftee Charles White helped the Cleveland offense get untracked with seven catches for 100 yards, 59 more rushing and touchdown catches of two and 31 yards. White's first score was set up by Keith Wright's 50-yard kickoff return and gave the Browns a 7-6 halftime lead.

Brian Sipe completed six straight passes in a 79-yard drive at the start of the third quarter, capped by a 12-yard TD throw to Wright.

With the score tied 13-all late in the third quarter, Sipe whipped the Browns 66 yards in only four plays with his second TD aerial to White providing the winning margin.

Sunday, Sept. 28

BROWNS 34, Bucs 27 (65,540)

Brian Sipe broke his own club record by completing 13 consecutive passes in a 318-yard performance, including TDs of 43 and three yards to Calvin Hill and 13 yards to Ricky

at Tampa

of 43 and three yards to Calvin Hill and 13 yards to Ricky Feacher. It marked the first time Tampa Bay ever gave up 300 aerial yards. Hill's 43-yarder and Don Cockroft's second field goal of

the game were just enough fourth-quarter points to stave off a desperate comeback by Tampa Bay in the last 10 minutes. The Bucs completed a final pass to the Cleveland 20 as time expired.

Browns' defense faced an aerial blitz by quarterback Doug Williams, who hit on 30 of 56 for 343 yards. The attempts were the most ever against a Cleveland team. With a total of 88 passes hurled, the game lasted three hours and 33 minutes.

Sunday, Oct. 5 Broncos 19, BROWNS 16 (81,065) at Cleve.

The Browns had numerous touchdown opportunities, but reached the end zone only on a 40-yard pass from Brian Sipe to Reggie Rucker to help gain a 10-10 halftime standoff.

Turning point came when Cleveland again threatened shortly after Rucker's score only to have linebacker Randy Gradishar pick up a tipped pass and return it 93 yards for Denver's only TD. Fred Steinfort's fourth field goal broke a 16-16 tie with 5:50 left.

Sunday, Oct. 12 BROWNS 27, Seahawks 3 (61,366) at Seattle

This decisive victory, first ever by the Browns in the King-

dome, launched a five-game winning streak and a division title drive of eight victories in nine weeks.

Mike Pruitt spearheaded the attack with 116 yards on 24 carries, including TDs of two and 22 yards. Charles White also scored on a three-yarder, and Keith Wright caught his third TD pass on a 39-yard throw from Brian Sipe.

Lyle Alzado led an outstanding Browns defensive effort by recording three of the team's five sacks at the expense of quarterback Jim Zorn.

Sunday, Oct. 19 BROWNS 26, Packers 21 (75,548) at Cleve.

Another of the Kardiac Kids' patented photo finishes with two TDs in the last 7:23, including the clincher on a 46-yard pass from Brian Sipe to Dave Logan with only 16 seconds remaining. Sipe finished with 391 aerial yards, a career high. Thom Darden's club record 41st career interception help-

Thom Darden's club record 41st career interception helped Cleveland gain a 10-0 halftime lead. Don Cockroft's second field goal of the day from 42 yards out boosted the advantage to 13-0 before Green Bay came alive and moved ahead 21-13 midway through the fourth quarter.

Two passes by Sipe covering 50 yards to Calvin Hill and 19 to Ozzie Newsome brought the Browns within a point only 28 seconds later, and a winning 87-yard drive in the last two minutes completed the comeback. Hill caught five for 94 yards, while Mike Pruitt totaled 104 yards running and receiving.

Sunday, Oct. 26 BROWNS 27, Steelers 26 (79,095) at Cleve.

Key division victory by the Browns came only after yet another spectacular fourth-quarter drive from behind. Down 26-14 entering the fourth quarter, Cleveland scored twice in less than four minutes to pull it out.

Brian Sipe, whose 349 passing yards gave him a two-game total of 740, sparked drives of 73 and 60 yards to turn back the Steelers for the first time in seven games.

Greg Pruitt, who had eight catches for 71 yards, started the rally with a seven-yard TD reception and Ozzie Newsome finished it with an 18-yard catch at the 9:22 mark. Cliff Stoudt from Youngstown State went all the way at quarterback for the Steelers in place of injured Terry Bradshaw.

Monday night, Nov. 3 BROWNS 27, Bears 21 (83,244) at Cleve.

A 56-yard burst by Mike Pruitt, his second scoring run in less than four minutes, produced the winning margin with 3:35 remaining. But it still took another onside kickoff recovery by Judson Flint to nail everything down after Earl Thomas tallied for Chicago with 37 seconds left.

Cleveland jumped off to a 10-0 halftime lead on the first of two field goals by Don Cockroft and a four-yard pass from Brian Sipe to Reggie Rucker. An 84-yard Browns' drive at the outset of the second half led to a one-yard scoring plunge by Mike Pruitt, whose 27 carries for 129 yards produced his biggest game of the season.

Newsome did likewise with five catches for 97 yards as the Browns wrapped up a successful three-game home standand remained in a tie with Houston for first place in the AFC Central.

Sunday, Nov. 9

BROWNS 28, Colts 27 (45,369)

at Balt.

A seemingly safe 28-13 Cleveland lead was wiped out by quarterback Bert Jones with two Colts TDs in the final two

minutes, but Autry Beamon sealed the victory by falling on a fumbled onside kickoff on the Browns' 36.

Charles White scored on a pair of five-yard runs and Dave Logan pulled down a 39-yard TD throw from Brian Sipe to give Cleveland a 21-6 halftime lead. Winning points came on a 12yard pass to Greg Pruitt in the fourth quarter.

Mike Pruitt carried 18 times for 103 yards, bringing his two-game total to 232, and Logan caught five for 85 yards. A missed conversion following Baltimore's first TD was the difference.

Sunday, Nov. 16 Steelers 16, BROWNS 13 (54,563)

The Browns came within 11 seconds of their first victory ever in Three Rivers Stadium only to have their hopes crushed by a three-yard pass from Terry Bradshaw to Lynn Swann. The latter was a major thorn all day with nine catches for 138 yards.

Brian Sipe threw scoring passes of four yards to Ozzie Newsome and 15 yards to Dave Logan to give the Browns a 13-7 halftime advantage before the defenses took over. An intentional safety by punter Johnny Evans made it 13-9 with 1:51 remaining and Bradshaw did the rest.

Sunday, Nov. 23 BROWNS 31, Bengals 7 (79,253)

Behind 7-0 after the first quarter, Cleveland scored four unanswered touchdowns and a field goal for one of their most decisive triumphs of the season.

Brian Sipe accounted for all of the TDs with throws of 16 yards to Reggie Rucker, five yards to Calvin Hill and two yards to Greg Pruitt before capping it all with a 55-yarder to Ricky Feacher.

Sipe finished with 310 yards and spread the work around with Rucker catching seven, Greg Pruitt and Logan six apiece.

Sunday, Nov. 30 BROWNS 17, Oilers 14 (51,514) at Houston

A clash of AFC Central Division leaders in the Astrodome wasn't settled until strong safety Clarence Scott intercepted a pass at the Cleveland 24 with 1:17 left to preserve a hardearned victory for the Browns.

Moments earlier, free safety Thom Darden's jarring tackle had shaken the ball loose from receiver Dave Casper to short circuit another Oilers' scoring bid.

Cleveland grabbed the lead with the game only 62 seconds old on a six-yard run by Cleo Miller after linebacker John Mohring recovered a Houston fumble on the opening kickoff return. A 50-yard run by Miller early in the third quarter with the Browns ahead 14-7 led to the deciding points on a 25-yard field goal by Don Cockroft.

Sunday, Dec. 7

BROWNS 17, Jets 14 (78,454)

at Cleve.

at Pitts.

at Cleve.

Trailing 14-10 early in the fourth quarter, the Browns once again rallied for an important victory.

Brian Sipe launched a 68-yard drive with a 45-yard pass to Reggie Rucker and finished it with a five-yard pass to Greg Pruitt with 9:27 remaining. Sipe passed for 340 yards, including five completions to Rucker for 108 yards.

Interceptions by Ron Bolton and Ćlinton Burrell kept the Jets at bay in the first half as Cleveland took a 3-0 lead, and a nine-yard run by Mike Pruitt boosted the margin to 10-0 early in the third quarter before the Jets came alive. Greg Pruitt had one of his busiest days with 10 catches for 75 yards.

Sunday, Dec. 14

Vikings 28, BROWNS 23 (42,202)

at Minn.

A heart-breaking last-play loss on a miraculous 46-yard desperation pass from Tommy Kramer to Ahmad Rashad delayed the Browns' clinching of the division title.

Cleveland built a 23-9 lead on an 18-yard pass to Calvin Hill, runs of two yards by Brian Sipe and Cleo Miller, and a 32-yard Don Cockroft field goal. But the Vikings scored three TDs in the last five minutes to pull it out and win the NFC Central crown.

Sunday, Dec. 21 BROWNS 27, Bengals 24 (50,058) at Cinci.

Third-quarter scoring catches of 35 and 34 yards by Ricky Feacher made it a 24-24 game and Don Cockroft kicked a winning 22-yard field goal with 1:25 left to give the Browns their first division title in nine years.

The game actually wasn't settled until the final play when cornerback Ron Bolton tackled receiver Steve Kreider on the Cleveland 14 with the Bengals out of timeouts and unable to stop the clock. A 42-yard scoring catch by Reggie Rucker had helped Cleveland to a 10-10 halftime tie.

Brian Sipe recorded his sixth 300-yard game (308) of the season to lift his season total to 4,132 and added his name to those of Dan Fouts and Joe Namath as the only players in NFL history to surpass the 4,000 yard mark in a season. Mike Pruitt rushed for 51 yards and a second straight 1,000 year.

Sunday, Jan. 7 Raiders 14, BROWNS 12 (77,655)

at Cleve.

The divisional playoff game was played in zero weather and under slippery field conditions, but was a typical thriller nevertheless. The Browns, after stopping Oakland at the 15yard line with 2:22 remaining, drove 72 yards to the Raiders' 13 only to be repelled on an ill-fated second-down pass into the end zone by Brian Sipe.

Following a sideline discussion during a timeout, Sipe tried to hit Ozzie Newsome crossing from the right only to have Mike Davis step in for the interception that kept the Raiders alive and on the way to an eventual Super Bowl victory.

Cleveland's points came on a 42-yard interception return by Ron Bolton in the second quarter and a pair of third-quarter field goals by Don Cockroft for a temporary 12-7 lead until Mark van Eeghen ran over from the 1 with 9:22 remaining for the winning TD.

BROWNS IN PRO FOOTBALL HALL OF FAME

- 83 -

Otto Graham, 1965 Paul Brown, 1967 Marion Motley, 1968 Jim Brown, 1971 Lou Groza, 1974 Dante Lavelli, 1975 Len Ford, 1976 Bill Willis, 1977

1980 STATISTICS

TEAM STATISTICS

	BROWNS	OPP.
TOTAL FIRST DOWNS	336	340
Rushing	102	105
Passing	207	197
Penalty	27	38
Third Down:Made/Att.	98/207	105/220
Third Down Efficiency	47.3%	47.5%
TOTAL NET YARDS	5,588	5.626
Avg. Per Game	349.3	351.6
Total Plays	1.013	1.053
Avg. Per Play	5.5	5.4
NET YARDS RUSHING	1,673	1,761
Avg. Per Game	104.6	110.1
Total Rushes	436	485
NET YARDS PASSING	3,915	3.865
Avg. Per Game	244.7	241.6
Tackled/Yards Lost	23/217	32/224
Gross Yards	4,132	4,089
Attempts/Completions	554/337	536/336
Pct. of Completions	60.8%	62.7%
Had Intercepted	14	22
PUNTS/AVERAGE	66/38.3	63/37.4
NET PUNTING AVERAGE	32.2	33.4
PENALTIES/YARDS	117/1,042	96/766
FUMBLES/BALL LOST	24/14	23/10
TOUCHDOWNS	45	37
Rushing	15	12
Passing	30	23
Returns	0	2
TOTAL POINTS.	357	310

SCORE BY QUARTERS

	1	2	3	4	OT	TOT.
BROWNS TOTAL	41	134	84	98	-	357
Opponents Total	32	69	109	100	-	310

SCORING

	TDR	TDP	TDRT	PAT	FG	S	TP
Cockroft	-	-	-	39/44	16/26	-	87
Hill	-	6	-	-	-	-	36
M. Pruitt.	6	-	-	-	-	-	36
White	5	1	-	-	-	-	36
G. Pruitt	-	5	_	-	-	-	30
Feacher	-	4	_	-	-	-	24
Logan	-	4	-	-	-	-	24
Rucker	-	4	-	-	-	-	24
Miller	3	-	-	-	-	-	18
Newsome	-	3	-	-	-	-	18
Wright	-	3	-	-	-	-	18
Sipe	1	-	-	-	-		6
BROWNS TOTAL	15	30	1	39/45	16/26	-	357
Opponents Total	12	23	2	32/36	18/28	1	310

INTERCEPTIONS

	NO.	YDS.	AVG.	LG	TD	
Bolton	6	62	10.3	29	0	
Burrell	5	51	10.2	29	0	
Darden	2	42	21.0	23	0	
C. Hall	2	3	1.5	3	0	
R. L. Jackson	2	15	7.5	9	0	
Scott	2	14	7.0	9	0	
*Davis	1	70	47.0	47	0	
Matthews 1/6, Johnson 1/3 *	1 Latera	d				
BROWNS TOTAL	22	266	12.1	70	0	-
Opponents Total	14	270	19.3	93t	2	

1980 STATISTICS

	RUSI	HING			
	NO.	YDS.	AVG.	LG	TD
M. Pruitt	249	1,034	4.2	56t	6
White	86	279	3.2	16	5
Miller	28	139	5.0	50	3
G. Pruitt	40	117	2.9	19	0
Sipe	20	55	2.8	24	1
D. Hall	2	26	13.0	19	0
Newsome	2	13	6.5	9	0
Hill	1	11	11.0	11	0
Adams	2	7	3.5	15	0
McDonald	3	-2	-0.6	-2	0
Evans	3	-6	-2.0	-5	0
BROWNS TOTAL	436	1,673	3.8	56t	15
Opponents total	485	1,761	3.6	32	12

RECEIVING

	NO.	YDS.	AVG.	LG	TD	
M. Pruitt	63	471	7.5	28	0	
Rucker	52	768	14.8	45	4	
Logan	51	822	16.1	65	4	
Newsome	51	594	11.6	44	3	
G. Pruitt	50	444	8.9	43	5	
Hill	27	383	14.2	50	6	
White	17	153	9.0	31t	1	
Feacher	10	244	24.4	55t	4	
Adams	8	165	20.6	39	0	
Oden	3	18	6.0	8	0	
Wright	3	62	20.7	39t	3	
Miller	2	8	4.0	7	0	
BROWNS TOTAL	337	4,132	12.3	65	30	
Opponents Total	336	4,089	12.2	72	23	

PASSING

	Att.	Comp.	Yds.	Pct.	TD	Int.	LG	Att.
Sipe	554	337	4,132	60.8	30	14	65	23/217
BROWNS TOTAL	554	337	4,132	60.8	30	14	65	23/217
Opponents Total	536	336	4,089	62.7	23	22	72	32/224

FIELD GOALS

	1-19	20-29	30-39	40-49	50 +	TOT.
Cockroft	0-0	6-7	5-7	5-9	0-3	16-26
Opponents Total	3-3	7-7	5-11	3-5	0-2	18-28

 $\begin{array}{c} \text{Cockroft:} (\underline{25}(\ (-) \ (38, 38) \ (\underline{35}, \underline{36}) \ (\underline{24}, \underline{45}, \underline{25}, \underline{40}, 54) \ (-) \ (\underline{40}, \underline{42}) \ (-) \ (\underline{23}, \underline{42}) \ (-) \\ (\underline{46}, \underline{47}, 46) \ (40, \underline{31}) \ (\underline{25}, 50) \ (52, \underline{34}) \ (\underline{32}) \ (\underline{26}, \underline{22}) \end{array}$

 $\begin{array}{c} \text{Opponents: (37, 35) (25, 29, 17) (38, 22) (37, 35) (18, 47, 41, 42, 19) (51, 29) (-) \\ (\underline{27, 22}) (-) (39) (-) (30, 33) (38) (55) (35, 41, \underline{24}) (\underline{42}, \overline{33}) \end{array}$

KICKOFF RETURNS

	NO.	YDS.	AVG.	LG	TD
D. Hall	32	691	21.6	40	0
Wright	25	576	23.0	50	0
Miller	2	22	11.0	13	0
White	1	20	20.0	20	0
Flint	1	0	-	-	-
Darden	1	0	-	-	-
R. E. Jackson	1	-1	-1.0	-1	0
BROWNS TOTAL	63	1,308	20.8	50	0
Opponents Total	71	1,018	14.3	31	0

1980 STATISTICS

		PUNT	RETUR	INS			
		NO.	FC	YDS.	AVG.	LG	TD
Wright		. 29	4	129	4.4	25	0
D. Hall		. 6	3	41	6.8	14	0
BROWNS TOTA			7	170	4.9	25	0
Opponents Tota	al	. 38	6	245	6.4	15	0
		PU	INTING	1			
	NO.	YDS.	AVO	G. TB	In 20	LG	Blk
Evans	66	2,530	38.	3 7	12	56	0
BROWNS TOTAL Opponents	66	2,530	38.3	3 7	12	56	0
Total	63	2,356	37.4	4 6	23	62	0
		QB	SACK	S			
Alzado	9	Harris		2	Mohrin		1

A12au0	Hams2	Monring1
Matthews5	Ambrose 1	Odom1
R.L. Jackson 3	Flint 1	Wilkinson1
Bradley	Franks 1	Team Sack1
C. Hall 2	Goode1	

OPPONENTS' FUMBLES RECOVERED

Bradley1	Harris1	Mohring1
Flint 1	Johnson1	Sullivan 1
Franks 1	McDonald1	Matthews 1
D. Hall 1		

DEFENSIVE STATISTICS

	Tackles	Assists	Totals
Ambrose	90	30	120
Alzado	74	30	104
R. L. Jackson	76	28	104
C. Hall	75	21	96
Matthews	64	19	83
Bolton	58	11	69
Bradley	42	27	69
Burrell	55	12	67
Darden	46	18	64
Scott	50	14	64
Harris	33	22	55
Cowher	29	16	45
Davis	19	6	25
Goode	19	5	24
Flint	20	1	21
Franks	11	9	20
Mohring	12	4	16
D. Hall	12	2	14
Adams	11	2	13
Feacher	10	2	12
Weathers	9	3	12
Beamon	8	2	10
Crews	8	1	9
Johnson	6	1	7
Oden	3	2	5
Odom	5	0	5
Cockroft	3	0	3
M. Pruitt	3	0	3
Wright	3	0	
DeLeone	2	0	32
Risien	1	1	2
Rucker	2	0	2
Sipe	1	1	2
Logan	1	0	1
Miller	1	0	1
Sherk	1	0	1
White	1	0	1
TOTALS	864	290	1,154

PRE-SEASON GAMES

1950 (5-0)

G. B. at Toledo (10,000) 3	8.7
Balt. at Cin. (21,000) 3	4-7
Det. at Akron (23,670)	5-14
Chi. Brs at Cleve. (51,076) . 2	7.23
Pitt. at Buff. (15,259) 4	1-31

1951 (4-1)

College All-Stars (92,180)	33-0
N.Y. Yks at Akr. (25,820)	52.0
Det. at Det. (35, 165)	20-21
Chi. Brs at Chi. (67,342)	32-21
L. A. at Cleve. (38,851)	7-6

1952 (2-2)

G. B. at G. B. (22,215)	21.14
Chi. Brs at Cleve. (37,976) .	14-7
Det. at Syracuse (26,000)	21-28
S. F. at Akron (30, 119)	31-35

1953 (4-1-1)

S. F. at S. F. (36,273)	20.7
L. A. at L. A. (21,440).	. 9.27
Det. at Det. (39,985)	. 24-24
Balt. at Akron (20,000)	23-21
Chi. Brs at Chi. (36,796)	. 20-14
G. B. at Cleve (22.336)	21-13

1954 (2-3)

G. B. at G. B. (15,747)	14-13
L. A. at L. A. (58,567)	10-38
S. F. at S. F. (46,877).	21.38
Det. at Dallas (42,000)	31-56
Chi. Brs at Cleve. (17,631) .	35.7
1055/1 51	

1955(1-5)

College All-Stars (75,000)	27.30
G. B. at Akron (22,000)	13-7
S. F. at S. F. (41,604)	- 14-17
L. A. at L. A. (35,948)	21.38
Det. at Cleve. (29,581)	. 3.19
Chi. Brs at Chi. (43.067)	21.24

1956 (2-5)

College All-Stars (75,000)	26-0
S. F. at S. F. (38,741)	17-28
L. A. at L. A. (40,175)	6.17
G. B. at Cleve. (15,456)	20.21
Det. at Det. (48,105)	0.17
Det. at Akron (28,201)	14-31
Chi. Brs at Chi. (56,543)	24.14

1957 (2-4)

Det. at Det. (40,150)	10-20
Pitt. at Akron (26,669)	28-13
S. F. at S. F. (32,840)	17-21
L. A. at L. A. (45,011)	14-20
Det. at Cleve. (34,369)	23-7
Chi. Brs at Chi. (47,354)	3-29

1958 (3-3)

Pitt. at Akron (27,202)	10-0
Det. at Det. (36,662)	7-17
L. A. at L. A. (41,387).	13-10
S. F. at S. F. (31,339)	16-21
Chi. Brs at Chi. (52,669)	31-42
Det at Cleve (35 343)	41.7

1959 (2-4)

Pitt. at Pitt. (27,432)	20-34
Det. at Akron (22,654)	3.9
S. F. at S. F. (24,737)	14-17
L. A. at L. A. (55,883).	27-24
Det. at Det. (33,435)	28-31
Chi. Brs at Cleve. (25,316)	33-31

1960 (5-1)

Det. at Det. (24,620)	28-14
Pitt. at Pitt. (16,360)	
L. A. at L. A. (48,175)	. 17-22
S. F. at Portland (25,898)	26-24
Chi. at Akron (21,568).	16-10
Det. at Cleve. (25,911)	. 14-10
Jan. 7, 1961 Playoff B	lwo
Det. at Miami (34,981)	16-17
1961 (3-2)	

Det. at Det. (25,602)	. 7.35
S. F. at S. F. (38,759)	. 27-24
L. A. at L. A. (40,086)	34-17
Pitt. at Akron (27,758)	. 38-6
Det. at Cleve. (41,374)	17.35

1962 (5-0)

Det. at Det. (34,241)	17.14
Pitt. at Cleve. (77.683)	33-10
S. F. at Portland (27,161)	34-27
L. A. at L. A. (43,118).	26-24
Chi. at Chi. (57.878)	28-24

1963 (2-3)

Det. at Det. (37,248)	10-24
Balt. at Cleve. (83,218) .	7-21
S. F. at S. F. (28,335)	. 24-7
L. A. at L. A. (45,623).	23-14
Pitt. at Canton (18,462)	7-16
Jan. 5, 1964 Playoff	Bowl
G B at Miami (54.921)	23.40

1964 (4-1)

S. F. at S. F. (27,404).	7-26
L. A. at L. A. (43, 183)	. 56-31
Pitt. at Akron (27,255).	. 42.7
Det. at Det. (36,946)	35-14
G. B. at Cleve. (83,736)	20-17

1965 (5-1)

24-16
37-21
21-19
28-14
14-30
28.16

1966 (3-2)

L. A. at L. A. (63,285)	6-16
S. F. at S. F. (27,867)	28-17
Atl. at Atl. (48,548)	42.3
Balt. at Cleve. (83,418)	17.24
Pitt at Birming (23,590)	13.10

1967 (1-5)

Phil.at Canton (17,500)	. 13-28
S. F. at S. F. (27,482)	14-42
L. A. at L. A. (36,942).	17.24
Atl. at Atl. (52,240)	. 31-34
G. B. at Cleve. (84,236).	. 21.30
Minn. at Minn. (40,012)	. 42.14
Jan. 7, 1968 Playoff E	Bowl
L. A. at Miami (37, 102)	6-30

1968 (2-3)

L. A. at L. A. (64,020).	21.23
S.F. at S.F. (26,801).	31.17
N. O. at N. O (70,045).	27.40
Buff. at Buff. (45,448)	22.12
G. B. at Cleve. (84,918).	9.31

1969 (3-2-1)

S.F. at Seattle (32,219)	21-16
L. A. at L. A. (54,937)	10.7
S. D. at S. D. (36,005)	19-19
G. B. at Cleve. (85,532)	17-27
Wash. at Wash. (45,994)	20-10
Minn. at Akron (28,561)	16-23

PRE-SEASON GAMES

1970 (2-4)

	17.30
S. F. at Tampa (41,851)	17-10
K. C. at Memphis (31,532)	13-16
	24.31
Minn. at Cleve. (83.043)	21-24
N.Y. Giants at N.Y. (62,461)	30-29

1971 (1-5)

S. F. at S. F. (40,000)	24-38
L. A. at L. A. (52,503)	5-17
Dal. at Dal. (69,099).	15-16
Chi. at S. Bend (43,568)	19-20
N. Y. G. at Cleve. (82,710).	30.7
St. L. at St. L. (46,171).	13-27

1972 (0-6)

L. A. at L. A. (64,803)	3.13
S. F. at S. F. (58,364)	13-20
Det. at Ann Arbor (58,422)	7.34
Minn. at Cleve. (70,583)	17.20
Cin. at Columbus (84,816).	21.27
N. Y. G. at N. Y. (60, 152)	21-28

1973 (2.3.1)

16.27
21.21
24-6
20.17
13.16
10.21
21-24
21.20
3.37
17-20
21.17
7.21

a cieve. (24,000)	21.20	
alt. at Tampa (25,116)	3.37	
lash. at Cleve. (44,528)	17-20	
in. at Columbus (36.326)	21.17	
et. at Det. (42,905)	7.21	

1975 (2-4)	
S. F. at S. F. (45,560)	13-17
Phil. at Cleve. (35,769)	14-6
Wash. at Wash (15,513).	14-23
Buff. at Cleve. (31,155).	20-34
N. Y. G. at Seattle (20,000) Det. at Cleve. (32,341)	24.20
	E.T.E.
1976 (4-2)	0.21
Balt. at Lincoln (20,304) Atl. at Stillwater (24,227)	31-7
Minn, at Cleve. (44,336)	31-7
	21-17
N. E. at Cleve. (36,016)	30-27
	10-28
1977 (3-3)	
Wash, at Cleve. (32,554)	14-16
Minn. at Minn. (45,370).	33-34
St. L. at Cleve. (31,308)	19-10
Chi. at Cleve. (36,598)	14-7
G. B. at G. B. (53, 180)	19-14
Det. at Det. (49,168)	20.24
1978 (2-2)	7.04
N.Y.G. at Cleve. (30,636)	7-21
Buff. at Buff. (23,241)	20.10
man an availante vel	. 14-10
N.E. at N.E. (42,696)	. 10-21
1979 (2-2)	
N.Y.G. at N.Y. (30,905)	7-27
Balt. at Cleve. (43,056)	24-3
Det. at Det. (55,623)	10-21
Wash. at Wash. (40,039)	21-9
1980 (1-3)	
K.C. at K.C. (38,055)	. 0-48
Wash, at Cleve. (54,986).	. 3-12

K.C. at K.C. (38,055)	0-48
Wash. at Cleve. (54,986)	3-12
	33-31
Minn. at Minn. (47,262)	16-38

BROWNS VS. NFL TEAMS

			-
a contraction of the	WON	LOST	TIED
tlanta Falcons	4	1	0
timore Colts	8	3	õ
falo Bills	3	1	õ
cago Bears	6	2	Õ
cinnati Bengals	12	10	Ō
las Cowboys	13	6	0
ver Broncos	3	5	0
roit Lions	1	9	0
en Bay Packers	5	5	0
uston Oilers	14	8	0
sas City Chiefs	4	4	1
Angeles Rams	6	4	0
mi Dolphins	3	1	0
nesota Vikings	1	5	0
v England Patriots	3	1	0
Orleans Saints	7	0	0
York Giants	24	15	2
York Jets	6	0	0
land Raiders	1	6	Ő
adelphia Eagles	29	10	1
sburgh Steelers	37	25	0
Louis Cardinals	30	9	3
Diego Chargers	2	3	1
Francisco 49ers	7	3	0
ttle Seahawks	1	3	0
npa Bay Buccaneers	2	0	0
shington Redskins	31	7	1
TALS PCT640	263	146	9

ALL-AMERICA	
- 19 CLE. OPP.	46 — CLE. OPP.
44 Miami (60,135) (N) 0 20 at Chicago (51,962) (N) 6	20 San Francisco (70,385) 34
28 at Buffalo (30,302) 0	16 at Los Angeles (24,800) 17 14 at San Francisco (41,061) 7
24 New York (57,084) (N) 7	51 Chicago (60,457)
26 Brooklyn (43,713) 7	42 Buffalo (37,054)
7 at New York (34,252) 0	34 at Miami (9,083) (N) 0
31 Los Angeles (71,134) 14	66 at Brooklyn (14,600) 14
CHAMPIONSHIP: 14 New Y	ork (40,469)
WON 12 LOST 2	POINTS: 423 OPPONENTS: 137
- 194	
30 Buffalo (63,263) (N) 14	14 at San Francisco (54,483). 7
55 at Brooklyn (18,876) (N) 7	28 at Buffalo (43,167)
28 Baltimore (44,257) 0 41 at Chicago (18,450) 21	13 Brooklyn (30,279) 12 37 San Francisco (76,504) 14
26 New York (80,067) 17	28 at New York (70,060)
10 Los Angeles (63,124) 13	27 at Los Angeles (45,009) 17
31 Chicago (35,266)	42 at Baltimore (20,574) 0
CHAMPIONSHIP: 14 at New	York (61.879)
WON 12 LOST 1 TIED 1	POINTS: 410 OPPONENTS: 185
— 19	
19 Los Angeles (60, 193) (N) 14	35 New York (46,912) 7
42 at Buffalo (35,340) 13	28 Baltimore (32,314)
28 at Chicago (30,874) 7 21 Chicago (37,190) (N) 10	14 San Francisco (82,769) 7 34 at New York (52,518)
14 at Baltimore (22,359) (N) 10	31 at Los Angeles (60,031) 14
30 Brooklyn (31,187) 17	31 at San Francisco (59,785) 28
31 Buffalo (28,054)	31 at Brooklyn (9,821)
	lo (22,981)
WON 14 LOST 0	POINTS: 389 OPPONENTS: 190
- 194	
28 at Buffalo (31,839)	61 at Los Angeles (27,427) 14
21 Baltimore (21,621) 0 14 New York (26,312) 3	30 San Francisco (72,189). 28 35 Chicago (16,506) 2
28 at Baltimore (36,837) 20	7 Buffalo (22,511)
42 Los Angeles (30,465) 7	31 at New York (50,711) 0
28 at San Francisco (59,720) 56	14 at Chicago (5,031)
PLAYOFF: 31 Buffalo	(17,270)
CHAMPIONSHIP: 21 San Fr	
WON9 LOST 1 TIED 2	POINTS: 340 OPPONENTS: 171
HONS LOOT HEDE	
	and the second second second
NATIONAL FOOT	FBALL LEAGUE
- 195	
35 at Philadelphia (71,237) (N) 10	45 Pittsburgh (40,714) 7
31 at Baltimore (15,201) 0	10 at Chicago Cards (38,456) 7
0 New York (37,647) 6	34 San Francisco (28,786). 14
30 at Pittsburgh (35,590) 17 34 Chicago Cards (33,774) . 24	20 Washington (21,908) 14 13 Philadelphia (37,490) 7
34 Chicago Cards (33,774) . 24 13 at New York (41,734) 17	45 at Washington (30,143) 21
PLAYOFF: 8 New York	
CHAMPIONSHIP: 30 Los Ar	The second statement of the se
WON 10 LOST 2	POINTS: 310 OPPONENTS: 144
- 195	51
10 at San Francisco (52,219). 24	20 Philadelphia (36.571) 17 10 at New York (52.215) 0
38 at Los Angeles (67,186) 23 45 Washington (33,968) 0	42 Chicago Bears (40.969) 21
17 Pittsburgh (32,409) 0	49 Chicago Cards (30,550) 28
14 New York (56,947)	28 at Pittsburgh (24,229) 0
34 at Chicago Cards (19.742) 17	24 at Philadelphia (16.263) 9
CHAMPIONSHIP: 17 at Los	
WON 11 LOST 1	POINTS: 331 OPPONENTS: 152

- 195	52 —
37 Los Angeles (57,832) 7	28 Chicago Cards (34,097) . 13
21 at Pittsburgh (27,923) 20	29 Pittsburgh (34,973)
9 New York (51,858) 17	20 Philadelphia (28.948)
49 at Philadelphia (27,874) 7	48 at Washington (22,679) 24
19 Washington (32,496) 15	10 at Chicago Cards (24.541) 0
6 at Detroit (56,029) 17	34 at New York (41.610)
CHAMPIONSHIP: 7 Detroit	
WON8 LOST 4	POINTS: 310 OPPONENTS: 213
- 195	53 —
27 at (Mil.) G.B. (22,604) 0	34 Pittsburgh (35,592) 16
27 at Chicago Cards (24,374) 7	23 San Francisco (80.698). 21
37 Philadelphia (45,802) (N) 13	20 at Pittsburgh (32,904)
30 at Washington (33,963) 14 7 at New York (30,773) 0	27 Chicago Cards (24,499) . 16 62 New York (40,235) 14
27 Washington (47.845)	27 at Philadelphia (38,564) 42
CHAMPIONSHIP: 16 at Det	
WON 11 LOST 1	POINTS: 348 OPPONENTS: 162
101	
- 195 10 at Philadelphia (26 546) 28	39 at Chicago Bears (48,773) _ 10
10 at Philadelphia (26.546) 28 31 Chicago Cards (24,101) 7	6 Philadelphia (41.537) 0
27 at Pittsburgh (33.262)	16 at New York (45.936). 7
35 at Chicago Cards (23,823) . 3	34 at Washington (21.761) 14
24 New York (30,448). 14	42 Pittsburgh (28.064) 7
62 Washington (25, 158) 3	10 Detroit (34,168)
CHAMPIONSHIP: 56 Detroi	t (43,827) 10
WON9 LOST3	POINTS: 336 OPPONENTS: 162
- 195	55 —
17 Washington (30,041) 27	24 New York (56.524)
38 at San Francisco (46,150). 3	17 at Philadelphia (39,303) 33
21 Philadelphia (43,974) . 17	41 Pittsburgh (53,509) . 14
24 at Washington (29,168) 14	35 at New York (45,699)
41 Green Bay (51,482) 10	30 at Pittsburgh (31,101) 7
26 at Chicago Cards (29,471) . 20	35 Chicago Cards (25,914) 24
CHAMPIONSHIP: 38 at Los WON 9 LOST 2 TIED 1	POINTS: 349 OPPONENTS: 218
States and the second	
- 195	
7 at Chicago Cards (20,966) 9 14 at Pittsburgh (35,398) 10	7 Baltimore (42,404)
9 New York (60,042)	17 Washington (22,878)
9 at Washington (23,332) 20	17 Philadelphia (20,654) 14
16 Pittsburgh (50,358)	24 at New York (27,707) 7
24 at Green Bay (28,590) 7	7 Chicago Cards (25.312) . 24
WON5 LOST7	POINTS: 167 OPPONENTS: 177
- 19	57 —
6 New York (58,095) 3	24 Pittsburgh (53,709) 0
23 at Pittsburgh (35,570) 12	30 at Washington (27,722) 30
24 Philadelphia (53,493) 7	45 Los Angeles (65,407) 31
7 at Philadelphia (22,443) 17	31 Chicago Cards (40,525) . 0
17 at Chicago Cards (26,341). 7	7 at Detroit (55,814)
21 Washington (52,936) 17	34 at New York (54,294)
CHAMPIONSHIP: 14 at Detr	
WON9 LOST 2 TIED 1	POINTS: 269 OPPONENTS: 172
- 19	
30 at Los Angeles (69,993) 27 45 at Pittsburgh (31,130) 12	10 Detroit (75,563)
45 at Pittsburgh (31,130) 12 35 Chicago Cards (65,403) . 28	20 at Washington (32,372) 10 28 Philadelphia (51,319) 14
27 Pittsburgh (66,852) 10	21 Washington (33,240) 14
38 at Chicago Cards (30,933) . 24	21 at Philadelphia (36,773) 14
17 New York (78,404)	10 at New York (63, 192) 1.3
PLAYOFF: 0 at New Y	ork (61,174) 10
WON 9 LOST 3	POINTS: 302 OPPONENTS: 217

- 1959) _
7 at Pittsburgh (33,844) 17	28 Philadelphia (58,275) 7
34 at Chicago Cards (19,935) . 7	31 at Washington (32,266) 7
6 New York (65,534) 10	20 Pittsburgh (68,563) 21
17 Chicago Cards (46,422) 7	20 San Francisco (56.854). 21
34 Washington (42,732) 7 38 at Baltimore (57,557) 31	7 at New York (68,436)
WON7 LOST 5	POINTS: 270 OPPONENTS: 214
- 196) —
41 at Philadelphia (56.303) 24	28 St. Louis (49,192) 27
28 Pittsburgh (67,692)	10 at Pittsburgh (35,215) 14
48 at Dallas (28,500)	17 at St. Louis (26,146) 17
29 Philadelphia (64,850)	27 Washington (35,211) 16
31 at Washington (32,086)	42 Chicago (38,155) 0
13 New York (82,872)	48 at New York (56,517) 34
WON8 LOST 3 TIED 1	POINTS: 362 OPPONENTS: 217
— 196	-
20 at Philadelphia (60,671) 27	13 Pittsburgh (62,723) 17
20 St. Louis (50,443)	17 at Washington (28,975) 6
25 Dallas (43,638)	45 Philadelphia (68,399) 24
31 Washington (46, 186) 7	21 New York (80,455)
17 Green Bay (75.042) 49	38 at Dallas (23,500) 17
30 at Pittsburgh (29,266) 28	14 at Chicago (38,717)
21 at St. Louis (26,696) 10	7 at New York (61,084) 7
WON8 LOST 5 TIED 1	POINTS: 319 OPPONENTS: 270
- 1962	-
17 New York (81,115) 7	14 Philadelphia (63,848) 14
16 Washington (57,491) 17	9 at Washington (48,169) 17
7 at Philadelphia (60.671)	38 St. Louis (41,815) 14
19 Dallas (44,041)	35 Pittsburgh (53,601) 14
14 Baltimore (80,132)	21 at Dallas (24,226)
41 at Pittsburgh (35,417) 14	13 at San Francisco (35,274). 10
WON7 LOST6 TIED 1	POINTS: 291 OPPONENTS: 257
WONT LOSIS HEDI	
- 196	3 —
37 Washington (57,618) 14	23 at Philadelphia (60,671) 17
41 at Dallas (28,710)	7 at Pittsburgh (54,497) 9
20 Los Angeles (54,713) 6	14 St. Louis (72.932)
35 Pittsburgh (84,684) (N) 23	27 Dallas (55,096)
35 at New York (62,986)	10 at Detroit (51,382)
6 New York (84,213)	27 at Washington (40,865) 20
WON 10 LOST 4	POINTS: 343 OPPONENTS: 262
— 1964	
27 at Washington (47.577) 13	30 at Pittsburgh (49,568) 17 34 Washington (76,385) .24
33 St. Louis (76,954)	37 Detroit (83,064)
27 Dallas (72,062). 6	21 at (Mil.) G.B. (48,065)
7 Pittsburgh (80,530) (N) 23	38 Philadelphia (79,289) 24
20 at Dallas (37,456)	19 at St. Louis (31,585)
42 New York (81,050)	52 at New York (63,007)
CHAMPIONSHIP: 27 Baltimo	
WON 10 LOST 3 TIED 1	POINTS: 415 OPPONENTS: 293
- 196	5 —
17 at Washington (48,208) 7	38 Philadelphia (72,807) 34
13 St. Louis (80, 161)	34 New York (82,426)
35 at Philadelphia (60,579) 17	24 at Dallas (76,251)
24 Pittsburgh (80,187) (N) 19	42 at Pittsburgh (42,757) 21
23 Dallas (80.432)	24 Washington (77,765) 16
38 at New York (62,864). 14 17 Minnesota (83,505) 27	7 at Los Angeles (49,048)
CHAMPIONSHIP: 12 at Gree	POINTS: 363 OPPONENTS: 325
WON 11 LOST 3	FORTS, 305 OFFORENTS, 325

— 1966	_
38 at Washington (48,643) 14	6 at Pittsburgh (39,690) 16
20 Green Bay (83,943) 21	27 Philadelphia (77,968) 7
28 St. Louis (74,814)	14 Washington (78,566) 3
28 at New York (62,916) 7	14 at Dallas (75,504)
41 Pittsburgh (82,687) (N) 10	49 New York (61,651) 40
30 Dallas (84,721)	21 at Philadelphia (58,074) 33
49 at Atlanta (57,235) 17	38 at St. Louis (47,721) 10
WON9 LOST 5	POINTS: 403 OPPONENTS: 259
- 1967	-
14 Dallas (81,039)	34 at Pittsburgh (47, 131) 14
14 at Detroit (57,383)	7 at (Mil.) G.B. (50,074) 55
42 at New Orleans (77,045) 7	14 Minnesota (68,431) 10
21 Pittsburgh (82,949) (N) 10	42 Washington (72,798) 37
20 St. Louis (77,813) 16	24 New York (78,594) 14
24 Chicago (83,183) 0	20 at St. Louis (47,782) 16
34 at New York (62,903)	24 at Philadelphia (60,658) 28
PLAYOFF: 14 at Dallas (
WON 9 LOST 5	POINTS: 334 OPPONENTS: 297
- 1968	-
24 at New Orleans (74,215) 10	33 at San Francisco (31,359) 21
7 at Dallas (68,733)	35 New Orleans (70,125) 17
6 Los Angeles (82,514) 24	45 at Pittsburgh (41,572) 24
31 Pittsburgh (81,865)(N) 24	47 Philadelphia (62,388) 13
21 St. Louis (79,349) 27	45 New York (83, 193) 10
30 at Baltimore (60,238) 20	24 at Washington (50,661) 21
30 Atlanta (67,723) 7	16 at St. Louis (39,746) 27
PLAYOFF: 31 Dallas (81	.497)
CHAMPIONSHIP: 0 Baltimore	
WON 10 LOST 4	POINTS: 394 OPPONENTS: 273
- 1969	-
27 at Philadelphia (60,658) 20	3 at Minnesota (47,900)
27 Washington (82,581) 23	24 at Pittsburgh (47,670)
21 Detroit (82,933)	28 New York (80,595) 17
27 at New Orleans (71,274) 17	28 at Chicago (45,050)
42 Pittsburgh (84,078) (N) 31	20 Green Bay (82,137) 7
21 St. Louis (81,186)	27 at St. Louis (44,924)
42 Dallas (84,850)	14 at New York (62,966)
PLAYOFF: 38 at Dallas (
CHAMPIONSHIP: 7 at Minnes	
WON 10 LOST 3 TIED 1	POINTS: 351 OPPONENTS: 300
- 1970	
31 N Y Jets (85,703) (N) 21	20 at Oakland (54,463) 23
31 at San Francisco (37.502) 34	10 at Cincinnati (60,007)
15 Pittsburgh (84,349) (N) 7	28 Houston (74,723) 14
30 Cincinnati (83,520)	9 at Pittsburgh (50.214)
24 Detroit (83,577) 41	21 at Houston (50,582) (N) 10
28 at Miami (75,313)	2 Dallas (75,458)
10 San Diego (80,047) 27 WON 7 LOST 7	27 at Denver (51,001) 13 POINTS: 286 OPPONENTS: 265
- 1971 31 Houston (73,387) 0	9 at Pittsburgh (50,202)
14 at Baltimore (56,837) 13	
20 Oakland (84,285) (N) 34	7 at Kansas City (50,388). 13 27 New England (65,238) 7
27 Pittsburgh (83,391) 17	37 at Houston (37,921)
27 at Cincinnati (60,284)	31 Cincinnati (82,705) 27
0 Denver (75,674)	21 at New Orleans (72,794) 17
14 Atlanta (76,825) 31	20 at Washington (53,041) 13
PLAYOFF: 3 Baltimore (74.082)
WON9 LOST 5	POINTS: 285 OPPONENTS: 273
- 1972	
10 Green Bay (75,771) 26	20 Houston (61.985) 0
27 at Philadelphia (65,720) 17	21 at San Diego (54,205) (N) 17
27 Cincinnati (81,564) . 6	26 Pittsburgh (83,009) 24
7 Kansas City (83,819) 31	27 Buffalo (70,104)
0 Chicago (72,339)	0 at Pittsburgh (50,350) 30
23 at Houston (38,113) 17	27 at Cincinnati (59,524)
27 at Denver (54,656)	26 at New York Jets (62,614). 10
PLAYOFF: 14 at Miami	(80,010) 20
WON 10 LOST 4	POINTS: 268 OPPONENTS: 249

1072	
	3 at Minnesota (45,590)
— 1974	-
7 at Cincinnati (53,113) 33 20 Houston (58,988) 7 7 at St. Louis (43,472) 29 24 Oakland (65,247) 40 24 Cincinnati (70,897) 34 16 at Pittsburgh (48,100) 20 23 Denver (60,478) 21 WON 4 LOST 10	35 at San Diego (35,683) 36 21 at New England (57,263) 14 16 Pittsburgh (77,739) 26 10 Buffalo (66,504) 15 7 San Francisco (24,559) 0 17 at Dallas (48,754) 41 24 at Houston (33,299) 28 POINTS: 251 OPPONENTS: 344
- 1975	
17 at Cincinnati (52,874) 24 10 Minnesota (68,064) 42 6 Pittsburgh (73,595) 42 10 Houston (46,531) 40 15 at Denver (52,590) 16 7 Washington (56,702) 23 7 at Baltimore (35,235) 21 WON 3 LOST 11	10 at Detroit (75,283) 21 17 at Oakland (50,461) 38 35 Cincinnati (56,427) 23 17 New Orleans (44,753) 16 17 at Pittsburgh (47,962) 31 40 Kansas City (44,368) 14 10 at Houston (43,770) 21 POINTS: 218 OPPONENTS: 372
- 1976	-
38 New York Jets (67,496). 17 14 at Pittsburgh (49,169). 31 13 at Denver (62,973). 44 24 Cincinati (75,817). 45 18 Pittsburgh (76,411). 16 20 at Atlanta (33,364). 17 21 San Diego (60,018) 17 WON 9 LOST 5	6 at Cincinnati (54,776) 21 21 at Houston (39,328) 7 24 Philadelphia (62,120) 3 24 at Tampa Bay (36,390) 7 17 Miami (74,715) 13 13 Houston (56,025) 10 14 at Kansas City (34,340) 39 POINTS: 267 OPPONENTS: 287
- 1977	-
- 1977 13 at Cincinnati (52,847) 3 30 New Eng. (76,418) (N) 27 (OT) 14 Pittsburgh (80,588) 28 10 Oakland (80,236) 26 24 at Houston (47,888) 23 27 at Buffalo (60,905) 16 44 Kansas City (60,381) 7 WON 6 LOST 8	7 Cincinnati (81,932) 10 31 at Pittsburgh (47,055) 35 21 at New York Giants (72,576) 7 0 Los Angeles (70,352) 9 14 at San Diego (37,312) 37 15 Houston (30,898) 19 19 at Seattle (61,583) 20 POINTS: 269 OPPONENTS: 267
— 1978	-
24 San Francisco (68,973). 7 13 Cincinnati (72,691)	41 Buffalo (51,409) 20 10 at Houston (45,827) 14 7 Denver (70,856) 19 45 at Baltimore (45,341) 24 30 Los Angeles (55,158) 19 24 at Seattle (62,262) 47 37 N.Y. Jets (36,881) 34 (OT) 16 at Cincinnati (46,985) 48 POINTS: 334 OPPONENTS: 356
— 1979	-
25 at N. Y. Jets (48,472)	38 at St. Louis (47,845)

- 1980 -

17 at	New England (49,222)34	27	Chicago (83,224) (N) 21
7	Houston (80,243) (N) 16	28 at	Baltimore (45,369) 27
20	Kansas City (63,614) 13		Pittsburgh (54,563) 16
34 at	Tampa Bay (65,540)27		Cincinnati (79,253) 7
16	Denver (81,065) 19		Houston (51,514) 14
27 at	Seattle (61,366) 3		N. Y. Jets (78,454) 14
26	Green Bay (75,548) 21		Minnesota (42,202) 28
27	Pittsburgh (79,095) 26		Cincinnati (50,048)24
	PLAYOFF: 12 Oakland		
WON			

LOST 5 **WON 11**

POINTS: 357 OPPONENTS: 310

1980 Ά NDI

AMERICAN CONFERENCE

CENTRAL

WEST

	W	L	т	Pct.	PF	PA		W	L	т	Pct.	PF	PA
CLEVE.	11	5	0	.688	357	310	*S.D.	11	5	0	.688	418	327
#Hou.	11	5	0	.688	295	251	#Oak.	11	5	0	.688	364	306
Pitt.	9	7	0	.563	352	313	K.C.	8	8	0	.500	319	336
Cinc.	6	10	0	.375	244	312	Den.	8	8	0	.500	310	323
							Sea.	4	12	0	.250	291	408

EAST т 0

Pct. PF PA

.688

320 260

W L

11 5

10 6 0 .625 441 325

8 8 0 .500 266 305

7 9 0 .438 355 387

4 12 0 250 302 395

*Buff.

N.E.

Mia

Balt.

N.Y.J.

WILD CARD PLAYOFF

Oakland 27, Houston 7

DIVISIONAL PLAYOFFS

Oakland 14, CLEVELAND 12 San Diego 20, Buffalo 14

AFC TITLE GAME

Oakland 34, San Diego 27

NATIONAL CONFERENCE

CENTRAL

WEST W Pct. 1 т PE PA W L т Pct. PF PA *Minn. 9 Atl. 7 0 .563 317 308 12 4 0 .750 405 272 Det. 9 7 .563 0 334 272 #L.A. 5 11 0 .688 424 289 Chi. 7 9 .438 304 264 S.F. 6 10 0 375 320 415 T.B. 5 10 1 344 231 371 N.O. 1 15 0 .063 291 487 G.B. 5 10 1 .344 271 341

EAST

W L т Pct. PF PA Phil. 12 4 0 .750 384 222 #Dal. 12 4 0 .750 454 311 Wash. .375 6 10 0 261 293 St L 5 11 0 .313 350 299 N.Y.G. 4 12 0 .250 249 425

WILD CARD PLAYOFF

Dallas 34, Los Angeles 13

DIVISIONAL PLAYOFFS

Philadelphia 31, Minnesota 16 Dallas 30, Atlanta 27

NFC TITLE GAME

Philadelphia 26, Dallas 7

SUPER BOWL XV

Oakland 27, Philadelphia 10

*Division Champion. #Wild Card for playoffs.

NOTE: Philadelphia won NFC Eastern title over Dallas on the basis of best net points in division games (plus 84 net points to plus 50). Minnesota won NFC Central title because of a better conference record than Detroit (8-4 to 9-5). Cleveland won AFC Central title because of a better conference record than Houston (8-4 to 7-5). San Diego won AFC Western title over Oakland on the basis of best net points in division games (plus 60 net points to plus 37).

BROWNS' 1981 RIVALS

SAN DIEGO CHARGERS SEPT. 7 AT CLEVELAND 9 P.M.

COACH: Don Coryell, fourth season. 1980 record: 11-5, 418 points to 327. First place AFC West. Defeated Buffalo in AFC division playoff; lost to Oakland for AFC championship.

ALL-TIME SERIES: Chargers, 3-2-1

LAST MET: Dec. 4, 1977 at San Diego. Chargers won, 37-14.

Chargers' 1980 Individual Leaders::

RUSHING: Chuck Muncie (also New Orleans), 175 carries for 827 yards (4.7 avg.) and 6 touchdowns.

PASSING: Dan Fouts, 348 completed of 589 (59.1%) for 4.715 yards and 30 touchdowns.

RECEIVING: Kellen Winslow, 89 for 1,290 yards (14.5 avg.) and 9 touchdowns, NFL leader; John Jefferson, 82 for 1,340 yards (16.3 avg.) and 13 touchdowns: and Charlie Joiner, 71 for 1,132 yards (15.9 avg.) and 4 touchdowns.

SCORING: Rolf Benirschke. 46 extra points and 24 field goals (36 attempts) for 118 points.

PUNTING: Rick Partridge, 60 for 39.1 avg.

PUNT RETURNS: Mike Fuller, 30 for 298 yards (9.9 avg.). KICKOFF RETURNS: Chuck Muncie, 16 for 344 yards

(21.5 avg.)

INTERCEPTIONS: Glen Edwards, 5 for 122 yards (24.4 avg.) and 1 touchdown.

TOP DRAFT PICKS: 1.) James Brooks, RB, Auburn; 2.) Traded; 3.) Irvin Phillips, CB, Arkansas Tech; 4a.) Amos Lawrence, RB, North Carolina; 4b.) Eric Sievers, TE, Maryland.

HOUSTON OILERS SEPT. 13 AT CLEVELAND 1 P.M. Dec. 3 at Houston 8 P.M.

COACH: Ed Biles, first season. 1980 record: 11-5, 295 points to 251. Second place AFC Central. Lost to Oakland in AFC wild card playoff.

ALL-TIME SERIES: Browns, 14-8. 1980 SCORES: Browns lost, 16-7; won, 17-14.

Oilers' 1980 Individual Leaders:

RUSHING: Earl Campbell, 373 carries for 1,934 yards (5.2 avg.), and 13 touchdowns, NFL leader.

Ken Stabler, 293 completed of 457 (64.1%) PASSING: for 3,202 yards and 13 touchdowns. NG: Mike Barber, 59 for 712 yards (12.1 avg.)

RECEIVING: and 5 touchdowns.

SCORING: Toni Fritsch, 26 extra points and 19 field goals (24 attempts) for 83 points.

PUNTING: Cliff Parsley, 67 for 40.7 avg. PUNT RETURNS: Carl Roaches, 47 for 384 yards (8.2 avg.) KICKOFF RETURNS: Carl Roaches, 37 for 746 yards (20.2 avg.).

INTERCEPTIONS: Jack Tatum, 7 for 100 yards (14.3 avg.). TOP DRAFT PICKS: 1.) Traded; 2.)Traded; 3.)Michael Holston, WR, Morgan State; 4.) Nick Eyer, OT, Brigham Young.

CINCINNATI BENGALS Sept. 20 at Cincinnati 1 P.M. 1 P.M. NOV. 29 AT CLEVELAND

COACH: Forrest Gregg, second year, 1980 record: 6-10, 244 points to 312. Fourth place AFC Central.

ALL-TIME SERIES: Browns, 12-10.

1980 SCORES: Browns won, 31-7 and 27-24.

Bengals' 1980 Individual Leaders:

RUSHING: Pete Johnson, 186 carries for 747 yards (4.0 avg.) and 6 touchdowns.

PASSING: Ken Anderson, 166 completed of 275 (60.4%) for 1,778 yards and 6 touchdowns; Jack Thompson 115 of 234 (49.1%) for 1,324 yards and 11 touchdowns.

RECEIVING: Dan Ross, 56 for 724 yards (12.9 avg.) and 4 touchdowns.

SCORING: Ian Sunter, 15 extra points and 11 field goals (20 attempts) for 48 points.

PUNTING: Pat McInally, 83 for 40.8 avg.

PUNT RETURNS: Cleotha Montgomery, 31 for 223 yards (7.2 avg.). KICKOFF RETURNS: Cleotha Montgomery, 44 for 843

yards (19.2 avg.).

INTERCEPTIONS: Louis Breeden, 7 for 91 yards (13.0 avg.).

TOP DRAFT PICKS: 1.) David Verser, WR, Kansas; 2.) Cris Collinsworth, WR, Florida; 3.) John Simmons, DB, Southern Methodist.

ATLANTA FALCONS

SEPT. 27 AT CLEVELAND 1 P.M.

COACH: Leeman Bennett, fifth season. 1980 record: 12-4, 405 points to 272. First place NFC West. Lost to Dallas in NFC division playoff.

ALL-TIME SERIES: Browns, 4-1.

LAST MET: Sept. 17, 1978, at Atlanta. Browns won, 24-16.

Falcons' 1980 Individual Leaders:

RUSHING: William Andrews, 265 carries for 1,308 yards (4.9 avg.) and 4 touchdowns.

PASSING: Steve Bartkowski, 257 completed of 463

(55.5%) for 3,544 yards and 31 touchdowns (most in NFL).

RECEIVING: Alfred Jenkins, 57 for 1,026 yards (18.0 avg.) and 6 touchdowns.

SCORING: Tim Mazzetti, 46 extra points and 19 field goals (27 attempts) for 103 points.

PUNTING: John James, 79 for 39.1 avg.

PUNT RETURNS: Kenny Johnson, 23 for 281 yards (12.2 avg.) NFC leader.

KICKOFF RETURNS: Reggie Smith, 25 for 512 yards (20.5 avg.).

INTERCEPTIONS: AI Richardson, 7 for 139 yards (19.9 avg.).

TOP DRAFT PICKS: 1.) Bobby Butler, CB, Florida State; 2.) Lyman White, LB, Louisiana State; 3.) Scott Woerner, DB, Georgia.

LOS ANGELES RAMS

Oct. 4 at Anaheim 1 P.M.

COACH: Ray Malavasi, fourth season. 1980 record: 11-5, 424 points to 289. Second place NFC West. Lost to Dallas in NFC wild card playoff.

ALL-TIME SERIES: Browns, 8-6.

LAST MET: Nov. 26. 1978 at Cleveland. Browns won, 30-19.

Rams' 1980 Individual Leaders:

RUSHING: Cullen Bryant, 183 carries for 807 yards (4.4 avg.) and 3 touchdowns.

PASSING: Vince Ferragamo, 240 completed of 404 (59.4%) for 3,199 yards and 30 touchdowns.

RECEIVING: Cullen Bryant, 53 for 386 yards (7.3 avg.) and 3 touchdowns.

SCORING: Frank Corral, 51 extra points and 16 field goals (30 attempts) for 99 points.

PUNTING: Frank Corral, 76 for 39.5 avg.

PUNT RETURNS: Leroy Irvin, 42 for 296 yards (7.0 avg.). KICKOFF RETURNS: Drew Hill, 43 for 880 yards (20.5

avg.) and 1 touchdown.

INTERCEPTIONS: Nolan Cromwell, 8 for 140 yards (17.5 avg.) NFC leader.

TOP DRAFT PICKS: 1.) Mel Owens, LB, Michigan; 2.) Jim Collins, LB, Syracuse; 3a) Greg Meisner, DT, Pittsburgh; 3b) Bob Cobb, DE, Arizona.

PITTSBURGH STEELERS

Oct. 11 at Pittsburgh 1 P.M. NOV. 22 AT CLEVELAND 1 P.M.

COACH: Chuck Noll, 13th season. 1980 record: 9-7, 352 points to 313. Third place AFC Central.

ALL-TIME SERIES: Browns, 37-25.

1980 SCORES: Browns won, 27-26; lost, 16-13.

Steelers' 1980 Individual Leaders:

RUSHING: Franco Harris, 208 carries for 789 yards (3.8 avg.) and 4 touchdowns.

PASSING: Terry Bradshaw, 218 completed of 424 (51.4%) for 3,339 yards and 24 touchdowns.

RECEIVING: Lynn Swann, 44 for 710 yards (16.1 avg.) and 7 touchdowns.

SCORING: Matt Bahr, 39 extra points and 19 field goals (28 attempts) for 96 points. PUNTING: Craig Colquitt, 61 for 40.7 avg. PUNT RETURNS: Theo Bell, 34 for 339 yards (10.0 avg.). KICKOFF RETURNS: Frank Pollard, 22 for 494 yards

(22.5 avg.).

INTERCEPTIONS: Donnie Shell, 7 for 135 yards (19.3 avg.). TOP DRAFT PICKS: 1.) Keith Gary, DE, Oklahoma; 2.) Anthony Washington, CB, Fresno State; 3.) Rick

Donnalley, C-G, North Carolina.

NEW ORLEANS SAINTS

OCT. 18 AT CLEVELAND 1 P.M. COACH: O. A. "Bum" Phillips, first season. 1980 record: 1-15,

291 points to 487. Fourth place NFC West.

ALL-TIME SERIES: Browns, 7-0.

LAST MET: Oct. 8, 1978 at New Orleans. Browns won 24-16.

Saints' 1980 Individual Leaders:

RUSHING: Jimmy Rogers, 80 carries for 366 yards (4.6 avg.) and 1 touchdown.

PASSING: Archie Manning, 309 completed out of 509 (60.7%) for 3,716 yards and 23 touchdowns.

RECEIVING: Wes Chandler, 65 for 975 yards (15.0 avg.)

and 6 touchdowns. SCORING: Benny Ricardo, 31 extra points and 10 field goals (17 attempts) for 61 points.

PUNTING: Russell Erxleben, 89 for 39.3 avg.

PUNT RETURNS: Rich Mauti, 11 for 111 yards (10.1 avg.).

KICKOFF RETURNS: Rich Mauti, 31 for 798 yards (25.7 avg.) NFC leader.

INTERCEPTIONS: Tom Myers, 5 for 96 yards (19.2 avg.). TOP DRAFT PICKS: 1.) George Rogers, RB, South Carolina; 2a) Russell Gary, DB, Nebraska; 2b) Ricky Jackson, LB, Pittsburgh; 3.) Frank Warren, DE, Auburn.

BALTIMORE COLTS

OCT. 25 AT CLEVELAND 1 P.M.

COACH: Mike McCormack, second season. 1980 record: 7-9, 355 points to 387. Fourth place AFC East.

ALL-TIME SERIES: Browns, 8-3.

1980 SCORE: Browns won, 28-27.

Colts' 1980 Individual Leaders:

RUSHING: Curtis Dickey, 176 carries for 800 yards (4.5 avg.) and 11 touchdowns. PASSING: Bert Jones, 248 completed of 446 (55.6%)

for 3,134 yards and 23 touchdowns.

RECEIVING: Roger Carr, 61 for 924 yards (15.1 avg.) and 5 touchdowns.

SCORING: Steve Mike-Mayer, 43 extra points and 12 field goals (23 attempts) for 79 points.

PUNTING: Mike Bragg, 82 for 39.1 avg.

PUNT RETURNS: Nesby Glasgow, 23 for 187 yards (8.1 avg.).

KICKOFF RETURNS: Nesby Glasgow, 33 for 743 yards (22.5 avg.).

INTERCEPTIONS: Bruce Laird, 5 for 71 yards (14.2 avg.). TOP DRAFT PICKS: 1a) Randy McMillan, FB, Pittsburgh;

1b) Donnell Thompson, DE, North Carolina; 2.) Traded; 3.) Traded; 4.) Tim Sherwin, TE, Boston College.

BUFFALO BILLS

Nov. 1 at Buffalo 1 P.M.

COACH: Chuck Knox, third season. 1980 record: 11-5, 320 points to 260. First place AFC East. Lost to San Diego in AFC division playoff.

ALL-TIME SERIES: Browns, 3-1.

LAST MET: Oct. 29, 1978 at Cleveland. Browns won, 41-20.

Bills' 1980 Individual Leaders:

RUSHING: Joe Cribbs, 306 carries for 1,185 yards (3.9 avg.) and 11 touchdowns.

PASSING: Joe Ferguson, 251 completed of 439 (57.2%) for 2,805 yards and 20 touchdowns.

RECEIVING: Jerry Butler, 57 for 832 yards (14.6 avg.) and 6 touchdowns.

SCORING: Nick Mike-Mayer, 37 extra points and 13 field goals (23 attempts) for 76 points.

PUNTING: Greg Cater, 73 for 38.7 avg.

PUNT RETURNS: Joe Cribbs, 29 for 154 yards (5.3 avg.).

KICKOFF RETURNS: Terry Miller, 16 for 303 yards (18.9 avg.).

INTERCEPTIONS: Steve Freeman, 7 for 107 yards (15.3 avg.) and 1 touchdown.

TOP DRAFT PICKS: 1.) Booker Moore, FB, Penn State; 2a) Chris Williams, CB, LSU; 2b) Byron Franklin, WR, Auburn.

DENVER BRONCOS

Nov. 8 at Denver 2 P.M.

COACH: Dan Reeves, first season. 1980 record: 8-8, 310 points to 323. Fourth place AFC West. ALL-TIME SERIES: Denver, 5-3.

1980 SCORE; Broncos won, 19-16.

Broncos' 1980 Individual Leaders:

RUSHING: Jim Jensen, 101 carries for 476 yards (4.7 avg.) and 2 touchdowns.

PASSING: Craig Morton, 183 completed of 301 (60.8%) for 2,150 yards and 12 touchdowns.

RECEIVING: Jim Jensen, 49 for 399 yards (7.7 avg.) and 1 touchdown.

SCORING: Fred Steinfort, 32 extra points and 26 field goals (34 attempts) for 110 points.

PUNTING: Luke Prestridge, 70 for 43.9 avg. AFC leader.

PUNT RETURNS: Rick Upchurch, 37 for 353 yards (9.5 avg.).

KICKOFF RETURNS: Larry Brunson, 40 for 923 yards (23.1 avg.).

INTERCEPTIONS: Steve Foley, 4 for 115 yards (28.8 avg.).

TOP DRAFT PICKS: 1.) Dennis Smith, S, Southern California; 2.) Clay Brown, TE, Brigham Young;

3.) Forfeited; 4.) Mark Herrmann, QB, Purdue.

SAN FRANCISCO 49ERS

Nov. 15 at San Francisco 1 P.M.

COACH: Bill Walsh, third season. 1980 record: 6-10, 320 points to 415. Third place NFC West.

ALL-TIME SERIES: Browns, 7-3. LAST MET: Sept. 3, 1978 at Cleveland. Browns won 24-7.

49ers' 1980 Individual Leaders:

RUSHING: Earl Cooper, 171 carries for 720 yards (4.2 avg.) and 5 touchdowns.

PASSING: Joe Montana, 176 completed of 273 (64.5%) for 1,795 yards and 15 touchdowns.

RECEIVING: Earl Cooper, 83 for 567 yards (6.8 avg.) and 4 touchdowns. NFC leader.

SCORING: Ray Wersching, 33 extra points and 15 field goals (19 attempts) for 78 points.

PUNTING: Jim Miller, 77 for 40.9 avg.

PUNT RETURNS: Freddie Solomon, 27 for 298 yards (11.0 avg.).

KICKOFF RETURNS: James Owens, 31 for 726 yards (23.4 avg.) and 1 touchdown.

INTERCEPTIONS: Dwight Hicks, 4 for 73 yards (18.3 avg.).

TOP DRAFT PICKS: 1.) Ronnie Lott, DB, Southern California; 2a) John Harty, DT, Iowa; 2b) Eric Wright, DB, Missouri; 3.) Carlton Williamson, S, Pittsburgh.

NEW YORK JETS

DEC. 12 AT CLEVELAND 12:30 P.M.

COACH: Walt Michaels, fourth season. 1980 record: 4-12, 302 points to 395. Fifth place AFC East.

ALL-TIME SERIES: Browns, 6-0. 1980 SCORE: Browns won, 17-14.

Jets' 1980 Individual Leaders:

RUSHING: Scott Dierking, 156 carries for 567 yards (3.6 avg.) and 6 touchdowns.

PASSING: Richard Todd, 264 completed of 479 (55.1%) for 3,329 yards and 17 touchdowns.

RECEIVING: Bruce Harper, 50 for 634 yards (12.7 avg.) and 3 touchdowns.

SCORING: Pat Leahy, 36 extra points and 14 field goal (22 attempts) for 78 points.

PUNTING: Chuck Ramsey, 73 for 42.4 avg.

PUNT RETURNS: Bruce Harper, 28 for 242 yards (8.6 avg.). KICKOFF RETURNS: Bruce Harper, 49 for 1,070 yards (21.8 avg.).

INTERCEPTIONS: Ken Schroy, 8 for 91 yards (11.4 avg.) and 1 touchdown.

TOP DRAFT PICKS: 1.)Freeman McNeil, RB, UCLA; 2.) Marion Barber, FB, Minnesota; 3.) Ben Rudolph, DE, Long Beach State.

SEATTLE SEAHAWKS

Dec. 20 at Seattle 1 P.M.

COACH: Jack Patera, sixth season. 1980 record: 4-12, 291 points to 408. Fifth place AFC West.

ALL-TIME SERIES: Seahawks, 3-1.

1980 SCORE: Browns won, 27-3.

Seahawks' 1980 Individual Leaders:

RUSHING: Jim Jodat, 155 carries for 632 yards (4.1 avg.) and 5 touchdowns.

PASSING: Jim Zorn, 276 completed of 488 (56.6%) for 3,346 yards and 17 touchdowns.

RECEIVING: Steve Largent, 66 for 1,064 yards (16.1 avg.) and 6 touchdowns.

SCORING: Efren Herrera, 33 extra points and 20 field goals (31 attempts) for 93 points.

PUNTING: Herman Weaver, 67 for 41.8 avg.

PUNT RETURNS: Will Lewis, 41 for 349 yards (8.5 avg.) and 1 touchdown.

KICKOFF RETURNS: Will Lewis, 25 for 585 yards (23.4 avg.).

INTERCEPTIONS: Dave Brown, 6 for 32 yards (5.3 avg.).

TOP DRAFT PICKS: 1.) Ken Easley, DB, UCLA; 2.) David Hughes, FB, Boise State; 3.) Bill Dugan, G, Penn State.

FIRST ROUND DRAFT CHOICES 1950-1981

- 1950 Ken Carpenter, HB,
- **Oregon** State
- 1951 Ken Konz, HB, Louisiana State
- 1952 Bert Rechichar, HB. Tennessee
- 1953 Doug Atkins, DE, Tennessee 1954 Bob Garrett, QB, Stanford (BONUS PICK)
- John Bauer, G, Illinois 1955 Kurt Burris, C, Oklahoma 1956 Preston Carpenter, HB,
- Oklahoma
- 1957 Jim Brown, FB, Syracuse 1958 Jim Shofner, HB, Texas
- Christian
- 1959 Rich Kreitling, WR, Illinois 1960 Jim Houston, DE, Ohio State
- 1961 Bob Crespino, HB, Mississippi
- 1962 Ernie Davis, HB, Syracuse Gary Collins, WR, Maryland 1963 Tom Hutchinson, TE, Kentucky

- 1964 Paul Warfield, WR, Ohio State 1965 Choice traded to San Francisco
- 1966 Milt Morin, TE, Massachusetts

- 1967 Bob Matheson, LB, Duke
- 1968 Marvin Upshaw, DE, Trinity University
- 1969 Ron Johnson, RB, Michigan
- 1970 Mike Phipps, QB, Purdue Bob McKay, T, Texas
- 1971 Clarence Scott, CB, Kansas State
- 1972 Thom Darden, CB, Michigan 1973 Steve Holden, WR, Arizona State; Pete Adams, G, Southern California
- 1974 Choice traded to San Diego
- 1975 Mack Mitchell, DE, Houston
- 1976 Mike Pruitt, RB, Purdue
- 1977 Robert L. Jackson, LB, Texas A&M
- 1978 Clay Matthews, LB, Southern California; Ozzie Newsome, WR, Alabama
- 1979 Willis Adams, WR, Houston
- 1980 Charles White, RB,
- Southern California 1981 Hanford Dixon, CB. Southern Mississippi

BROWNS' DRAFTS — 1950-1981

1950

 Carpenter, Ken (HB) Oregon State; 2a. Sandusky, John (OT/DT) Villanova (choice acquired from Detroit for rights to HB Doak Walker, drafted by Browns in 1949);
 Martin, Jim (OE/OT) Notre Dame; 3. Robinson, Jimmy Joe (HB) Piltsburgh; 4.
 Wilson, Bob "Red" (C/OE) Wisconsin; 5. Phelps, Don "Dopey" (HB) Kentucky; 6.
 Gorgal, Ken (QB) Purdue; 7. Carter, Win (FB) Missouri; 8. Frizzell, Russ (T) Tulsa;
 Duncan, Jim (OE) Wake Forest and Duke; 10. O'Pella, Frank (HB/LB) William & Mary; 11. Plotz, Bob (G) Pittsburgh; 12. Cole, Emerson (FB) Toledo; 13. Wright, Rupe (G) Baylor; 14. Harrington, Packard (C) St. Mary's; 15. Meland, Ted (G) Oregon; 16. King, William "Art" (G) Ball State; 17. McKinney, Hal (G) Missouri Valley;
 Travue, Joe (HB) Louisville; 19. Songin, Ed "Butch" (OB) Boston College; 20.
 Hackney, John (G) Murray State; 21. Vogts, Leroy (OG) Washington U; 22. Dowling, Jim (G) Santa Clara; 23. Moselle, Don (HB) Superior State; 24. Woodland, Jack (HB) Bowling Green; 25. Brasher, Jim (C) Maryland; 26. Toogood, Charley (T) Nebraska; 27. Gray, Dick (HB) Oregon State; 28. Pyle, Billy (HB) Texas; 29. Schnelker, Bob (E) Bowling Green; 30. Massey, Jim (HB) Detroit.

1951

 Konz, Kenny (HB/S) LSU; 2. Curtis, Ernest "Bucky" (OE) Vanderbilt; 3. Helluin, Jerome (T) Tulane; 4a. Oristaglio, Bob (FL) Pennsylvania (choice acquired from San Francisco as payment for E Gordon Soltau); 4b. Smith, Bob (FB) Texas A&M (choice acquired from Green Bay for HB/DB Bill Boedecker); 4c. Donovan, Artie (T) Boston College; 5. Loomis, Ace (B) LaCrosse State; 6. Rogas, Dan (G) Tulane; 7a. Holdash, Irving (C) North Carolina (choice acquired from New York Yankees for John Yonakor); 7b. Michaels, Walt (HB) Washington & Lee; 8a. Clark, Max (HB) Houston (choice acquired from Green Bay for QB Tom O'Malley); 8b. Spinney, Art (E) Boston College; 9a. Toler, Burrel (G) San Francisco (choice acquired from Detroit for E Jim Duncan); 9b. Shula, Don (DB) John Carroll; 10. Gierula, Chet (G) Maryland; 11. Custis, Bernie (B) Syracuse; 12a. Seillers, Milan (HB) Florida State (choice acquired from Detroit Lions for FB Chuck Schroll); 12b. Kirtley, Stew (E) Morehead State; 13. Voskuhl, Bob (C) Georgetown College (Ky.); 14. Cernoch, Rudy (G) California; 20. Crocher, Jack (B) Tulsa; 21. Stone, Ray (E) Texas; 22. Taseff, Carl (FB) John Carroll; 23. Champion, Johnny (HB) SMU; 24. Benner, Wayne (HB) Florida State; 25. Knispel, John (T) LaCrosse State; 26. Williams, Fred (T) Arkansas; 27. Jones, Jack (HB) Livingston State; 28. Williams, Fred (T) Arkansas; 29. Driver, Bill (QB) Florida State; 30. Averno, Sisto (G) Muhlenberg.

1952

1a. Rechichar, Bert (DB) Tennessee (choice acquired from Detroit for E/T Jim Martin); 1b. Agganis, Harry (QB) Boston U.; 2. Hughes, Bill (LB) Michigan State; 3a. Klosterman, Don (QB) Loyola (Calif) (choice acquired from New York Yankees); 3b. Campanella, Joe (DT) Ohio State; 4a. Renfro, Ray (HB) North Texas State; 4b. Costa, Elmer (T) North Carolina State; 5. Jankovich, Keever (E) College of Pacific; 6. Shields, Burrell (DB) John Carroll; 7. Pace, John (T) Mississippi State; 8a. Williams, Stan (E) Baylor (choice acquired from New York Yankees); 8b. Forester, Herschel (G) SMU; 9. Finnell, Bob (B) Xavier; 10. Ribiero, Pat (T) College of Pacific; 11. Logan, Dick (T) Ohio State; 12. Thompson, Roy (B) Florida State; 13. Cosgrove, Tom (C) Maryland; 14. Ruzich, Steve (G) Ohio State; 15. Alpin, Holland (E) Tampa U.; 16a. Neathery, Herb (HB) Illinois (choice acquired from Detroit); 16b. Rowland, Ed (T) Oklahoma; 17. Schatz, Stewart (T) Penn State; 18. Mirchi, Ken (G) Santa Clara; 19a. Talarico, Sam (T/G) Indiana (choice acquired from San Francisco); 19b. Maccioli, Mike (B) Purdue; 20. Brandenberry, Bob (B) Kansas); 21. Calhoun, Dick (DT) Baylor; 22. Johnson, Howard "Corky" (T) Santa Barbara State; 23a. Greene, Don (T) Miami (Ohio); 23b. Robertson, Bobby (HB /P) Indiana; 24. Wren, Lowe "Junior" (B) Missouri; 25. Reddell, Billy (B) Florida; 26. Vernasco, Joe (E) Illinois; 27. Maletxy, Bill (G) Maryland; 28. Pietro, John (G) Brown; 29. Klevay, Walt (B) Ohio State; 30. Saban, John (FB) Xavier.

1953

 Atkins, Doug (DT) Tennessee; 2. Reynolds, Billy (HB) Pittsburgh; 3a. Bruney, Fred (HB) Ohio State; 3b. Donaldson, Gene (G) Kentucky (choice acquired from Detroit Lions for B Robert Smith); 4a. Hietikko, Jim (T) Ohio State (choice acquired from Dallas Texans for QB Don Klosterman); 4b. Tamburo, Dick (C/LB) Michigan State; 5. Van Doren, Bob (E) Southern California; 6. Steinbrunner, Don (C/LB) Washington State; 7. Filipski, Gene (B) Army and Villanova; 8. Massey, Cartton (E) Texas; 9. McNamara, Bob (E) Minnesota; 10. Natali, Elmo (FB) California State Pa); 11. Hilinski, Dick (T) Ohio State; 12. Willhoite, Elmer (G) Southern California; 3. Fiss, Galen (LB) Kanasa; 14. Nagler, Gern (E) Santa Clara; 15. Carson, Johnny (E) Georgia; 16. Kuykendall, Eric (FB) Illinois; 17. Bean, George (B) Ulha; 18. Batten, Dick (T) College of Pacific; 19. Cain, Tom (G) Colorado; 20. Noll, Chuck (T) Dayton; 21. Crockett, Bill (G) Rice; 22. Looper, Byrd (B) Duke; 23. Kent, Ronnie (B) Tulane; 24. Labenda, John (T) Wittenberg; 25. Ellis, Jim (B) Michigan State; 26. Hoag, Charley (B) Kansas; 27. Sisco, Jack (C) Baylor; 28. Verkirk, Ray (T) North Texas State; 29. Hobson, Clell (B) Alabama; 30. Myers, Andy (G) Tennessee.

1954

Bonus Selection: Garrett, Robert (QB) Stanford. 1. Bauer, John (G) Illinois; 2. Hanulak, Chester "Chet" (HB) Maryland; 3. Bassett, Maurice (FB) Langston U.; 4. Hilgenberg, Jerry (C) Iowa; 5. Lucky, William (T) Baylor; 6a. Smith, James (T) Baylor (Choice acquired from Baltimore for C Tom Cosgrove); 6b. Jenkins, Asa (FB) Toledo; 7. Miller, Donald (HB) SMU; 8a. Barbish, William (HB) Tennessee (choice acquired from 49ers for DB Fred Bruney); 8b. Harris, Charles (HB) Georgia; 9. Jones, Thomas (HB) Miami (Ohio); 10a. Goss, Donald (G) SMU (choice acquired from 49ers for T/E Bob Van Doren); 10b. Pagna, Thomas (HB) Miami (Ohio); 11. Schuebel, Max (T) Rice; 12. Bruenich, Thomas (T) Maryland; 13. Cummins, George (LB) Tulane; 14. Head, James (FB) Iowa; 15. Lyssy, Chester (B) Hardin-Simmons: 16. Raidel, Richard (G) Kent State; 17. Chapman, Howard (T) Florida, 18. Wohrman, William (B) South Carolina; 19. Taylor, John (C) Austin; 20. Pierce, Hugh (C) North Carolina State; 21. Baughman, James (G) Illinois; 22. Caudle, Lloyd (B) Duke; 23. Mischak, Robert (E) Army; 24. Grambling, John (OB) South Carolina; 25. Hughes, Thomas (T) VPI; 26. Lundy, Joseph (G) Kansas; 27. Mapp, John (B) VMI; 28. Ver-gara, Vincent (B) Syracuse; 29. Carter, Troy (B) VMI.

1955

1. Burris, Kurt (C/LB) Oklahoma; 2. Renfro, Weldon "Dean" (HB) North Texas State; 3a. Hall, John (DT/LB) lowa (choice acquired from Chicago Bears with B Fred Morrison for B Harry Jagade); 3b. Freeman, Bob (QB) Auburn; 4a. Reynolds, Paul Morrison for B Harry Jagade); 3b. Freeman, Bob (QB) Auburn; 4a. Reynolds, Paul (HB) Notre Dame (choice acquired from Green Bay for T Jerome Helluin); 4b. Pa-lumbo, Sam (DT/LB) Notre Dame; 5. Dandoy, Aramis (HB) USC; 6. Bolden, Leroy (HB) Michigan State; 7. Locklear, Jack (C/LB) Auburn; 8. (Choice traded to Detroit for E Marion Gaskin); 9. Ford, Henry (HB) Pittsburgh; 10. Dillon, Glen (OE) Pitts-burgh; 11. Knebel, Eric (T) SMU; 12. Eaton, Jack (T) New Mexico; 13. Borton, Jack (QB) Ohio State; 14. Robinson, Fred (G) Washington; 15. Smith, Bob (HB) Nebraska; 16. Suchy, Don (C) Iowa; 17. Leonard, Bob (FB) Purdue; 18. Champlin, Steve (T) Oklahoma; 19. Ebert, Tom (E) Kansas State; 20. Proctor, William (T) Florida State; 21. Spinks, Richard (HB) Texas Tech; 22. Stone, Gerald (T) Southeast Louisiana; 23. Greer, James (E) Elizabeth City; 24. Matsock, John (HB) Michigan State; 25. Lindo, Ernie (HB) College of Pacific; 26. Fife, Don (C) Purdue; 27. Baldwin, Bobby (B) Sam Houston State; 28. Tokus, Ed (E) Georgia; 29. Robinson, Tex (HB) Temple; 30. Leachman, Lamar (C) Tennessee. 30. Leachman, Lamar (C) Tennessee.

1956

1. Carpenter, Preston (HB) Arkansas; 2. Kinard, Billy (DB) Mississippi; 3a. Ross, Larry (E) Denver (choice acquired from Chicago with Bears' 6th choice for DT Doug Atkins and OB Ken Gorgal); 3b. Quintan, William (E) Michigan State; 4. Moss, Bob (HB) West Virginia; 5. Clarke, Frank (E) Colorado; 6a. Plunkett, Sherman (E) Mary-land State (choice acquired from Chicago with Bears' 3rd choice for DT Doug At-kins and OB Ken Gorgal); 6b. Wiggin, Paul (T) Stanford; 7. Griffith, Charles (E) USC; Kins and GB Ken Gorgan; ob. Wiggin, Pain (1) standard; 7, Ginnin, Gianes (2) Gov, 8. Hellyer, Len (HB) Marshall; 9. Hecker, Jack (OE) Bowling Green; 10. Rayburn, Ed (T) Rice; 11. Underdunk, William (T) West Virginia; 12. Javernick, Harry (T) Col-orado; 13. Furey, Jim (C) Kansas State; 14. Sidwell, Charles (B) William & Mary; 15. Davis, Willie (G) Grambling; 16. Cooper, Thurlow (E) Maine; 17. West, Ed (QB) North Carolina; 18. Caroli, Harold (EB) Western Beacher; 19. Scheet, John (B) E. 15. Davis, Willie (G) Grambling; 16. Cooper, Thurlow (E) Maine; 17. West, Ed (UB) North Carolina; 18. Carroll, Harold (FB) Western Reserve; 19. Sebest, John (B). E. Kentucky and Pittsburgh; 20. Mobra, Joe (E) Oklahoma; 21. Kapish, Eugene (E) Notre Dame; 22. Brown, Samuel (HB) UCLA; 23. Althouse, Don (E) Syracuse; 24. Hughes, Jim (G) San Jose State; 25. Davenport, Bob (FB) UCLA; 26. Kammerman, Jack (E) Utah; 27. Dwyer, Ed (E) Purdue; 28. Sparks, Oliver (G) Iowa State; 29. Bajtos, John (E) Northwestern and Vanderbilt; 30. Bartholomew, Robert (T) Wake Forest.

1957

1957 1. Brown, Jim (FB) Syracuse; 2. Plum, Milt (OB) Penn State; 3. Walker, George (OB) Arkansas; 4. Camera, Paul (OE) Stanford; 5a. Jordan, Henry (OT) Virginia (choice acquired from Green Bay for HB Chester Lyssy); 5b. Campbell, Milt (HB) Indiana; 6a. Amstutz, Joe (C) Indiana (choice acquired from Green Bay for T George Cum-mins); 6b. Martin, Harley (T) California; 7a. Hickerson, Gene (OT) Mississippi; 7b. Rotunno, Mike (C) Michigan (Chicago Cardinals' choice acquired from N. Y. Giants for B Gene Filipski); 8. Gillis, Dan (C) Rice; 9. Comstock, Don (B) Alabama; 10. Reinhart, Robert (OB) San Jose State; 11. Cummings, William (T) Ohio State; 12. Spitzenberger, Rudy (G) Houston; 13. Sansom, Jerry (E) Auburn; 14. Feller, Don (B) Kansas; 16. Bayuk, John (B) Colorado; 17. Tamburello, Frank (OB) Maryland; 18. Torczon, Laverne (G) Nebraska; 19. Ploen, Kenneth (OB) lowa; 20. Stillwell, Jack (E) North Carolina; 21. Juneau, Curry (E) Mississippi Southern; 22. Winters, Bob (B) Utah State; 23. Frazer, Jim (T) Hampden-Sydney; 24. Napoleon, Allen (B) Stan-ford; 25. Dimitroff, Tom (OB) Miami (Ohio); 26. Bliss, Allen (E) Miami (Ohio); 27. Okulovich, Andy (OB) Ohio State; 28. Cockrell, Gene (T) Hardin-Simmons; 29. Trozzo, William (T) West Virginia; 30. McKerve, Bob (B) Northwestern.

1958

1958 1. Shofner, Jim (DB) TCU; 2. Mitchell, Charles (G) Florida; 3a. (Browns' choice traded to Chicago Bears for OB James Haluska; 3b. Guy, Melvin (T) Duke (choice acquired from Detroit for C Frank Gatski); 4. Ninowski, Jim (OB) Michigan State; 5a. Funston, Farrell (OE) College of Pacific; 5b. Gibbons, Jim (OE) Iowa (choice acquired from Detroit with RB Lew Carpenter for LB Roger Zatkoff); 6. Wulff, James (HB) Michigan State; 7. Mitchell, Bob (HB) Illinois; 8. Lattimore, Bert (E) Duke; 9. Parrish, Bernie (DB) Florida; 10. Russavage, Leo (T) North Carolina; 11. Bowermaster, Russ (OE) Ohio State; 12. Brodhead, Robert (OB) Duke; 13. Williams, Hal (B) Miami (Ohio); 14. Miller, Ken (T) TCU; 15. Hoelscher, Howard (FB) Rice; 16. Cornelison, Jerry (T) SMU; 17. Osborn, Roddy (HB) Fraxs A&N; 18. Johnson, Alvin Peter (T) Idaho; 19. Brown, Ed (G) Arizona; 20. Serleka, Edward (B) Xavier; 21. Mar-tin, William (E) Iowa State; 22. Renn, Robert (HB) Florida State; 23. Verkey, Dan (T) Washington State; 24. O'Connor, Jim (T) Marshall College; 25. Peters, Robert (HB) Baylor; 26. Thompson, Frank (T) Wake Forest; 27. Thelan, Dave (HB) Miami (Ohio); 28. Boykin, William (T) Michigan State; 29. Czapia, Frank (T) Missouri; 30. Svend-sen, Bernard (C) Minnesota. sen, Bernard (C) Minnesota.

1959

1. Kreitling, Rich (DE) Illinois; 2. Schafrath, Dick (OT) Ohio State; 3. O'Brien, Fran-cis (OT) Michigan State; 4a. Prahst, Gary (OE) Michigan (choice acquired from Green Bay for E Len Ford); 4b. Lloyd, Dave (C) Georgia; 5a. Wooten, John (G) Colorado (choice acquired from Detroit for E Jim Gibbons); 5b. LeBeau, Dick (DB) Ohio State; 6a. Prestel, James (T) Idaho (choice acquired from New York for G Bob Mischak); 6b. Denton, Bob (DE) College of Pacific; 7. Miller, Gene (T) Rice; 8a. Ptacek, Robert (QB) Michigan (choice acquired from Chicago Cardinals for C

Don Gillis); 8b. (Choice traded to Green Bay for E Dick Deschaine); 9. Wilson, Kirk (P/K) UCLA; 10. Zeman, Robert (B) Wisconsin; 11. King, Gerald (G) Kent State; 12. (P/K) UCLA; 10. Zeman, Robert (B) Wisconsin; 11. King, Gerald (G) Kent State; 12. Palandrani, Francis (T) North Carolina State; 13. Reese, Ray (LB) Bowling Green; 14. Dubenion, Elbert (HB) Blufton; 15. Salwocki, Tom (C) Pittsburgh; 16. Caleb, Jamie (B) Grambling; 17. Schmittan, Homer (E) Tennessee Tech; 18. Hill, Ed (G) Miami (Ohio); 19. Schroeder, Joe (T) Xavier; 20. McClain, Albert (T) Shaw; 21. Fra-ser, James (G) Wisconsin; 22. Wenzel, Joe (E) Lehigh; 23. Gardner, Jim (T) Duke; 24. Goings, Russ (G) Xavier; 25. Spycholski, Ernie (T) Ohio State; 26. Floyd, Homer (B) Kansas; 27. Baker, Larry (T) Bowling Green; 28. Abodie, Peter (E) Tulane; 29. Nietupolski, Ronald (T) Illinois; 30. Ketchie, Carl (B) Washington State.

1960

1960 1. Houston, Jim (E) Ohio State; 2a. Stephens, Larry (DT) Texas (choice acquired from Pittsburgh with Steelers' 5th choice for E Darrell Brewster); 2b. Gautt, Pren-tice (FB) Oklahoma; 3. Fichtner, Ross (B) Purdue; 4a. Brewer, John (E) Mississippi (choice acquired from Green Bay for HB Robert Freeman); 4b. Marshall, Jim (DT) Ohio State; 5a. Jarus, Bob (FB) Purdue (choice acquired from Green Bay for T Henry Jordan); 5b. (Browns' choice traded to Pittsburgh with E Darrell Brewster for Steelers' 2nd choice); 6. Khayat, Robert (G) Mississippi; 7. Anderson, Taz (FB) Georgia Tech; 8. White, Bob (B) Ohio State; 9. Burford, Chris (E) Stanford; 10. Washington, Clyde (HB) Purdue; 11. Franklin, Bob (OB) Mississippi; 12. Mostardo, Rich (B) Kent State; 13. Grecni, Rich (C) Ohio L; 14. Dumbauld, Bill (T) West Vir-ginia; 15. Watkins, Thomas (HB) Iowa State; 16. Waldon, James (OB) Wyoming; 17. Coleman, Lovell (B) Western Michigan; 18. Hanton, Jack (B) Pennsylvania; 19. Campbell, Jack (E) Toledo; 20. Nelson, Bob (C) Wisconsin.

1961

1. (Browns' choice traded to Dallas for T Paul Dickson and Dallas' 1st draft choice in 1962); 2. Nutting, Edward (T) Georgia Tech; 3a. Crespino, Robert (E) Mississippi (choice acquired from Detroit with LB Robert Long for QB Jim Ninowski); 3b. (choice acquired from Detroit with LB Robert Long for QB Jim Ninowski); 3b. (Browns' choice traded to Los Angeles for T Gene Selawski); 4. Brown, John (T) Syracuse; 5. Lucci, Mike (C) Tennessee; 6a. Parker, Frank (T) Oklahoma State (choice acquired from Detroit for T William McClung); 6b. (Browns' choice traded to St. Louis for E Don Fleming); 7. Powell, Preston (B) Grambling; 8a. Frongillo, John (T) Baylor; 8b. Cox, Fred (HB) Pittsburgh (choice acquired from Green Bay for FB Robert Jarus); 9. Gibbs, Jake (QB) Mississippi; 10a. Wolff, Wayne (G) Wake Forest (choice acquired from Washington for HB Jim Wulff); 10b. Ericson, Ken (E) Syracuse; 11. Gault, Billy (B) TCU; 12. Lage, Richard (E) Lenoir-Rhyne; 13. Wilson, Jack (B) Duke; 14. Lohman, Phil (C) Oklahoma; 15. Taylor, Charles (B) Missispipi; 16. Shoals, Roger (T) Maryland; 17. Bird, Calvin (B) Kentucky; 18. Morris, Ed (T) Indiana; 19. Minihane, Robert (G) Boston U.; 20. Baker, Charles (T) Tennessee.

1962

1a. Collins, Gary (E) Maryland (choice acquired from Dallas along with T Paul Dick-son for Browns' first choice in 1961); 1b. Jackson, Leroy (B) Western Illinois; (rights to Jackson traded to Washington for Redskins' rights to Ernie Davis); 2a. Hinton, Charles (T) North Carolina College (choice acquired from Minnesota for T Jim Prestel, RB Jamie Caleb, and Vikings' #11 choice in 1962; 2b. Stephens, Sandy (QB) Minnesota; 3a. (Browns' choice traded to Dallas for G Duane Putnam); 3b. Furman, John (QB) Texas Western (choice acquired from Green Bay for QB John Roach); 4. Sczurek, Stan (G) Purdue; 5. Rivera, Henry (HB) Oregon State; 6. Tidmore, Sam (E) Ohio State; 7. Havlicek, John (E) Ohio State; 8. (Browns' choice traded to Detroit for DT Erroll Linden); 9. Dickerson, Charles (T) Illinois; 10a. Goer-litz, Gerald (C) Northern Michigan (choice acquired from Minnesota for T Robert Denton); 10b. White, Albert (B) Capital; 11a. Myers, Ronnie (E) Villanova (choice acquired from Minnesota along with #2 choice in 1962 for T Jim Prestel and RB Jamie Caleb); 11b. McNeil, Clifton (E) Grambling; 12. Stute, Ted (E) Ohio University; 13. Gardner, Frank (T) North Carolina College; 14. Shorter, Jim (B) Detroit; 15. Goosby, Tom (G) Baldwin-Wallace; 16. Biodrowski, Dennis (E) Memphis State; 17. Harlan, Herbert (E) Baylor; 18. Bishop, Sonny (G) Fresno State; 19. Anabo, John (QB) Fresno State; 20. Flatley, Paul (B) Northwestern.

1963

1. Hutchinson, Tom (E) Kentucky; 2. Kanicki, Jim (T) Michigan State; 3. (Browns' choice traded to Los Angeles with DT Larry Stephens and Browns' 6th choice for choice traded to Los Angeles with DT Larry Stephens and Browns' 6th choice for QB Frank Ryan and HB Tom Wilson); 4. Munsey, Bill (B) Minnesota; 5a. (Browns' choice traded to Pittsburgh for RB Charley Scales); 5b. Baker, Frank (B) Toledo (choice acquired from Detroit with RB Howard Cassady and DE Bill Glass for RB Tom Watkins and DE Dave Lloyd); 6a. Borghetti, Ernest (T) Pittsburgh (choice ac-quired from Minnesota for DB Tom Franckhouser, OT Erroll Linden, WR Charlie Ferguson and K Fred Cox); 6b. Bloom, Tom (B) Purdue (Philadelphia's choice awarded to Cleveland for improper waiver procedure involving Howard Cassady); 6c. (Browns' choice traded to Los Angeles with DT Larry Stephens and Browns' 3rd choice for QB Frank Ryan and HB Tom Wilson); 7. (Browns' choice traded to Green Ray for RB Fraik Ryan and HB Tom Wilson); 7. (Browns' choice traded to A stepheney. Watker (EF) Syracuse: 9. Raimey. Dave 3rd choice for QB Frank Hyan and HB form Wilson; 7. (Browns' choice traded to Green Bay for RB Ernie Green); 8. Sweeney, Walter (E) Syracuse; 9. Raimey, Dave (B) Michigan; 10. Bobbitt, Jim (G) Michigan State; 11. Graham, Art (WR) Boston College; 12. Infante, Lindy (B) Florida; 13. Katterhenrich, Dave (B) Ohio State; 14. Faulkner, Staley (T) Texas; 15. Reade, Lynn (T) USC; 16. Kelly, Richard (OG) Geor-gia; 17. Anderson, Richard (E) Penn State; 18. Garvin, Bobby (T) Mississippi State; 19. Sherman, Gary (LB) Bowling Green; 20. Shaw, Steve (B) Vanderbilt.

1964

1. Warfield, Paul (WR) Ohio State; 2. Truax, Bill (DE) LSU; 3. (Browns' choice traded to Dallas for DT Ken Frost [choice later traded to Los Angeles by Cowboys]); 4. Shackelford, Don (T) U. of Pacific; 5. Klein, Richard (T) Wichita; 6. (Browns' choice traded to Dallas for G Andy Cvercko); 7. Odom, Sammy (LB) Northwest Louisiana; 8. Kelly, Leroy (HB) Morgan State; 9. Briscoe, John (LB) Arizona; 10a. Van Raaphorst, Richard (K) Ohio State; 10b. Robinson, Bobby (G) Mississippi (Pittsburgh's choice acquired from Minnesota for RB Tom Wilson); 11. Versprille, Edward (FB) Alabama; 12. Mitchell, Ed (T) Southern U.; 13. Meehan, Bob (G) Syracuse; 14. Sieg, Terry (HB) Virginia; 15. Houtman, John (T) Michigan; 16. Williams, Sidney (E) Southern U.; 17. Bartolameolli, Larry (T) Western Michigan; 18. Lewis, Sherman (HB) Michigan State; 19. Higgins, Jim (G) Xavier; 20. Archer, Dave (T) Syracuse.

1965

1. (Browns' choice traded to San Francisco for G Ted Connolly); 2a. Garcia, James (T) Purdue (choice acquired from Chicago along with DB Lowell Caylor and Bears' 3rd choice for TE Rich Kreitling); 2b. Bussell, Gerry (HB) Georgia Tech (choice acquired from Los Angeles for TE Bill Truax); 2c. Johnson, Walter (DT) Los Ange-les State; 3a. Scott, Robert "Bo" (HB) Ohio State (choice acquired from Chicago along with Bears' and choice and DB Lowell Caylor for TE Rich Kreitling); 3b, Ma-ples, Bob (C) Baylor; 4. (Browns' choice traded to Minnesota for DT Mike Bundra); ples, Bob (C) Baylor, 4. (Browns' choice traded to Minnesota for DT Mike Bundra); 5. Irwin, Bill (T) Mississippi; 6a. Simkus, Arnold (T) Michigan (choice acquired from San Francisco for C Frank Morze); 6b. Aldredge, Corwyn (E) Northwest Louisiana; 7. Lindsey, Dale (LB) Western Kentucky; 8. Howell, Mike (DB) Grambling; 9. Lane, Gary (OB) Missouri; 10. Screen, Pat (OB) LSU; 11. Cordill, Olie (HB) Memphis State; 12. Canale, Justin (G) Mississippi State; 13. Pickett, Henry (HB) Baylor; 14. Simrell, Dan (OB) Toledo; 15. Gagner, Larry (T) Florida; 16. Anthony, Mel (FB) Michigan; 17. Boyette, John (T) Clemson; 18. Arrington, Dick (G) Notre Dame; 19. Orazen, Ed (G) Ohio State; 20. Goldberg, Frank (LB) Central Michigan.

1966

1. Morin, Milt (TE) Massachusetts; 2. Norton, Rick (QB) Kentucky; 3. (Browns' choice traded to N. Y. Giants for DB Erich Barnes; choice later traded to Green Bay); 4. Duranko, Pete (DE) Notre Dame; 5a. Schultz, Randy (FB) Iowa State Teach-Bay): 4. Duranko, Pete (DE) Notre Dame; 5a. Schultz, Randy (FB) lowa State Teach-ers (choice acquired from Detroit for OT Roger Shoals; 5b. Fulford, Dan (E) Au-burn; 6a. Battle, James (DE) Southern U. (choice acquired from N. Y. Giants for DT Mike Bundra); 6b. Hoaglin, Fred (C) Pittsburgh; 7. Carter, Leroy (FL) Grambling; 8. Talaga, Tom (OT) Notre Dame; 9. Gregory, Jack (DE) Chattanooga; 10. Ledbet-ter, Monty (FL) Northwest Louisiana State; 11. Fire, Tony (DT) Bowling Green; 12. Czap, Rich (T) Nebraska; 13. Boudreaux, James (DT) Louisiana Tech; 14. Lammons, Pate (E) Tovace; 15. Ellis, Boh (DB) Mascachusette; 16. Ray, David (OB) Alebarror. Pete (FL) Texas; 15. Ellis, Bob (DB) Massachusetts; 16. Ray, David (DB) Alabama; 17. Modzelewski, Gene (T) New Mexico State; 18. Harraway, Charlie (FB) San Jose State; 19. Singer, Karl (DT) Purdue; 20. Petro, Joe (DB) Temple.

1967

1. Matheson, Bob (LB) Duke; 2. Conjar, Larry (FB) Notre Dame; 3a. Cockroft, Don (K/P) Adams State (choice acquired from N. Y. Giants for DE Jim Garcia); 3b. Bar-ney, Eppie (WR) Iowa State; 4a. Ward, Carl (HB) Michigan (choice acquired from ney, Eppie (WR) Iowa State; 4a. Ward, Carl (HB) Michigan (choice acquired from Atlanta for RB Charley Scales); 4b. Taffoni, Joe (DT) Tennessee Martin; 5. (Browns' choice traded to Dallas for G Joe Bob Isbell); 6. DeMarie, John (C) LSU; 7. House, Bill (DT) Youngstown; 8. Devrow, Bill (DB) Southern Mississippi; 9. Dowdy, Cecil (LB) Alabama; 10. Copeland, James (G) Virginia; 11. Sabatino, Bill (DE) Colorado; 12. Fowler, Charles (OT) Houston; 13. Andrews, Bill (LB) Southeast Louisiana; 14. Rogers, Floyd (DT) Clemson; 15. Williamson, Dennis (DB) Whitewater State; 16. Williams, Don (WR) Akron; 17. Davis, Ben (HB) Defiance.

1968

1968 1. Upshaw, Marvin (DE) Trinity (Tex.); 2. Garlington, John (LB) LSU; 3a. Olszewski, Harry (G) Clemson (choice acquired from Pittsburgh for OT John Brown and Steel-ers' 10th-round choice in 1968); 3b. Morrison, Reece (HB) Southwest Texas State (choice acquired from Washington along with QB Dick Shiner for QB Jim Ninow-ski); 3c. (Browns' choice traded to Los Angeles for DB George Youngblood); 4. Meylan, Wayne (LB) Nebraska; 5a. Wempe, Mike (OT) Missouri; 5b. Jackson, Jackle (DB) Clemson (choice acquired from Baltimore for punter David Lee); 6a. James, Nathan (DB) Florida A&M (choice acquired from N.Y. Giants for LB Vince Cos-tello); 6b. (Browns' choice traded to Philadelphia for TE Ron Duncan); 7. Brady, Dale (HB) Memphis State; 8. Schoen, Tom (DB) Notre Dame; 9. Porter, David (DT) Michigan; 10a. Greer, James (DE) S. F. Austin (choice acquired from Pittsburgh along with Steelers' #3 choice in 1968 for OT John Brown); 10b. Mitchell, Alvin (DB) Morgan State; 11. Alcorn, Jim (QB) Clarion State; 12. Beutler, Tom (LB) Tom (Bd) Georgia; 14. Whipps, Edgar (FB) Jackson State; 15. Baxter, Bob (FL) Memphis State; 16. Sievert, Richard (DE) River Falls (Wis.); 17. McDuffie, Wayne (C) Florida State: **1969**

1969

Johnson, Ron (FB) Michigan; 2. (Browns' choice traded to Washington for DE Ron Snidow); 3a. Jenkins, AI (G) Tulsa (choice acquired from Philadelphia for RB Larry Conjar); 3b. Glass, Charles "Chip" (TE) Florida State; 4. Summers, Fred (DB) Wake Forest; 5. Hooker, Fair (FL) Arizona State; 6a. Adams, Larry (DT) Texas Christian (choice acquired from N. Y. Giants for QB Gary Lane); 6b. Righetti, Joe (DT) Waynesburg; 7. Sumner, Walt (DB) Florida State; 8. Reynolds, Chuck (C) Tulsa; 9. Kamzelski, Ron (DT) Minnesota; 10. Shelly, Greg (G) Virginia; 11. Jones, Dave (FL) Kansas State; 12. Davis, Dick (HB) Nebraska; 13. Boutwell, Tom (QB) Southern Mississippi; 14. Smaha, Jiggy (DT) Georgia; 15. Stevenson, Joel (TE) Georgia Tech; 16. Lowe, James (FL) Tuskegee; 17. Oliver, Bob (DE) Abilene Christian.

1970

1a. Phipps, Mike (QB) Purdue (choice acquired from Miami for WR Paul Warfield); 1a. Phipps, Mike (OB) Purdue (choice acquired from Miami for WR Paul Warfield); 1b. McKay, Bob (T) Texas; 2a. Jones, Joe (DE) Tennessee State (choice acquired from New Orleans for LB John Brewer); 2b. Sherk, Jerry (DT) Oklahoma State; 3. (Browns' choice traded to Dallas for OB Jerry Rhome); 4. Stevenson, Rickey (CB) Arizona; 5. Engel, Steve (HB) Colorado; 6. Cilek, Mike (OB) Iowa; 7. Wycinski, Craig (G) Michigan State; 8. Davidson, Honester (S) Bowling Green; 9. Brown, Geotf (LB) Pittsburgh; 10. Yanchar, Bill (DT) Purdue; 11. Benner, Gene (WR) Maine; 12. San-ders, Jerry (K) Texas Tech; 13. Roberts, Larry (HB) Central Missouri; 14. Tharpe, Jim (LB) Lincoln (Mo.); 15. Homoly, Guy (CB) Illinois State; 16. Redebaugh, John (TE/K) Bermidji State; 17. Tabb, Charles (TE/RB) McMurray.

1. Scott, Clarence (CB) Kansas State; 2. Cornell, Robert "Bo" (HB) Washington; Scott, Clarence (CB) Kansas State; 2. Cornell, Robert "Bo" (HB) Washington;
 3a. Staroba, Paul (WR) Michigan; 3b. Hall, Charles (LB) Houston (choice acquired from Kansas City for DE Marvin Upshaw); 4. Pena, Robert "Bubba" (G) Massachu-setts; 5. Brown, Stanley (WR) Purdue; 6a. Dieken, Doug (T) Illinois (choice acquired from Chicago for WR Eppie Barney); 6b. Dixon, Jay (DE) Boston U.; 7. Jacobs, Bob (K) Wyoming; 8. Zelina, Larry (HB) Ohio State; 9. Levels, Wilmur (S) North Texas State; 10. Casteel, Steve (LB) Oklahoma; 11. Sikich, Mike (G) Northwestern; 12. Blanchard, Felix "Tony" (TE) North Carolina; 13. Jamula, Thad (T) Lehigh; 14. King-rea, Rick (LB) Tulane; 15. Green, William "Bill" (CB) Western Kentucky; 16. Smith, David (WR) Mississippi State; 17. Dillon, Leo (C) Dayton.

1972

1. Darden, Thom (DB) Michigan; 2a. Brooks, Clifford (DB) Tennessee State; 2b. Sims, Lester (DE) Alabama (choice acquired from Miami for LB Bob Matheson); 3. (Browns' choice traded to L. A. Rams with G Joe Taffoni for T Mitch Johnson and Minnesota's 5th choice in 1972); 4. (Browns' choice traded to Kansas City along with Browns' 3rd choice in 1973 for WR Frank Pitts); 5a. Hunt, George (K) Tennes see; 5b. Kucera, Greg (HB) North Colorado (Minnesota's choice from Los Angeles see; 5b. Kucera, Greg (HB) North Colorado (Minnesota's choice from Los Angeles with T Mitch Johnson for G Joe Taffoni and Browns' 3rd choice in 1972); 6. Forey, Leonard (G) Texas A&M; 7. Wesley, Don (OT) Maryland State; 8. McKinnis, Hugh (HB) Arizona State; 9a. McKee, Larry (G) Arizona; 9b. LeFear, Billy (WR/RB) Hen-derson (Ark.) (choice acquired from Baltimore for LB Tom Beutler); 10. Mosier, Harrobell (DT) Nethward Oklahama, 11. Long Med (JB) Fiolder, 12. Chompan Herschell (DT) Northwest Oklahoma; 11. Long, Mel (LB) Toledo; 12. Chapman, Herschell (DT) Northwest Oklahoma; 11. Long, Mel (LB) Toledo; 12. Chapman, Bernard (DB) Texas-El Paso; 13. Sipe, Brian (OB) San Diego State; 14. Stewart, Ed (G) East Central Oklahoma; 15. McCullar, Jewell (LB) Chico State; 16. Wakefield, Richard (WR) Ohio State; 17. Portz, William (DB) Sterling (Kansas).

1973

1973 1a. Holden, Steve (WR) Arizona State (choice acquired from N. Y. Giants along with New England's 2nd choice for DE Jack Gregory and CB Freddie Summers); 1b. Adams, Pete (G) USC; 2a. Pruitt, Greg (HB) Oklahoma (New England's choice from New York with Giants' 1st choice for DE Jack Gregory and CB Freddie Sum-mers); 2b. Steinke, Jim (DB) Northwest Texas; 3a. Crum, Bob (DE) Arizona (Kansas City's choice acquired from Baltimore for C Fred Hoaglin); 3b. (Browns' choice traded to Kansas City along with Browns' 4th choice in 1972 for WR Frank Pitts); 4a. Dorris, Andy (LB) New Mexico State (Cincinnati's choice from Baltimore for K George Hunt); 4b. Mattingly, Randy (QB) Evansville; 5, (Browns' choice traded to San Diego for DT George Wright); 6. Green, Van (DB) Shaw (N.C.); 7. (Browns' choice traded to Miami for C Bob DeMarco); 8. (Browns' choice traded to Detroit for DT Jerry Rush); 9. Wester, Curtis (G) East Texas State; 10. Humphrey, Tom (T) Abilene Christian; 11. Barisich, Carl (DT) Princeton; 12. Simmons, Stan (TE) Lewis and Clark; 13. Romaniszyn, Jim (LB) Edinboro State; 14. Popelka, Robert (DB) and Clark; 13. Romaniszyn, Jim (LB) Edinboro State; 14. Popelka, Robert (DB) Southern Methodist; 15. Sullivan, Dave (WR) Virginia; 16. Greenfield, George (HB) Murray State; 17. McClowry, Robert (C) Michigan State.

1974

(Browns' choice traded to San Diego along with Browns' 2nd choice in 1975 for 1. (Browns' choice traded to San Diego along with Browns' 2nd choice in 1975 for LB Bob Babich and Chargers' 4th choice in 1975); 2. Corbett, Billy (OT) Johnson C. Smith; 3. (Browns' choice traded to Denver for OB Don Horn [also 6th choice in 1974)]; 4. (Browns' choice traded to Oakland for WR Gloster Richardson); 5. Ilgenfritz, Mark (DE) Vanderbilt; 6a. Pritchett, Billy (FB) West Texas State; 6b. (Browns' choice traded to Denver for OB Don Horn [also 3th choice in 1974)]; 7. Herrick, Bob (WR) Purdue (choice acquired from St. Louis for LB Andy Dorris); 7b. Sullivan, Gerry (C/OT) Illinois; 8a. (Browns' choice traded to Washington with T Mitch Johnson for New Orleans' 3rd choice in 1973); 8b. Brown, Eddie (DB) Tennessee (choice acquired from Buffalo for LB Rick Kingrea); 9. Scott, Dan (G) Ohio State: 10a. Puestow Mike (WR) North Dakota State (choice acquired from Chicago) nessee (cnoice acquired from Buffalo for LB Rick Kingrea); 9, Scott, Dan (G) Ohio State; 10a. Puestow, Mike (WR) North Dakota State (choice acquired from Chicago for QB Randy Mattingly); 10b. (Browns' choice traded to Buffalo for TE Jan White); 11. Gooden, Tom (K) Harding; 12. McNeil, Ron (DE) North Carolina Central; 13. Selfert, Mike (DE) Wisconsin; 14. Hunt, Bob (HB) Heidelberg; 15. Terrell, Ransom (LB) Arizona; 16. Anderson, Preston (DB) Rice; 17. Buchanan, Carlton (DT) South-west Oklahoma State.

1975

1. Mitchell, Mack (DE) Houston; 2. (Browns' choice traded to San Diego with Browns' 1st choice in 1974 for LB Bob Babich and Chargers' 4th choice in 1975); 3. Roan, Oscar (TE) Southern Methodist; 4a. Peters, Tony (DB) Oklahoma; 4b. (San Diego's choice acquired with LB Bob Babich traded to New England for WR Reggie Rucker); 5a. Zimba, John (DE) Villanova; 5b. Cope, Jim (LB) Ohio State (choice acquired from Detroit for CB Ben Davis); 6a. (Browns' choice traded to (choice acquired from Detroit for CB Ben Davis); 6a. (Browns' choice traded to San Diego for TE James Thaxton); 6b. Miller, Charles (DB) West Virginia (choice acquired from Washington for WR Paul Staroba); 6c. Hynoski, Henry (HB) Temple (choice acquired from Oakland for WR Frank Pitts); 7. Wang, Merle (OT) Texas Christian; 8. Santini, Barry (TE) Purdue; 9a. Poole, Larry (HB) Kent State; 9b. Hogan, Floyd (DB) Arkansas (choice acquired from Kansas City for DE Bob Briggs); 10. Lewis, Stan (DE) Wayne (Nebraska); 11. Marinelli, Tom (G) Boston College; 12. Ambrose, Dick (LB) Virginia; 13. Armstead, Willie (WR) Utah; 14. Barrett, Tim (HB) John Carroll; 15. Moore, Willie (DT) Johnson C. Smith; 16. McKay, J. K. (WR) USC; 17. Graf, Dave (LB) Penn State.

1976

1. Pruitt, Mike (HB) Purdue; 2. (Browns' choice traded to Oakland for LB Gerald Irons and Raiders' 9th choice in 1976); 3. Logan, Dave (WR/TE) Colorado; 4a. Swick, Gene (OB) Toledo (New England's choice acquired from Philadelphia in trade for CB Clifford Brooks); 4b. St. Clair, Mike (DE) Grambling; 5. Sheppard, Henry (OT) Southern Methodist; 6. (Browns' choice traded to Chicago for Glen Holloway); 7. Cassidy, Steve (DT) Louisiana State; 8. (Browns' choice traded to Buffalo for S Neal Craig); 9a. Reed, James (HB) Mississippi; 9b. Nagel, Craig (OB) Purdue (choice acquired from Oakland with LB Gerald Irons for Browns' second draft choice in 1976); 10. Kleber, Doug (OT) Illinois; 11. Celek, Chuck (DE) Kent

State; 12. (Browns' choice traded to Houston for WR Willie Miller); 13. Murray, Brian (OT) Arizona; 14. Smalzer, Joe (TE) Illinois; 15. Philyow, Luther (DB) Loyola (Calif.); 16. Lorenzen, Chris (DT) Arizona State; 17. Fleming, Tom (WR) Dartmouth.

1977

 Jackson, Robert (LB) Texas A&M; 2. Skladany, Tom (P/K) Ohio State (negotiating rights later traded to Detroit for Lions' 3rd choice in 1978 and 7th choice in 1979); 3. (Browns' choice traded to Buffalo with 6th choice for DT Earl Edwards); 4a. Davis, Oliver (DB) Tennessee State; 4b. Sims, Robert "Mickey" (DT) South Carolina State (Baltimore's choice acquired from Chicago for QB Mike Phipps); 5. (Browns' choice traded to San Diego for DE Ron East); 6. (Browns' choice traded to Buffalo with 3rd choice for DT Earl Edwards); 7a. Randle, Ken (WR) USC (choice acquired from Atlanta for DE Ron East); 7b. Smith, Blane (TE) Purdue; 7c. Lingenfelter, Bob (OT) Nebraska (choice acquired from St. Louis for S Neal Craig); 8. Armstrong, Bill (DB) Wake Forest; 9. Brown, Daryl (KR) Tufts; 10. Burkett, Tom (T) North Carolina; 11. Nash, Charles (WR) Arizona; 12. Tierney, Leo (C) Georgia Tech.

1978

1a. Matthews, Clay (LB) USC; 1b. Newsome, Ozzle (WR) Alabama (choice acquired from Los Angeles along with Washington's 4th choice for Chicago's 1st choice obtained for QB Mike Phipps); 2. Evans, Johnny (P/QB) North Carolina State; 3a. Collins, Larry (HB) Fxas A&I (choice acquired from Detroit along with Lions' 7th choice in 1979 for rights to P Tom Skladany); 3b. Miller, Mark (QB) Bowling Green; 4a. (Browns' choice to Miami along with 7th choice as compensation for signing WR Paul Warfield); 4b. Pullara, Pete (G) Chattanooga (Washington's choice acquired from Los Angeles with Rams' 1st choice for Browns' 1st choice); 5. Wright, Keith (FL) Memphis State; 6. Pitts, AI (C) Michigan State; 7. (Browns' choice to Miami along with 4th choice as compensation for signing WR Paul Warfield); 8. Turnbow, Jess (DT) Tennessee; 9. Kramer, Jon (OG) Baylor; 10. Watson, Brent (OT) Cailfornia.

1979

1a. (Browns' choice traded to San Diego for Chargers' 1st- and 2nd-round choices in 1979 draft); 1b. Adams, Willis (WR) Houston (choice acquired from San Diego along with Chargers' 2nd-round pick for Browns' 1st-round choice); 2a. Johnson, Lawrence (CB) Wisconsin; 2b. Claphan, Sam (OT) Oklahoma (choice acquired from San Diego along with Chargers' 1st-round choice for Browns' 1st-round selection); 3. Ramey, James (DE) Kentucky; 4. Miller, Matt (OT) Colorado; 5a. (Browns' choice traded to Los Angeles along with TE Oscar Roan for Rams' 5th- and 8th-round picks), 5b. Dimler, Rich (DT) USC (choice acquired from Washington through Los Angeles along with Rams' 6th-round pick for TE Oscar Roan and Browns' 5th-round choice); 6a. Burrell, Clinton (DB) Louisiana State; 6b. Ronan, Jim (DT) Minnesota (choice acquired from Los Angeles along with Rams' 5th-round choice); 7a. (Detroit's choice, acquired from Tom Skladany; later traded to Oakland along with Browns' 12th-round pick for Te Ras RaM Roms' 12th-round selections); 7b. (Browns' choice traded to Philadel phila for RB Tom Sullivan); 7c. Risien, Cody (OT) Texas A&M (choice acquired from Oakland along with Raiders' 9th-round selection); 8. Perkov, Kent (DE) San Diego State; 9th-Round Jong With Raiders' 7th-round selection; 10. Smith, John (WR) Tennessee State; 11. Poeschi, Randy (DE) Nebraska; 12a. Methvin, DeWitt (C) Tulane (choice acquired from Washington in trade for DE Joe Jones); 12b. (Browns' choice traded to Oakland along with Raiders' 7th-round selection; 10. Smith, John (WR) Tennessee State; 11. Poeschi, Randy (DE) Nebraska; 12a. Methvin, DeWitt (C) Tulane (choice acquired for Washington in trade for DE Joe Jones); 12b. (Browns' choice traded to Oakland along with Raiders' 7th-round selections).

1980

1. (Browns' 1st and New England's 6th choice traded to Los Angeles for Rams' 1st and 4th choices plus San Diego's 2nd and Green Bay's 5th); 1. White, Charles (RB) USC (choice acquired from Los Angeles); 2a. (Browns' choice to Denver for DE Lyle Alzado); 2b. Crosby, Cleveland (DE) Arizona (choice acquired from San Diego through LosAngeles); 3. Odom, Cliff (LB) Texas-Arlington; 4a. Crews, Ron (DE) Nevada-Las Vegas; 4b. McDonald, Paul (QB) USC (choice acquired from Los Angeles); 5a. Franks, Elvis (DE) Morgan State (choice acquired from Green Bay through Los Angeles); 5b. (Browns' choice to Oakland for G George Buehler; 6. (Browns' choice to San Diego for RB Ricky Anderson); 7. (Browns' choice to New York Giants for DE Jack Gregory); 8. Copeland, Jeff (LB) Texas Tech; 9. Dewalt, Roy (RB) Texas-Arlington; 10. Fidel, Kevin (C) San Diego; 11. Sales, Roland (RB) Arkansas; 12. Jackson, Marcus (DT) Purdue.

1981

1. Dixon, Hanford (CB) Southern Mississippi; 2. (Browns' choice traded to Buffalo for G Joe DeLamielleure); 3. (Browns' choice traded to Denver for DE Lyle Alzado); 4. Robinson, Mike (DE) Arizona (choice acquired from Washington for S Tony Peters); (Browns' choice traded to San Diego for LB Done Goode); 5. Cox, Steve (P-K) Arkansas; 6. Simmons, Ron (DT) Florida State; 7. Johnson, Eddie (LB) Louis-ville; 8. Browns' choice traded to New York Jets for DE Marshall Harris); 9. Schleusener, Randy (G) Nebraska; 10. (Washington's 10th round pick for S Tony Peters and New England Patriots' 10th round pick for Ernie Price traded to Washington for Washington's eighth round choice in 1982); Prater, Dean (DT) Oklahoma State; 11. Friday, Larry (S) Mississippi State; 12. McGill, Kevin (T) Oregon.

ALL-TIME BROWNS' SCORING (NFL)

	TD	PAT	FG	TOT.		-/		-	
Groza	1	641	234	1.349	C Castl	TD	PAT	FG	TOT.
Cockroft		432	216	1,080	C. Scott K. Wright	33			18 18
J. Brown	126			756	W. Johnson	2			*14
Kelly G. Collins	90 70			540 420	Noll	2			•14
					Barney	2			12
Renfro Warfield	55 53			330	Costello	2			12
G. Pruitt	39			318 234	Crespino B. Duncan	2			12
B. Mitchell	38			228	B. Glass	2			12 12
E. Green	35			210	V. Green	2			12
Graham	34			204	Grigg		9	1	12
Lavelli	33			198	C. Hall	2			12
W. Jones Rucker	32 31			192 188	Hutchinson	2			12
B. Scott	24			144	H. Jones Michaels	22			12 12
M. Pruitt	23			138					
Brewster	19			114	Moriarty Taseff	22			12 12
K. Carpenter	17			102	Wiggin	2			12
Hill	16			96	Gain	1		1	9
Logan	16			96	Ford	1			•8
Morin	16			96	Wren	1			*8
Newsome Pitts	16 16			96 96	Young	1			•8
Kreitling	15			90	Andrews Beach	1			6
C. Miller	15			90	Bolden	1			6
Baker		44	12	80	Bolton	1			6
Bassett	11		100	66	Briggs	1			6
E. Modz'l'ski	11			66	Caleb	1			6
Phipps Sipe	11 10	1		61	Campbell	1			6
K. Brown					Cole	1			6
Roan	9			54 54	L. Collins	1			6
Speedie	9			54	B. Davis	1			6
Plum	8	2		50	O. Davis	1			6
Motley	8			48	Ferguson Gault	1			6
Hooker	8			48					
Brewer	7			42	Gorgal D. Hall	1			6
Hanulak Jagade	77			42 42	Harraway	1			6
R. Johnson	7			42	Helluin	1			6
F. Morrison	7			42	J. Hill	1			6
L. Carpenter	6			36	Howton	1			6
P. Carpenter	6			36	Irons	1			6
L. Clarke	6			36	T. James J. Jones	1			6
McKinnis	6			36	Kellermann	1			6
B. Reynolds	6			36	Kinard	1			6
C. White Konz	65	3		36 33	Leigh	1			6
Bumgardner	5	5		30	Lindsey	1			6
Feacher	5			30	Luck	1			6
C. Glass	5			30	McDonald	1			6
Lahr	5			30	M. Miller W. Miller	1			6
McNeil Parris	5			30	Minniear	1			6
Poole	5			30 30	Nelsen	1			6
	5				Oristaglio	1			6
Roberts Scales	5			30 30	Roman	1			6
R. Smith	5			30	Shoals	1			6
J. Houston	4	1		25	B. Smith Staroba	1			6
Holden	4			24	Stephens	1			6
R. Morrison	4			24	Sumner	1			6
Nagler Parrish	4			24	Ward	1			6
Phelps	4			24	Watkins	1			6
Ryan	4			24	S. Williams	1			6
Barnes	3			18	Dieken				•2
Darden	3			18	East				-2
Fichtner	3			18	Kissell M. Mitchell				*2
Franklin Gillom	3			18	C. Reynolds				*2
				18	Sherk				*2
Howard O'Connell	33			18 18	Snidow _			12.0	•2
Paul	3			18	TOTALS 1,	191	1,133	464	9,695
Ratterman	3			18	*Includes safe	ety.			
Richardson	3			18					

ATTENDANCE DATA

10 LARGEST STADIUM CROWDS*

85,703	New York Jets	1970
85,532	Doubleheader	1969
84,918	Doubleheader	1968
84,850	Dallas	1969
84,721	Dallas	1966
84,684	Pittsburgh	1963
84,349	Pittsburgh	1970
84,285	Oakland	1971
84,236	Doubleheader	1967
84,213	New York Giants	1963

*There have been 64 crowds over 80,000.

Miami 80.374 1979 83,505 1965 Minnesota 76.418 New England 1977 New Orleans 70.125 1968 New York Giants New York Jets 84.213 1963 85.703 1970 84,285 Oakland 1971 Philadelphia 79,289 1964 Pittsburgh 84,684 1963 St. Louis 81.186 1969 80,047 San Diego 1970 80,698 San Francisco 1953 Seattle 72,440 1979 82,251 Washington 1969

BROWNS' RECORDS IN EACH CITY - NFL

Atlanta	57,235	1966
Baltimore	60,238	1968
Buffalo	60,905	1977
Chicago	48,773	1954
Cincinnati	60,284	1971
Dallas	76,251	1965
Denver	62,973	1976
Detroit	75,283	1975
Green Bay	50,852	1965
Green Bay		
(Milwaukee)	50,074	1967
Houston	51,514	1980
Kansas City	70,296	1973
Los Angeles	87,695	1955
Miami	80,010	1972
Minnesota	47,900	1969
New England	57,263	1974
New York Giants	72,576	1977
New York Jets	62,614	1972
New Orleans	77,045	1967
Oakland	54,463	1970
Philadelphia	71,237	1950
Pittsburgh	54,563	1980
San Diego	54,205	1972
St. Louis	47,845	1979
San Francisco	52,219	1951
Seattle	62,262	1978
Tampa Bay	65,540	1980
Washington	53,041	1971

10 LARGEST ROAD CROWDS

92,180	Chicago All-Star	1951
87,695	Los Angeles	1955
80.010	Miami	1972
77.045	New Orleans	1967
76,251	Dallas	1965
75,504	Dallas	1966
75.313	Miami	1970
75,283	Detroit	1975
75,000	Chicago All-Star	1955
75,000	Chicago All-Star	1956

NFL CLUB RECORDS IN CLEVELAND

Atlanta	76,825	1971
Baltimore	80,628	1968
Buffalo	70,104	1972
Chicago	83,224	1980
Cincinnati	83,520	1970
Dallas	84,850	1969
Denver	81,065	1980
Detroit	83,577	1970
Green Bay	83,943	1966
Houston	80,243	1980
Kansas City	83,819	1972
Los Angeles	82,514	1968

1980 ATTENDANCE SUMMARY

HOME

1 Playoff Game Total Home Attendance	753.137
8 League Games	620,496 77,655
1 Pre-Season Game	54,986

ROAD

3,005	
9,834	
2,839	
5,976	
	15,976

ATTENDANCE DATA

Year	Home Games	Home Attend.	Road Attend.	Pre- Season Attend.	Playoffs and Cham- pionship	Total Attend.
1946	7	399,962	206,060	35,964	40,469	682,455
1947	7	392,760	270,619	33,106	61,879	758,364
1948	7	318,619	270,728	43,279	22,981	655,607
1949	6	189,604	211,565	63,997	39,820	504,986
1950	6	200,319	232,361	125,642	62,805	621,123
1951	6	231,414	231,854	259,359	57,540	780,16
1952	6	240,204	200,656	116,310	50,934	608,104
1953	6	274,671	183,272	189,571	54,577	702,09
1954	6	183,476	200,101	182,255	43,827	609,659
1955	6	251,444	220,892	247,200	87,695	807,23
1956	6	221,648	161,887	302,221		685,756
1957	6	324,165	222,185	226,348	55,263	827,96
1958	6	370,781	264,375	224,602	61,174	920,933
1959	6	338,380	257,990	191,477		787,84
1960	6	337,972	234,767	* 197,513		770,25
1961	7	426,886	268,909	173,603		869,39
1962	7	422,043	289,807	240,081		951,93
1963	7	487,430	331,642	*267,807		1,086,879
1964	7	549,334	337,929	218,544	79,544	1,185,35
1965	7	557,283	369,055	254,591	50,852	1,231,78
1966	7	544,250	389,783	246,708		1,180,74
1967	7	544,807	402,976	295,514	70,786	1,314,08
1968	7	527,107	366,524	291,232	162,125	1,346,98
1969	7	578,360	380,442	283,248	117,221	1,359,27
1970	7	567,377	379,082	347,558		1,294,01
1971	7	541,505	381,467	334,051	74,082	1,331,10
1972	7	528,591	382,182	397,140	80,010	1,387,923
** 1973	7	490,406	382,124	329,183		1,201,71
1974	7	424,412	319,684	200,904		945,000
1975	7	390,440	358,175	180,338		928,95
1976	7	472,602	310,340	183,434		966,37
1977	7	480,805	380,166	248,178		1,109,14
1978	8	510,046	397,891	127,918		1,035,85
1979	8	593,821	400,029	169,623		1,163,47
1980	8	620,496	419,834	197,991	77,655	1,315,97
TOTALS		14,533,420	10,617,353	7,426,490	1,351,239	33,928,50

*Includes Miami Playoff Bowl games at end of season. **First year of new method for announcing attendance.

1950	ampionship Playoff Scores — NFL CLEVELAND 30, Los Angeles 28
1951	Los Angeles 24, CLEVELAND 17
1952	Detroit 17, CLEVELAND 7
1953	Detroit 17, CLEVELAND 16
1954	CLEVELAND 56, Detroit 10
1955	CLEVELAND 38, Los Angeles 14
1957	Detroit 59, CLEVELAND 14
1964	CLEVELAND 27, Baltimore 0
1965	Green Bay 23, CLEVELAND 12
1968	Baltimore 34, CLEVELAND 0
1969	Minnesota 27, CLEVELAND 7
Browns' (Conference Playoff Game Scores
1950	CLEVELAND 8, New York 3
1957	New York 10, CLEVELAND 0
1967	Dallas 52, CLEVELAND 14
1968	CLEVELAND 31, Dallas 20
1969	CLEVELAND 38, Dallas 14
Browns'	Divisional Playoff Game Scores
1971	Baltimore 20, CLEVELAND 3
1972	
1980	Oakland 14, CLEVELAND 12
Browns	College All-Star Game Scores
1951	CLEVELAND 33, All-Stars 0
1955	All-Stars 30, CLEVELAND 27
1956	
1965	CLEVELAND 24, All-Stars 16

BROWNS' LEADERS

1946-1980

RUSHING

SCORING

RUSHI	ACI		30	ORING		
ATT.	YDS.	AVG.		TD PAT	FG	тот.
1946 Motley 73	601	8.2	Groza	1946 0 45	13	84
1947 Motley 146	889	6.1	Groza	1947 0 39	7	60
1948 Motley 157	964	6.1	Groza	1948 0 51 1949	8	75
Motley 113	570	5.0	Motley	8 0 1950	0	48
1950 Motley 140	810	5.8	Groza	1 29 1951	13	74
1951 W. Jones 104	492	4.8	Groza	0 43 1952	10	73
1952 Motley 104	444	4.3	Groza	0 32 1953	19	89
1953 Jagade	344	4.0	Groza	0 39 1954	23	108
1954 Bassett 144	588	4.0	Groza	0 37 1955 0 44	16	85
1955 Morrison 156	824	5.3	Groza	0 44 1956 0 18	11	77 51
1956 P. Carpenter 188	756	4.0	Groza	1957 0 32	15	77
J. Brown 200	942	4.7	J. Brown	1958 18 0	0	108
1958 J. Brown 257	1527	5.9	J. Brown	1959 14 0	0	84
1959 J. Brown 290	1329	4.6	Baker	1960 0 44	12	80
1960 J. Brown 215	1257	5.8	Groza	1961 0 37	16	85
1961 J. Brown 305	1408	4.6	J. Brown	1962 18 0	0	108
1962 J. Brown 230	996	4.3	J. Brown	1963 15 0	0	90
1963 J. Brown 291	1863	6.4	Groza	1964 0 49 1965	22	115
J. Brown 280	1446	5.2	J. Brown	21 0 1966	0	126
J. Brown 289	1544	5.3	Kelly	16 0 1967	0	96
1966 Kelly	1141	5.5	Kelly	13 0 1968	0	78
1967 Kelly 235 1968	1205	5.1	Kelly	20 0 1969	0	120
Kelly 248 1969	1239	5.0	Cockroft	0 45 1970	12	81
Kelly 196 1970	817	4.2	Cockroft	0 34 1971	12	70
Kelly 206 1971	656	3.2	Cockroft	0 34 1972	15	79 94
Kelly	865	3.7	Cockroft	0 28 1973 0 24	22	90
Kelly	811	3.6	Cockroft	1974 0 14	19	71
K. Brown 161 Kelly 132	537 389	3.3 2.9	K. Brown	6 0 1975	0	36
1974 G. Pruitt 126 McKinnis 124 1975	540 519	4.3 4.2	G. Pruitt	0 21 9 0 1976	17	72 54
G. Pruitt 217 McKinnis 71 1976	1067 259	4.9 3.6	Cockroft Rucker	0 27 8 0 1977	15 0	72 48
G. Pruitt 209 C. Miller 153 1977	1000 613	4.8 4.0	Cockroft C. Miller Parris	0 30 5 0 5 0	17 0 0	81 30 30
G. Pruitt 236 C. Miller 163 1978	1086 756	4.6 4.6	Cockroft Rucker	1978 0 37 8 0	19 0	94 48
G. Pruitt 176 M. Pruitt 135 1979	960 560	5.5 4.1	Cockroft M. Pruitt	1979 0 38 11 0	17 0	89 66
M. Pruitt 264 1980	1294	4.9	Cockroft	1980 0 39	16	87
M. Pruitt 249	1034	4.2	Hill M. Pruitt White	6 0 6 0 6 0	000	36 36
		110 -	•vinto	0 0	0	36

BROWNS' LEADERS

1946-1980

PASSING

RECEIVING

	Att.	Comp. 1946	Yds.	Int.	TD		NO. 1946	YDS.	TD
Graham	174	95	1834	5	17	Lavelli	40	843	8
Graham	269	1947 163	2753	11	25	Speedle	1947 67	1146	6
Granan	200	1948	2155				1948		
Graham .	333	173	2713	15	25	Speedle.	58 1949	816	4
Graham	285	1949 161	2785	10	19	Speedie	62	1028	7
		1950				Speedie.	1950 42	548	1
Graham	253	137	1943	20	14		1951		
Graham .	265	147	2205	16	17	Lavelli	43 1952	586	6
Graham	364	1952	2816	24	20	Speedie	62	911	5
Graham .	304	181 1953	2010	24	20	Lavelli	1953 45	783	6
Graham	258	167	2722	9	11		1954		
Graham	240	1954	2141	18	11	Lavelli	47	802	7
Craham	100	1955	1701	0		Brewster	34	662	6
Graham	185	98 1956	1721	8	15	Brewster	1956 28	417	1
O'Connell	96	42	551	8	4	Brewster	1957 30	614	2
O'Connell	110	1957 63	1229	9	8		1958		
Dium	100	1958	1010			P Carpenter	29 1959	474	1
Plum.	189	102	1619	11	11	Howton	39 1960	510	1
Plum	266	156	1992	8	14	Mitchell	45	612	6
Plum.	250	1960 151	2297	5	21	Rentro	1961 48	834	6
Plum	302	1961	2416	10	10	J. Brown	1962		
Ciume ce o	302	177	2410	10	18		47 1963	519	5
Ryan	194	112 1963	1541	7	10	Collins.	43	674	13
Ryan	256	135	2026	13	25	Warfield	52	920	9
Ryan	334	1964 174	2404	19	25	Collins.	1965 50	884	10
		1965	2404	10	25	Collins	1966 56	946	12
Ryan.	243	119 1966	1751	13	18		1967		
Ryan	382	200	2974	14	29	E. Green	39 1968	269	6
Ryan	280	1967 136	2026	16	20	Warfield	50	1067	12
		1968				Collins.	1969 54	786	11
Nelsen	293	152	2366	10	19	Scott	1970 40	351	4
Nelsen	352	190	2743	19	23	ocon	1971	551	
Nelsen	313	1970	2156	16	16	Hooker	45	649	1
Malana	225	1971	0010			Pitts.	1972 36	620	8
Nelsen	325	174	2319	23	13	Pitts	1973 31	317	4
Phipps	305	144	1994	16	13		1974		
Phipps	299	1973 148	1719	20	9	McKinnis	32 1975	258	0
Phipps	256	1974	1384	17	9	Rucker	60	710	3
Filippa	230	117	1304		9	G. Pruitt.	44 1976	299	1
Phipps	313 88	162 45	1749 427	19 3	4	Rucker.	49	676	8
		1976				G. Pruitt.	45 1977	341	1
Sipe	312	178 20	2113	14	17	C. Miller	41	291	1
		1977				G. Pruitt.	37 36	471 565	1 2
Sipe Mays	195	112 67	1233 797	14	9	Rucker	1978 43	893	8
		1978				Newsome	38	589	2
Sipe	399	222 1979	2906	15	21	G. Pruitt.	38 1979	292	2
Sipe	535	286	3793	26	28	Logan	59	982	7
Sipe	554	1980 337	4132	14	30	M. Pruitt	1980 63	471	0
						Rucker	52	768	4
						444			

OPPONENTS' BEST SINGLE

SCORING

MOST POINTS

- 24 Ray Mathews. Pitt., Oct. 17, 1954
- 24 Jim Taylor, G.B., Oct. 15, 1961
- 24 Donny Anderson, G.B., Nov. 12, 1967

MOST TOUCHDOWNS

4 Same as above

MOST PATS ATTEMPTED

- Paul Held, Pitt., Oct. 17, 1954. 8 8
- *Jim Martin, Det. Dec. 29, 1957
- 8 Paul Hornung, G.B., Oct. 15, 1961

MOST PATS MADE

- 8 *Jim Martin, Det., Dec. 29, 1957
- Paul Held, Pitt., Oct. 17, 1954 7 7
- Paul Hornung, G.B., Oct. 15, 1961 7
- Don Chandler, G.B., Nov. 12, 1967

MOST FIELD GOALS ATTEMPTED

- 6 Roy Gerela. Pitt., Nov. 7, 1971 6 Chester Marcol, G.B., Sept. 17,
- 1972
- 6 Skip Butler, Hou., Oct. 12, 1975

MOST FIELD GOALS MADE

10 times by seven players including Roy Gerela three times and 4 Don Chandler twice; last accomplished by Skip Butler, Hou., Oct. 12, 1975.

LONGEST FIELD GOAL MADE (YARDS)

53 Jim Turner, Den., Oct. 19, 1975

RUSHING

MOST ATTEMPTS

30 John Henry Johnson, Pitt., Oct. 10, 1964 John Fuqua, Pitt., Nov. 7, 1971 30

MOST YARDS GAINED

200 John Henry Johnson, Pitt., Oct. 10, 1964

HIGHEST AVERAGE GAIN (YARDS)

11.6 Tim Brown, Phil., Nov. 7, 1965 (16 carries for 186 yards)

LONGEST GAIN (YARDS)

80 Essex Johnson, Cin., Dec. 5, 1971

MOST TOUCHDOWNS

4 Jim Taylor, G.B., Oct. 15, 1961

PASSING

MOST ATTEMPTS

56 Doug Williams, T. Bay, Sept. 28, 1980

MOST COMPLETIONS

38 Tommy Kramer, Minn., Dec. 14, 1980

MOST YARDS

456 Same as above

PASSING EFFICIENCY

88.2 Bart Starr, G.B., Oct. 15, 1961 (15 completions in 17 attempts)

LONGEST COMPLETION (YARDS)

- 99 George Izo, Wash. (to Bobby Mitchell), Sept. 15, 1963
- *Bart Starr, G.B. (to Tom Moore), Jan. 5, 1964 99

MOST TD PASSES

6 Charley Johnson, St. L., Sept. 26, 1965

MOST INTERCEPTIONS

- 6
- 6 *Bobby Layne, Det., Dec. 26, 1954 6 *Norm Van Brocklin, L.A., Dec. 26, 1955
- 5 Zeke Bratkowski, Chi., Dec. 11, 1960

PASS RECEPTIONS

MOST RECEPTIONS

- 11 Raymond Berry, Balt., Nov. 1, 1959 (156 yards) 11 Charley Taylor, Wash., Nov. 26, 1967 (123 yards)

GAME MARKS VS. BROWNS

MOST YARDS

Buddy Dial, Pitt., Oct. 22, 1961 235

200 Tommy McDonald, L.A., Dec. 12, 1965 200 Charlie Joiner, Cin., Nov. 23, 1975

AVERAGE GAIN (YARDS)

48.0 John Gilliam, St. L., Oct. 26, 1969 (4 catches for 192 yards)

LONGEST GAIN (YARDS)

99 Bobby Mitchell, Wash. (from George Izo), Sept. 15, 1963

'Tom Moore, G.B. (from Bart Starr), Jan. 5, 1964 99

TOUCHDOWNS

3 By 7 players; last accomplished by Isaac Curtis, Dec. 9, 1973

INTERCEPTIONS

MOST INTERCEPTIONS

By 6 players, last accomplished by Bobby Bryant, Minn., Nov. 3 9, 1969

INTERCEPTION YARDAGE

115 Larry Wilson, St. L., Dec. 19, 1965 (3 returns)

AVERAGE GAIN (2 MIN.)

38.3 Same as above

LONGEST INTERCEPTION RETURN (YARDS)

96 Same as above

TOUCHDOWNS

1 By many players

PUNTING

NUMBER

Charley Conerly, N.Y., Nov. 18, 1951 11 11 Ray Guy. Oak., Nov. 18, 1973

MOST YARDS

491 Ray Guy, Oak., Nov. 18, 1973

HIGHEST AVERAGE (YARDS)

57.5 Bobby Joe Greene, Pitt., Nov. 20, 1960 (4 for 230 yards)

LONGEST (YARDS)

75 Verl Lillywhite, S.F., Sept. 30, 1951

PUNT RETURNS

NUMBER

7 Russ Craft, Phil., Dec. 3, 1950

MOST YARDS

125 Rick Upchurch, Den., Sept. 26, 1976

HIGHEST AVERAGE (YARDS)

31.1 Rick Upchurch, Den., Sept. 26, 1976 (4 returns)

LONGEST (YARDS)

87 Billy Johnson, Hou., Oct. 16, 1977

TOUCHDOWNS

2 Rick Upchurch, Den., Sept. 26, 1976

KICKOFF RETURNS

NUMBER

6 Rick Upchurch, Den., Oct. 19, 1975

Same as above

197

MOST YARDS

HIGHEST AVERAGE (YARDS)

86.0 Travis Williams, G.B., Nov. 12, 1967 (2 returns)

LONGEST (YARDS)

105 Tim Brown, Phil., Sept. 17, 1961

TOUCHDOWNS

2 Travis Williams, G.B., Nov. 12, 1967

'Denotes post-season playoff or championship game.

Adamle, Tony (Ohio State) . . 47-51,54 Ambrose, Dick (Virginia) 75-80 Athas, Pete (Tennessee)..... 75 Atkins, Doug (Tennessee) 53-54 Babich, Bob (Miami-Ohio) 73-78 Baker, Sam (Oregon State) 60-61 Barisich, Carl (Princeton). 73-75 Barney, Eppie (Iowa State) 67-68 Bassett, Maurice (Langston) . . . 54-56 Beamon, Autrey (E. Texas St.) 80 Benz, Larry (Northwestern) . . . 63-65 Bettridge, Ed (Bowling Green) 64 Bolton, Ron (Norfolk State) 76-80 Borton, John (Ohio State)..... 57 54-57 Bradley, Harold (lowa) Bradley, Henry (Alcorn State) ... 79-80 Brewer, Johnny (Mississippi) . . 61-67 Brewster, Darrell (Purdue) 52-58 Briggs, Bob (Heidelberg) 71-73 Brooks, Clifford (Tenn, State)...72-74 Brown, Dean (Ft. Valley State)....69 Brown, Eddie (Tennessee).....74-75 Brown, Jim (Syracuse) 57-65 Brown, John (Syracuse) 62-66 Brown, Ken (No. College) 70-75 Bumgardner, Rex (West Va.)... 50-52 Bundra, Mike (So. California)..... 64 Burrell, Clinton (Louisiana St.) . 79-80 Caleb, Jamie (Grambling)..... 60, 65 Carollo, Joe (Notre Dame) Carpenter, Ken (Oregon St.) ... 50-53 Carpenter, Lew (Arkansas) 57-58 Carpenter, Preston (Arkansas) . 56-59 Cassady, Howard (Ohio State) . 62 Catlin, Tom (Oklahoma) . 53-54, 57-58 Caylor, Lowell (Miami-Ohio) 64 Cheroke, George (Ohio State) 46 Clark, Monte (So. California) ... 63-69 Clarke, Frank (Colorado) 57-59 Cole, Emerson (Toledo) 50-52 Colo, Don (Brown). 53-58 Conjar, Larry (Notre Dame). 67 . . 47-48 Cowan, Bob (Indiana) Craig, Neal (Fisk) Craig, Reggie (Arkansas) Craven, Bill (Harvard)..... 76 Crespino, Bob (Mississippi) ... 61-63 Crews, Ron (Nevada-L.V.) 80 Cureton, Will (E. Texas State) 75 Cverko, Andy (Northwestern) 63

Daniell, Jim (Ohio State)
Daniell, Jim (Ohio State)
Darrow, Barry (Montana) 74-78
Davis, Ben (Defiance) 67-68, 70-73
Davis, Dick (Nebraska)
Davis Oliver (Tenn State) 77-80
Davis Willia (Grambling) 58.59
Dawson Lon (Burduo) 60.61
Dawson, Len (Purdue)
DeLamielleure, Joe (Mich. St.) 80
DeLeone, Tom (Unio State) (4-80
Dellerba, Spiro (Ohio State) 47
DeMarco, Bob (Dayton)
Demarie, John (Louisiana St.) 67-75
Dennis, AI (Grambling)
Dennison, Doug (Kutztown St.) 79
Denton, Bob (College of Pacific) 60
Deschaine, Dob (College of Pacific) 60 Deschaine, Dick (No College)
Devrow, Billy (So, Mississippi) 67
Dewar, Jim (Indiana) 47
Dieken Doug (Illinois) 71.80
Dimler Rich (So California) 70
Donaldson Cone (Kontuckul) 52
Durber Jubiles (Couthorn II) 74
Dunbar, Jubiee (Southern U.)
Duncan, Brian (So. Methodist) : 76-77
Duncan, Ron (Wittenberg) 67
Edwards, Earl (Wichita) 76.78
Ellis, Ken (Southern II) 77
Engel, Steve (Colorado) 70
Evans Fred (Notre Dama)
East, Ron (Montana State)
Evans, Johnny (N. Carolina St.) 70.00
Fairchild, Greg (Tulsa)
Feacher, Ricky (Miss. Valley) 76-80
Fekete, Gene (Ohio State) 46
Ferguson, Charley (Tenn, A&I) 61
Fichtner, Ross (Purdue)
Fiss, Galen (Kansas) 56-66
Fleming, Don (Florida) 60-62
Flint Judson (Memohis State) 80
Ford Henry (Pitteburgh) 55
Ford Lop (Michicana)
Ford, Len (Michigan)
Forester, Herschel (SMU) 54-57
Franklin, Bobby (Mississippi) 60-66
Franks, Elvis (Morgan State) 80
Freeman, Bob (Auburn) 57-58
Fint, Judson (Memphis State)
Gain, Bob (Kentucky) 52, 54-66
Gain, Bob (Kentucky)
Gain, Bob (Kentucky)52, 54-66 Garcia, Jim (Purdue)
Gain, Bob (Kentucky)52, 54-66 Garcia, Jim (Purdue)65 Garlington, John (La. State)68-77 Gartner, Chris (Indiana)74
Gain, Bob (Kentucky)52, 54-66 Garcia, Jim (Purdue)
Gain, Bob (Kentucky)52, 54-66 Garcia, Jim (Purdue)
Gain, Bob (Kentucky)52, 54-66 Garcia, Jim (Purdue)
Gain, Bob (Kentucky)
Gain, Bob (Kentucky)52, 54-66 Garcia, Jim (Purdue)
Gain, Bob (Kentucky)
Gain, Bob (Kentucky)
Gain, Bob (Kentucky)52, 54-66 Garcia, Jim (Purdue)
Gain, Bob (Kentucky)
Gain, Bob (Kentucky) 52, 54-66 Garcia, Jim (Purdue) 65 Garlington, John (La. State) 68-77 Gartner, Chris (Indiana) 74 Gatski, Frank (Marshall) 46-56 Gaudio, Bob (Ohio State) 47-49, 51 Gault, Don (Hofstra) 70 Gautt, Prentice (Oklahoma) 60 George, Tim (Carson-Newman) 74 Gillom, Horace (Nevada) 47-56 Glass, Bill (Baylor) 62-68 Goode, Don (Kansas) 80 Goodsy, Tom (Baldwin-Wallace) 63 Gorgal, Ken (Purdue) 50, 53-54 Grant, Wes (UCLA) 72 Green, Enrie (Louisville) 62-68 Green, Ron (North Dakota) 72 Green, Ron (North Dakota) 73-76
Gain, Bob (Kentucky)

ROSTER-1946-1980

Holden, Steve (Arizona State)73-76 Holloway, Glen (N. Texas State)74
Holloway Class (M. Tours Clats) 74
Hooker, Fair (Arizona State) 69.74
Hooker, Fair (Arizona State) 69-74 Horn, Don (San Diego State) 73
Horvath, Les (Ohio State) 49 Houston, Jim (Ohio State) 60-72
Houston, Jim (Ohio State) 60-72
Houston, Lin (Ohio State) 46-53 Howard, Sherman (Nevada) 52-53
Howard, Sherman (Nevada)52-53
Howell, Mike (Grambling)
Humble Weldon (Rice) 47.50
Hunt, Bob (Heidelberg) 74
Hunter, Art (Notre Dame) 56-59
ruchinadi, run (Kentucky) 03-03
Hutchison, Chuck (Ohio State). 73-75
Hynosky, Henry (Temple)
Ilgenfritz, Mark (Vanderbilt)74 Irons, Gerald (MdE. Shore)76-79
Irons, Gerald (MdE. Shore) 76-79
Isbell, Joe Bob (Houston)
Jackson, Rich (Southern U.)72
Jackson, Robert E. (Duke) 75-80
Jackson, Robert E. (Duke)
James Nathanial (Florida A&M) 68
James, Tommy (Ohio State) 48-55
Jenkins, Al (Tulsa) 69-70
Jenkins, Al (Tulsa)
Johnson Mark (Missouri) 77
Johnson, Mitch (UCLA)
Johnson, Ron (Michigan)
Jones, Dave (Kansas State) 69-71
Jones, Dub (Tulane)
Jones, Homer (Texas Southern)
Jones, Joe (Tenn, St.). 70-71.73.75-78
Jones, Ricky (Tuskegee) 77-79 Jordan, Henry (Virginia) 57-58 Kanicki, Jim (Michigan State) 63-69
Jordan, Henry (Virginia)
Kanicki, Jim (Michigan State) 63-69
Kapter, Alex (Northwestern) 46-47 Kellermann, Ernie (Miami-Ohio). 66-71
Kalles Langes (Managan Chata) 04.70
Kinard, Billy (Mississioni) 56
Keiry, Leroy (Morgan State)
Kingrea, Rick (Tulane)
Kissell, John (Bos. Col.) . 50-52, 54-56
Kolesar, Bob (Michigan) 46
Konz, Ken (Louisiana State) 53-59
Kosikowski, Frank (Notre Dame) 48 Kreitling, Rich (Illinois) 59-63
Kuechenberg, Rudy (Purdue) 70
Jahr Warran (Mart Deconus) 19.50
Lahr, Warren (West. Reserve) 48-59 Lane, Gary (Missouri) 66-67
Lahr, Warren (West. Reserve) 48-59 Lane, Gary (Missouri)
Lahr, Warren (West. Reserve) 48-59 Lane, Gary (Missouri)
Lahr, Warren (West. Reserve) 48-59 Lane, Gary (Missouri)
Lavelli, Dante (Ohio State) 46-56 Lefear, Billy (Henderson St.) 72-75 Leigh, Charles (No College) 68-69
Lavelli, Dante (Ohio State) 46-56 Lefear, Billy (Henderson St.) 72-75 Leigh, Charles (No College) 68-69
Lavelli, Dante (Ohio State) 46-56 Lefear, Billy (Henderson St.) 72-75 Leigh, Charles (No College) 68-69
Lavelli, Dante (Ohio State) 46-56 Lefear, Billy (Henderson St.) 72-75 Leigh, Charles (No College) 68-69
Lavelli, Dante (Ohio State) 46-56 Lefear, Billy (Henderson St.) 72-75 Leigh, Charles (No College) 68-69
Lavelli, Dante (Ohio State) 46-56 Lefear, Billy (Henderson St.) 72-75 Leigh, Charles (No College) 68-69
Lavelli, Dante (Ohio State)

McNeil, Clifton (Grambling) 64-67
Memmelaar, Dale (Wyoming) 64-65 Meylan, Wayne (Nebraska) 68-69 Michaels, Walter (Wash. & Lee) 52-61
Michaels, Walter (Wash. & Lee) 52-61 Miller, Cleo (Arkansas AM&N) 75-80
Miller, Mark (Bowling Green) 78-79
Miller, Matt (Colorado)
Minniear, Randy (Purdue)
Mitchell, Alvin (Morgan State) 68-69 Mitchell, Bobby (Illinois) 58-61
Mitchell, Mack (Houston) 75-78
Modzelewski, Dick (Maryland)64-66 Modzelewski, Ed (Maryland)55-59
Mohring, John (C. W. Post) 80
Morin, Milt (Massachusetts) 66-75
Michaels, Walter (Wesh & Leo B2261 Miller, Cleo (Arkansas AM&N)
Morrison, Reece (S.W. Tex.St.) . 68-72
Morrow, John (Michigan) 60-66 Morze, Frank (Boston Col.) 62-63
Mosselle, Dom (Superior Tchrs.)50 Mostardo, Richard (Kent State)60
Mostaruo, Alcharu (Kent State) 60
Motley, Marion (Nevada) 46-53 Murphy, Fred (Georgia Tech) 60
Nagler, Gern (Santa Clara)60-61 Nelsen, Bill (So, California) 68-72
Newsome, Ozzie (Alabama) 78-80
Ninowski, Jim (Mich. St.). 58-59,62-66 Noll, Chuck (Dayton) 53-59
Nagler, Gern (Santa Clara)60-61 Nelsen, Bill (So. California)68-72 Newsome, Ozzie (Alabama)78-80 Ninowski, Jim (Mich. St.). 58-59,62-66 Noll, Chuck (Dayton)53-59 Nutting, Ed (Gerogia Tech)61
O'Brien, Francis (Michigan St.) 59
O'Connell, Tom (Illinois) 56-57 O'Connor, Bill (Notre Dame) 49 Oden, McDonald (Tennessee St.) 80
Oden, McDonald (Tennessee St.) 80
Odom, Clifton (Texas-Arlington) 80 Oliver, Bob (Abilene Christian)
Odom, Clifton (Texas-Arlington) 80 Oliver, Bob (Abilene Christian) 69 Oristaglio, Bob (Pennsylvania) 51
Palmer, Darrell (Tex. Christian). 49-53
Palumbo, Sam (Notre Dame)55-56 Parilli, Vito (Kentucky)
Parker, Frank (Okla. St.) 62-64,66-67
Parilli, Vito (Kentucky)
Parseghian, Ara (Miami-Ohio) 48-49
Paul, Don (Washington State)54-58
Page Det Marshold Otale)
Pena, Bob (Massachusetts)
Peters, Floyd (San Fran. St.) 59-62 Peters, Tony (Oklahoma) 75-78
Pettibon, John (Notre Dame) 55-56
Phipps, Mike (Purdue)
Pietrosante, Nick (Notre Dame). 66-67
Pitts, Frank (Southern U.)
Pitts, John (Arizona State)
Poole, Larry (Kent State) 75-77
Pietrosante, Nick (Notre Dame), 66-67 Piskor, Ray (Niagara)
Price, Ernie (Texas A&I)
Pritchett, Billy (W. Texas St.)75 Pruitt, Greg (Oklahoma)73-80
Pruitt, Mike (Purdue)
Pruitt, Greg (Öklahoma)73-80 Pruitt, Mike (Purdue)
and a foot of the former to the
Quinlan, Bill (Michigan State) 57-58 Quinlan, Volney (San Diego St.) 56
Raimey, Dave (Michigan) 64
Ratterman, George (N. Dame). 52:56 Rechichar, Bert (Tennessee)
Renfro, Ray (N. Texas St.) 52-63
Rhome, Jerry (Tulsa)
Rhome, Jerry (Tulsa)
Righetti, Joe (Waynesburg)69-70 Risien, Cody (Texas A&M)79-80 Roan, Oscar (So. Methodist)75-78 Roberts, Walter (San Jose St.)64-66
Roan, Oscar (So. Methodist)75-78
Roberts Walter (San Jose St.) 64-66

Robinson, Fred (Washington) 57 Stephens, Larry (Texas) 60-61 Rokisky, John (Duquesne) 46 Steuber, Bob (Missouri) 46 Roman, Nick (Ohio State) 72-74 Steuber, Bob (Missouri) 46 Roman, Nick (Ohio State) 72-74 Steuber, Bob (Missouri) 46 Roman, Nick (Ohio State) 72-74 Steuber, Bob (Missouri) 46 Rymkus, Lou (Notre Dame) 46-51 Sullivan, Gerry (Illinois) 73-74 Rymkus, Lou (Indiana) 46-49 Summers, Fred (Wake Forest), 69-71 Summers, Fred (Wake Forest), 69-71 Sandusky, John (Villanova) 50-55 Taffoni, Joe (Tenn-Martin) 67-70 Scatry, Mike (Grambling) 76-79 Taffoni, Joe (Tenn-Martin) 67-70 Scatry, Mike (Waynesburg) 46-47 Terel, Reorge (Nartre Dame) 48 Schultz, Randy (Iowa St. Tchrs.) 66 Thompson, Tommy (Will.& Maryl49-53 Schwenk, Bud (Washington U.) 46 Turnbow, Jesse (Tennessee) 78 Scott, Bo (Ohio State) 69-74 Turnbow, Jesse (Tennessee) 78 Scott, Bo (Ohio State) 69-74 Turnbow,		
Rokisky, John (Duquesne) 46 Roman, Nick (Dhio State) 72-74 Romaniszyn, Jim (Edinboro St.) 73-74 Stevenson, Rickey (Arizona) 70 Rucker, Reggie (Boston U). 75-80 Sullivan, Dave (Virginia) 73-74 Ryan, Frank (Rice) 62-68 Sullivan, Gerry (Ullinois) 74-80 Saban, Lou (Indiana) 46-49 Sullivan, Gerry (Ullinois) 74-80 Sabatino, Bill (Colorado) 68 Sullivan, Gerry (Ullinois) 74-80 Sabatino, Bill (Colorado) 68 Sustersic, Ed (Findlay) 69-74 Scales, Charley (Indiana) 62-65 Tastefi, Carl (Jond Carroll) 51 Scarry, Mike (Waynesburg) 46-47 Terlep, George (Notre Dame) 48 Schuenk, Bud (Washington U.) 46 Tierney, Leo (Georgia Tech) 78 Scott, Bo (Ohio State) 69-74 Turnbow, Jesse (Tennessee) 78 Scates, Charley (Indiana) 63-65 Ullinski, Ed (Marshall) 46-49 Selawenk, Bud (Washington U.) 46 Turnbow, Jesse (Tennessee) 78 Scatt, Bo (Ohio State) 63-65 Ullinski, Ed (Marshall) 46-49 Selawenk, Gene (Purdue) 63	Robinson, Fred (Washington) 57	Stephens, Larry (Texas) 60-61
Roman, Nick (Ohio State) 72-74 Stevenson, Rickey (Arizona) 70 Romaniszyn, Jim (Edinboro St.) 73-74 Steinke, Jim (S.W. Texas State) 73 Rucker, Reggie (Bosto U.) 75-80 Sullivan, Dave (Virginia) 73-74 Ryan, Frank (Rice) 62-68 Sullivan, Dave (Virginia) 73-74 Saban, Lou (Indiana) 46-61 Sullivan, Dave (Virginia) 73-74 Saban, Lou (Indiana) 46-61 Sullivan, Tom (Miami) 78 Sabation, Bill (Colorado) 68 Sullivan, Tom (Miami) 78 Sandusky, John (Villanova) 50-55 Taseff, Cari (John Carroll) 49 Scarry, Mike (Waynesburg) 46-47 Terrell, Ray (Mississippi) 46-47 Schwenk, Bud (Washington U.) 46 71 Thompson, Tommy (Wil & Maryl49-53 Schult, Randy (Iowa St. Tchrs.) 66 Tidmore, Sam (Ohio State) 62-65 Schwenk, Bud (Washington U.) 46 74 Turnbow, Jesse (Tennessee) 78 Scott, Bo (Ohio State) 63-65 Upshaw, Marvin (Trin. San Ant.) 66-66 Sensanbaugher, Dean (Ohio St.) 48 Selawski, Gene (Purdue)<		
Romaniszyn, Jim (Edinboro St.) 73-74 Starte, Jim (S.W. Texas State)		
Bucker, Reggie (Boston U)		
Ryan, Frank (Rice) 62-68 Rymkus, Lou (Notre Dame) 62-68 Rymkus, Lou (Notre Dame) 46-49 Sabatino, Bill (Colorado) 68 Sullivan, Gerry (Illinols) 74-80 Subatino, Bill (Colorado) 68 St. Clair, Mike (Grambling) 76-79 Sandusky, John (Villanova) 50-55 Scales, Charley (Indiana) 62-65 Scarry, Mike (Waynesburg) 46-47 Schenen, Tom (Notre Dame) 70 Schultz, Randy (Iowa St. Tchrs.) 66 Scott, Bo (Ohio State) 69-74 Scott, Bo (Ohio State) 69-74 Scott, Gener (Kansas St.) 71-80 Sceurek, Stan (Purdue) 63-65 Schepard, Henry (SMU) 76-80 Sherk, Jerry (Oklahoma State) 70-80 Shorter, Jim (Jetroit) 63-64 Shonter, Jim (Jetroit) 63-64 Shula, Don (John Carroll) 51-56 Shonter, Jim (San Diego State) 74-80 Shuike (Northwestern) 71 Sikich, Mike (Northwestern) 71 Sikich, Mike (Northwestern) 71 Sinoretr, Jim (Detr		
Rymkus, Lou (Notre Dame)		
Summers, Fred (Wake Forest): 69-71 Summers, Walt (Flordia State)		
Sabatin, Lou (Indiana)	Rymkus, Lou (Notre Dame) 46-51	
Sabatino, Bill (Colorado).68St. Clair, Mike (Grambling)76-79Sandusky, John (Villanova)50-55Scales, Charley (Indiana)62-65Scarry, Mike (Waynesburg)46-47Schultz, Randy (lowa St. Tchrs.)66Schultz, Randy (lowa St. Tchrs.)66Schultz, Randy (lowa St. Tchrs.)66Scott, Bo (Ohio State)69-74Scott, Bo (Ohio State)69-74Scott, Clarence (Kansas St.)71-80Scurrek, Stan (Purdue)60Seifert, Mike (Wisconsin)74Sherif, Stan (California Poly)76-80Sherif, Jam (California Poly)76-80Sherif, Jam (Galifornia Poly)76-80Shorter, Jim (Detroil)70-80Shorter, Jim (Detroil)67Shuia, Don (John Carroll)51-52Shuke (Northwestern)71Sikich, Mike (Northwestern)71Sikins, Mickey (So. Carolina St.)74-80Shuin, Jon (John Carroll)51-52Shuin, Don (John Carroll)51-52Shuin, Don (John Carroll)51-52Shuin, Mar (San Jego State)74-80Shuin, Mar (San Jego State)74-70Sikich, Mike (Northwestern)71Simith, Alaph (Mississippi))66-62Smith, Alaph (Nississippi))66-62Smith, Ralp (Nississippi))66-63Smith, Ralp (Mississippi))66-63Smith, Ralp (Nashal)74-80Sitaroba, Araul (Michigan)72Smith, Alaph (Mississippi))66-62Spencer, Joe (Oklahoma Sta	Saban Lou (Indiana) 46.40	
St. Clair, Mike (Grambling) 76-79 Sandusky, John (Villanova) 50-55 Scales, Charley (Indiana) 50-55 Scary, Mike (Waynesburg) 46-47 Schafarth, Dick (Ohio State) 59-71 Schultz, Randy (Iowa St. Tchrs.) 66 Scott, Bo (Ohio State) 59-74 Scott, Bo (Ohio State) 69-74 Scott, Bo (Ohio State) 69-74 Scott, Grence (Kansas St.) 71-80 Scitt, Gene (Purdue) 63-65 Seilers, Mike (Wisconsin) 74 Belawski, Gene (Purdue) 63-65 Sherk, Jerry (Oklahoma State) 70-80 Shertr, Jim (Detroit) 76-80 Shorter, Jim (Detroit) 63-64 Shurnas, Marshall (Missouri) 47 Sikich, Mike (Northwestern) 71 Sikich, Mike (Northwestern) 71 Sikich, Mike (Northwestern) 71 Simoneti, Len (Tennessee) 64-48 Simit, Gayor (Sate) 74-80 Shorter, Jim (Detroit) 55-56 Simer, Nike (Northwestern) 71 Sikbinski, Joe (Purdue) 52-56 Sindu, Roger (Mary		
Sandusky, John (Villanova)		Sustersic, Ed (Findlay) 49
 Scales, Charley (Indiana)		Taffoni, Joe (Tenn Martin) 67-70
Scarzy, Mike (Waynesburg)		
Schafarth, Dick (Ohio State)58-71Schear, Tom (Notre Dame)70Schultz, Randy (Iowa St. Tchrs.)66Schultz, Randy (Iowa St. Tchrs.)66Scott, Bo (Ohio State)		
Schoen, Tom (Notre Dame)70Schultz, Randy (lowa St. Tchrs.)66Schwenk, Bud (Washington U.)46Schwenk, Bud (Washington U.)46Scott, Bo (Ohio State)69-74Scott, Clarence (Kansas St.)71Scott, Clarence (Kansas St.)71Scott, Clarence (Kansas St.)74Selawski, Gene (Purdue)63-65Selawski, Gene (Purdue)63Sensanbaugher, Dean (Ohio St.)48Sensanbaugher, Dean (Ohio St.)48Sherky, Jerry (Skluhoma State)70-80Sherk, Jerry (Oklahoma State)70-80Shorter, Jim (Detroit)62-63Shorter, Jim (Detroit)62-63Shula, Don (John Carroll)51-52Shula, Don (John Carroll)51-52Shula, Don (John Carroll)71-79Sikich, Mike (Northwestern)71Simometti, Len (Tennessee)46-48Sims, Mickey (So. Carolina St.)77-79Smith, Bob (Nebraska)55-56Smith, Boh (Purdue)52Smith, Boh (Netraska)55-56Smith, Balph (Mississippi)55-68Smith, Aalph (Mississippi)56-62Smith, Aalph (Mississippi)66-72Smith, Aalph (Mississippi)66-72Spencer, Joe (Oklahoma State)70Smith, Aalph (Mississippi)66-72Spencer, Joe (Oklahoma State)70Smith, Aalph (Mississippi)66-72Spencer, Joe (Oklahoma State)70Staroba, Paul (Michigan)72Staroba, Paul (Michigan)72 <td></td> <td></td>		
Schultz, Randy (lowa St. Tchrs.). 66 Schwerk, Bud (Washington U.)	Schafrath, Dick (Ohio State) 59-71	
Schwenk, Bud (Washington U.).46Scott, Bo (Ohio State)69-74Scott, Clarence (Kansas St.).71-80Scutek, Stan (Purdue)63-65Selfert, Mike (Wisconsin)74Selawski, Gene (Purdue)60Sensanbaugher, Dean (Ohio St.).48Sheppard, Henry (SMU)76-80Sherk, Jerry (Okiahoma State)70-80Sherk, Jerry (Okiahoma State)70-80Sherk, Jerry (Okiahoma State)70-80Sherk, Jerry (Okiahoma State)70-80Shorter, Jim (Detroit)63-64Shurnas, Marshall (Missouri)47Sikkch, Mike (Northwestern)71Sikkch, Mike (Northwestern)71Sikkch, Mike (Northwestern)71Sikkins, Joe (Purdue)55Smith, Bob (Nebraska)55-56Smith, John (Tennessee St.)77Smith, Ragho (Nississippi)66-82Smith, Ragho (Nississippi)66-62Smith, Ragho (Nississippi)66-62Smith, Ragho (Nississippi)66-62Smith, Ragh (Mississippi)66-62Smith, Ragh (Mississippi)66-62Smith, Ragh (Mississippi)66-68Smith, Ragh (Mississippi)66-68Spencer, Joe (Oklahoma State)70Staroba, Paul (Michigan)72Staroba, Paul	Schoen, Tom (Notre Dame) 70	
Schwenk, Bud (Washington U.)	Schultz, Randy (lowa St. Tchrs.) 66	
Scott, Bo (Ohio State)		
Scott, Clarence (Kansas St.)		
Sczurek, Stan (Purdue). 63-65 Seifert, Mike (Wisconsin) 74 Selawski, Gene (Purdue). 60 Sensanbaugher, Dean (Ohio St.) 48 Sheppard, Henry (SMU) 76-80 Sherk, Jerry (Oklahoma State) 70-80 Shorler, Jim (Texas Christian) 63-64 Shorler, Jim (Texas Christian) 56-63 Shuke (Northwestern) 71 Sikkich, Mike (Northwestern) 71 Sikhonski, Joe (Purdue) 55-66 Smith, Goglon (Southwestern) 74 Smith, Bob (Nebraska) 55-66 Smith, John (Tennessee St.) 77 Smith, Reip (Mississippi) 66-68 Spencer, Joe (Oklahoma State) 70		Turnbow, Jesse (Tennessee) 78
Seifert, Mike (Wisconsin) 74 Upshaw, Marvin (Trin-San Ant.) 68-69 Selawski, Gene (Purdue) 60 Ward, Carl (Michigan) 67-68 Sensanbaugher, Dean (Ohio St.) 48 Ward, Carl (Michigan) 67-68 Sheppard, Henry (SMU) 53 Ward, Carl (Michigan) 67-68 Sherift, Stan (California Poly) 57 Watkins, Tom (Iowa State) 61 Sherift, Stan (California Poly) 57 Weber, Chuck (W. Chester St.) 55-56 Sholas, Roger (Maryland) 63-64 White, Charles (So. California) 68 Shorter, Jim (Detroit) 62-63 White, Charles (So. California) 68 Shula, Don (John Carroll) 51-52 Wilkinson, Jerry (Oregon State) 80 Shunas, Marshall (Missouri) 71 Williams, Lawrence (Texas Tech) 77 Sinometti, Len (Tennessee) 46-48 Williams, Ison (You Colorado) 59-67 Smith, Bol (Netraska) 55-56 Willis, Bill (Ohio State) 72 Smith, Bol (Netraska) 55-56 Willison, Tom (Missouri) 59-67 Smith, Jon (Perudue) 77 Wooten, John (Colorado)		Illinski Ed (Marshall) 46.49
Selawski, Gene (Purdue).60Sensanbaugher, Dean (Ohio St.)48Ward, Carl (Michigan).67-68Sharkey, Ed (Duke)53Warfield, Paul (Ohio St.)64-69,76-77Sherk, Jetry (Sku)57Watkins, Tom (Iowa State)63Sherk, Jerry (Okiahoma State)67Webb, Ken (Presbyterian)63Shonlar, Dick (Maryland)67Webb, Ken (Presbyterian)63Shorter, Jim (Detroit)62-63White, Charles (So. California)80Shorter, Jim (Detroit)62-63Wilkinson, Jerry (Oregon State)80Shuraball (Missouri)47Wilkinson, Jerry (Oregon State)80Shuraball (Missouri)47Williams, Lawrence (Texas Tech)70Sikich, Mike (Northwestern)55Williams, Lawrence (Texas Tech)77Sikibinski, Joe (Purdue)52Wooten, John (Colorado)56-56Smith, Alph (Nississippi)		
Sensanbaugher, Dean (Ohio St.)48Warfield, Paul (Ohio St.)64-69,76-77Sharkey, Ed (Duke)53Sheppard, Henry (SMU)76-80Sherk, Jerry (Oklahoma State).70-80Sherk, Jerry (Oklahoma State).70-80Sherk, Jerry (Oklahoma State).70-80Shorler, Jim (Texas Christian).63-64Shorler, Jim (Detroit)		
Sharkey, Ed (Duke)53Sheppard, Henry (SMU)76-80Sherift, Stan (California Poly)57Sherk, Jerry (Oklahoma State)70-80Sherk, Jerry (Oklahoma State)70-80Shorker, Jim (Detroit)67Shonler, Jim (Detroit)62-63Shorter, Jim (Detroit)51-52Shula, Don (John Carroll)51-52Shunas, Marshall (Missouri)47Sikloh, Mike (Northwestern)71Simonetti, Len (Tennessee)46-48Sims, Mickey (So. Carolina St.)77-79Smith, Bob (Nebraska)55-56Smith, Jon (Fonnessee)46-48Simith, Jon (Purdue)52Smith, Bob (Nebraska)55-56Smith, Jon (Tennessee)46-62Smith, Aalph (Mississippi)79-80Smith, Ralph (Mississippi)79-80Sindow, Ron (Oregon)68-72Speedei, Mac (Utah)68-72Speedei, Mac (Utah)68-72Spender, Jae (Uklahoma State)77Staroba, Paul (Michigan)72		
Sheppard, Henry (SMU)76-80Sheriff, Stan (California Poly)57Sherk, Jerry (Okiahoma State)67Shoals, Roger (Maryland)67Shoals, Roger (Maryland)67Shoals, Roger (Maryland)68-64Shorter, Jim (Detroil)62-63Shuia, Don (John Carroll)51-52Sikich, Mike (Northwestern)71Sikich, Mike (Northwestern)71Simonetti, Len (Tennessee)46-48Sims, Mickey (So. Carolina St.)77-79Smith, Bob (Nebraska)55-56Smith, Jon (Tennessee St.)79Smith, Alaph (Mississippi))66-62Smith, Ralph (Mississippi))66-68Snidow, Ron (Oregon)68-72Speedie, Mac (Utah)68-72Speedie, Mac (Utah)68-72Staroba, Paul (Michigan)72Yanchar, Bill (Purdue)70Yanchar, Bill (Purdue)70Yanchar, Bill (Purdue)70Yong George (Georgia)68-72Yong George (Georgia)68-72Yong Clorage (Galst.L-LA)70Yanchar, Bill (Purdue)70Yanchar, Bill (Purdue)70Yanchar, Bill (Purdue)70Yong George (Galst.L-LA).Younge Georgia).Yanchar, Bill (Purdue)64-49Young George (Galst.L-LA).Younge Georgia).Yanchar, Bill (Purdue)70Yanchar, Bill (Purdue)70Yanchar, Bill (Purdue)70Yanchar, Bill (Purdue)70 <td></td> <td></td>		
Sheriff, Stan (California Poly)57Webb, Ken (Presbyterian)63Sherk, Jerry (Oklahoma State). 70-80Webbr, Chuck (W. Chester St.).55-56Shiner, Dick (Maryland)67White, Bob (Stanford)55-56Sholner, Jim (Detroit)62-63Whitlow, Bob (Arizona)68Shorter, Jim (Detroit)57Wilisouri)47Shunas, Marshall (Missouri)47Wilisouri)47Sikich, Mike (Northwestern)71Williams, Lawrence (Texas Tech)77Simonetti, Len (Tennessee)46-48Williams, Sidney (Southern U.). 64-63Sipe, Brian (San Diego State)72Williams, Sidney (Southern U.). 64-63Shink, Joe (Purdue)52Woolsey, Rolly (Boise State)77Smith, Bob (Nebraska)55-56Wright, George (Sam Houston)72Smith, And (Tennessee St.)79Wright, Keith (Memphis State)72Smith, Ralph (Missispip))65-68Wright, Keith (Memphis State)72Smith, Nan (Oregon)63Wizinsky, Craig (Mich. State)72Smith, Ralph (Missispip))		
Sherk, Jerry (Oklahoma State) - 70-80 Weber, Chuck (W. Chester SL). 55-56 Shiner, Dick (Maryland)		
Shiner, Dick (Maryland).67Shoals, Roger (Maryland).63-64Shofner, Jim (Texas Christian)58-63Shorter, Jim (Detroit)62-63Shula, Don (John Carroll).51-52Simonetti, Len (Tennessee).47Sikoth, Mike (Northwestern).71Sikner, Sanger (San Carolina St.).77-79Sikinski, Joe (Purdue).52-56Smith, Bob (Nebraska).55-56Smith, John (Tennessee St.).79Smith, Ken (New Mexico).73Smith, Ralph (Mississippi).66-68Snidow, Ron (Oregon).68-72Speedie, Mac (Utah).46-52Spencer, Joe (Oklahoma State).72Staroba, Paul (Michigan).72Staroba, Paul (Michigan).72Staroba, Paul (Michigan).72		Webb, Ken (Presbyterian)
Shoals, Roger (Maryland)63-64 Shorter, Jim (Texas Christian). 58-63 Shorter, Jim (Detroit)52-63 Shula, Don (John Carroll)51-52 Shurnas, Marshall (Missouri)47 Sikich, Mike (Northwestern)71 Simonetti, Len (Tennessee)46-48 		
Shorner, Jim (Texas Christian). 58-63Whitlow, Bob (Arizona)		White, Bob (Stanford)
Shorter, Jim (Detroit)		White, Charles (So. California) 80
Shorter, Jim (Detroit)		Whitlow, Bob (Arizona)
Shula, Don (John Carroll).51-52Shurnas, Marshall (Missouri).47Sikich, Mike (Northwestern).71Simonetti, Len (Tennessee).46-48Sims, Mickey (So. Carolina St.).77-79Simonetti, Len (Tennessee).46-48Sines, Mickey (So. Carolina St.).77-79Simonetti, Joe (Purdue).52Smith, Bob (Nebraska).55-56Smith, Jon (Conreado).55-56Smith, John (Tennessee St.).79Sindow, Ron (Oregon).68-72Spencer, Joe (Oklahoma State).72Staroba, Paul (Michigan).72Yanchar, Bull (Michigan).72Youngelmod, Raul (Michigan).72Yongelmod, Raul (Michigan).72Yongelmod, Raul (Michigan).72Yanchar, Bill (Pardue).70Yongelmod, Raul (Michigan).72Yongelmod, Raul (Michigan).72Yongelmod, Raul (Michigan).72Yanchar, Shid (Alabama).50Yanchar, Shid (Alabama).50<	Shorter, Jim (Detroit) 62-63	
Shurnas, Marshall (Missouri)	Shula, Don (John Carroll) 51-52	
Sikich, Mike (Northwestern)71Simonetti, Len (Tennessee)46-48Sims, Mickey (So. Carolina St.). 77-79Sipe, Brian (San Diego State)74-80Sipe, Brian (San Diego State)74-80Sihinski, Joe (Purdue)52Smith, Bob (Nebraska)55-56Smith, Jim Ray (Baylor)56-62Smith, John (Tennessee St.)79Smith, Ray (Baylor)56-62Smith, Ken (New Mexico)73Smith, Ray (Missispipi)65-68Snidow, Ron (Oregon)65-72Spencer, Joe (Oklahoma State)72Staroba, Paul (Michigan)72Staroba, Paul (Michigan)72	Shurnas, Marshall (Missouri) 47	
Simonetti, Len (Tennessee)46-48Williams, Sidney (Southern U.). 64-66Sims, Mickey (So. Carolina St.). 77-79Williams, Sidney (Southern U.). 64-65Sipe, Brian (San Diego State)	Sikich, Mike (Northwestern), 71	
Sims, Mickey (So. Carolina St.). 77-79Willis, Bill (Ohio State)		
Sipe, Brian (San Diego State)74-80Wilson, Tom (No College)62Skibinski, Joe (Purdue)52Woolsey, Rolly (Boise State)77Smith, Bob (Nebraska)55-56Woolsey, Rolly (Boise State)75Smith, Jim Ray (Baylor)56-62Wren, Junior (Missouri)56-59Smith, John (Tennessee St.)79Wright, George (Sam Houston)72Smith, Ken (New Mexico)73Wright, Keith (Memphis State)72Smith, Ralph (Missispipi)65-68Yanchar, Bill (Purdue)70Snidow, Ron (Oregon)68-72Young, George (Georgia)46-49Spencer, Joe (Oklahoma State)72Youngblood, George (Cal.St.L.A). 67Staroba, Paul (Michigan)72Youngelman Sid (Alabama)52		
Skibinski, Joe (Purdue)		
Smith, Bob (Nebraska)55-56Smith, Gaylon (Southwestern)46Smith, Jim Ray (Baylor)56-62Smith, Jim Ray (Baylor)56-62Smith, John (Tennessee St.)79Smith, Ken (New Mexico)73Smith, Ken (New Mexico)73Smith, Alaph (Mississippi)65-68Snidow, Ron (Oregon)68-72Spencer, Joe (Oklahoma State)49Staroba, Paul (Michigan)72		
Smith, Jim Ray (Baylor)		
Smith, Jim Ray (Baylor)		
Smith, John (Tennessee St.) 79 Smith, Ken (New Mexico) 73 Smith, Ralph (Mississippi) 65-68 Snidow, Ron (Oregon) 68-72 Spencer, Joe (Oklahoma State) 49 Staroba, Paul (Michigan) 72 Youngblood, Reorge (Georgia) 46-53 Youngblood, Staroba, Paul (Michigan) 72		
Smith, Ken (New Mexico)		
Smith, Ralph (Mississippi)65-68 Yanchar, Bill (Purdue)70 Snidow, Ron (Oregon)68-72 Yanchar, Bill (Purdue)70 Speedie, Mac (Utah)46-52 Young, George (Georgia)46-53 Staroba, Paul (Michigan)72 Youngblood, George (Cal.StL.A). 67		
Snidow, Ron (Oregon)		wycinsky, Craig (Mich. State) 72
Speedie, Mac (Utah)		Yanchar, Bill (Purdue)
Spencer, Joe (Oklahoma State)		
Spencer, Joe (Oklahoma State) 49 Staroba, Paul (Michigan)		
Staroba, Paul (Michigan)		
Steinbrunner, Don (Wash. State)53		
	Steinbrunner, Don (Wash. State) 53	realigement, ora (Habama)

BROWNS' COLLEGES

Abilene Christian 1, Adams State 1, Alabama 2, Alcorn 1, Arizona 2, Arizona State 5, Arkansas 3, Arkansas AM&N 1, Auburn 2, Baldwin-Wallace 1, Baylor 2, Boise State 1, Boston College 2, Boston U. 1, Bowling Green 2, Brown 1, California 1, California Poly 1, California State (L.A.) 2, Canisius 1, Carson-Newman 1, Case Tech 1, Central Michigan 1, College of Pacific 3, Colorado 6, Colorado State 1, Dayton 3, Defiance 1, Delta State 1, Detroit 1, Duke 5, Duquesne 1, East Texas State 2, Edinboro State 1.

Findlay 1, Fisk 1, Florida 2, Florida A&M 3, Florida State 3, Ft. Valley State 1, Georgia 2, Georgia Tech 4, Glassboro State 1, Grambling 7, Harvard 1, Heidelberg 2, Henderson State 1, Hofstra 1, Houston 5, Idaho 1, Illinois 7, Indiana 9, Iowa 1, Iowa State 2, Iowa State Teachers 1, Jackson State 2, John Carroll 2, Kansas 3, Kansas State 2, Kent State 2, Kentucky 7, Kutztown State 1, Langston 1, Louisiana State 4, Louisville 1.

Marquette 3, Marshall 2, Maryland 6, Maryland-Eastern Shore 1, Massachusetts 2, Memphis State 2, Miami 1, Miami-Ohio 4, Michigan 9, Michigan State 7, Mississippi 8, Mississippi Valley 1, Missouri 5, Montana 1, Montana State 1, Morgan State 3, Nebraska 5, Nevada 3, Nevada-Las Vegas 1, New Mexico 2, Niagara 1, No College 6, Norfolk State 1, North Carolina State 2, North Dakota 1, North Texas State 2, Northwestern 5, Notre Dame 15, Ohio State 27, Ohio U. 3, Oklahoma 6, Oklahoma State 5, Oregon 1, Oregon State 2.

Pennsylvania 1, Penn State 2, Pittsburgh 6, C. W. Post 1, Prairie View 1, Presbyterian 1, Princeton 1, Purdue 16, Rice 4, St. Vincent 1, Sam Houston State 1, San Diego State 3, San Francisco State 1, San Jose State 2, Santa Clara 1, Shaw University 1, South Carolina State 1, Southeastern Louisiana 1, Southern California 9, Southern Methodist 5, Southern Mississippi 1, Southern U, 6, Southwest Texas State 2, Southwestern 1, Stanford 3, Superior Teachers 1, Syracuse 2.

Temple 1, Tennessee 8, Tennessee-Martin 1, Tennessee A&I 1, Tennessee State 6, Texas 4, Texas A&I 3, Texas-Arlington 1, Texas A&M 2, Texas Christian 3, Texas-El Paso 1, Texas Southern 2, Texas Tech 1, Toledo 3, Trinity University-San Antonio 1, Tulane 4, Tulsa 6, Tuskegee 1, UCLA 2, Utah 1, Vanderbilt 1, Villanova 1, Virginia 4, Wake Forest 1, Washington 2, Washington State 3, Washington U. 1, Washington & Lee 1, Wayne, Neb. 1, Waynesburg 2, West Virginia 1, West Chester State 1, West Texas State 1, Western Kentucky 1, Western Reserve 1, Wichita 1, William & Mary 1, Wisconsin 2, Wittenberg 1, Wyoming 1, Yale 1, Yankton 1.

BROWNS' ALL-LEAGUE SELECTIONS

1950 — Marion Motley (UP, AP), Mac Speedie (UP), Bill Willis (UP). 1951 — Tony Adamle (UP), Frank Gatski (UP, AP), Otto Graham (UP, AP), Lou Groza (UP), Dub Jones (UP, AP), Dante Lavelli (UP). 1952 — Len Ford (UP, AP), Frank Gatski (AP), Otto Graham (UP), Lou Groza (UP, AP), Mac Speedie (UP), Bill Willis (UP, AP). 1953 — Len Ford (UP, AP), Frank Gatski (UP, AP), Ken Gorgal (UP), Otto Graham (UP, AP), Lou Groza (UP, AP), Dante Lavelli (UP), Tommy Thompson (UP), Bill Willis (AP). 1954 — Len Ford (UP, AP), Otto Graham (UP, AP), Lou Groza (UP, AP) 1955 — Don Colo (UP), Len Ford (UP), Frank Gatski (UP, AP), Abe Gibron (UP), 0tto Graham (UP, AP), Lou Groza (UP, AP), Don Paul (UP). 1956 — None. 1957 — Jim Brown (UP, AP), Lou Groza (UP). 1958 — Jim Brown (UPI, AP). 1959 — Jim Brown (UP, AP), AP).

1960 — Jim Brown (UPI, AP), Jim Ray Smith (UPI, AP). 1961 — Jim Brown (UPI, AP, NEA), Jim Ray Smith (UPI, AP, NEA). 1962 — Jim Ray Smith (NEA). 1963 — Jim Brown (UPI, AP, NEA), Dick Schafrath (AP. 1964 — Jim Brown (UPI, AP, NEA), Jim Houston (NEA), Dick Schafrath (AP, UPI), Paul Warfield (NEA). 1965 — Jim Brown (UPI, AP, NEA), Gary Collins (UPI), Jim Houston (UPI), Dick Schafrath (UPI, AP). 1966 — Gene Hickerson (NEA), Leroy Kelly (UPI, AP, NEA). 1967 — Gene Hickerson (AP, NEA, UPI), Leroy Kelly (UPI, AP, NEA). 1967 — Gene Hickerson (AP, NEA, UPI), Leroy Kelly (NEA, UPI). 1968 — Gene Hickerson (AP, NEA, UPI), Leroy Kelly (AP, NEA, UPI), Leroy Kelly (NEA), Paul Warfield (NEA).

1970 — Gene Hickerson (UPI, PFWA). 1971 — Leroy Kelly (NEA). 1972 — Don Cockroft (NEA). 1973 — Clarence Scott (UPI). 1974 — None. 1975 — None. 1976 — Jerry Sherk (AP, NEA, PFWA). 1977 — None. 1978 — Thom Darden (NEA, PFWA). 1979 — Ozzie Newsome (PFWA). 1980 — Lyle Alzado (AP, UPI), Joe DeLamielleure (NEA, PFWA, UPI), Brian Sipe (AP, PFWA, NEA, UPI).

PRO BOWL BROWNS

1951 — Tony Adamle, Otto Graham, Lou Groza, Weldon Humble, Marion Motley, Mac Speedie, Bill Willis. 1952 — Tony Adamle, Ken Carpenter, Len Ford, Otto Graham, Lou Groza, Dub Jones, Dante Lavelli, Bill Willis. 1953 — Len Ford, Abe Gibron, Horace Gillom, Otto Graham, Lou Groza, Bill Willis. 1954 — Len Ford, Abe Gibron, Otto Graham, Lou Groza, Harry Jagade, Tommy James, Dante Lavelli, Ray Renfro. 1955 — Don Colo, Len Ford, Frank Gatski, Abe Gibron, Otto Graham, Lou Groza, Dante Lavelli. 1956 — Darrell Brewster, Don Colo, Abe Gibron, Lou Groza, Ken Konz, Fred Morrison. 1957 — Darrell Brewster, Mike McCormack, Walter Michaels, Don Paul, 1958 — Jim Brown, Bob Gain, Lou Groza, Mike McCormack, Walter Michaels, Don Paul, Ray Renfro. 1959 — Jim Brown, Don Colo, Bob Gain, Lou Groza, Walter Michaels, Don Paul, Jim Ray Smith. 1960 — Jim Brown, Bob Gain, Lou Groza, Art Hunter, Walter Michaels, Jim

Lou Groza, Walter Michaels, Don Paul, Jim Ray Smith. 1960 — Jim Brown, Bob Gain, Lou Groza, Art Hunter, Walter Michaels, Jim Ray Smith. 1961 — Jim Brown, Mike McCormack, Bobby Mitchell, Bernie Parrish, Milt Plum, Ray Renfro, Jim Ray Smith. 1962 — Jim Brown, Bob Gain, Mike McCormack, John Morrow, Milt Plum, Jim Ray Smith. 1963 — Jim Brown, Galen Fiss, Bob Gain, Bill Glass, Mike McCormack, Jim Ray Smith. 1964 — Jim Brown, Galen Fiss, Bill Glass, John Morrow, Bernie Parrish, Dick Schafrath. 1965 — Jim Brown, Bill Glass, John Morrow, Bernie Parrish, Dick Schafrath. 1965 — Jim Brown, Bill Glass, Jim Houston, Dick Modzelewski, Frank Ryan, Dick Schafrath, Paul Warfield. 1965 — Jim Brown, Gary Collins, Gene Hickerson, Jim Houston, Frank Ryan, Dick Schafrath, Paul Wiggin, John Wooten. 1967 — Johnny Brewer, Gary Collins, Ernie Green, Leroy Kelly, Gene Hickerson, Frank Ryan, Dick Schafrath, John Wooten. 1968 — Bill Glass, Ernie Green, Gene Hickerson, Walter Johnson, Leroy Kelly, Milt Morin, Dick Schafrath, Paul Wiggin. 1969 — Erich Barnes, Gene Hickerson, Walter Johnson, Ernie Kellermann, Leroy Kelly, Milt Morin, Dick Schafrath, Paul Warfield.

1970 — Jack Gregory, Gene Hickerson, Fred Hoaglin, Jim Houston, Walter Johnson, Leroy Kelly, Bill Nelsen, Paul Warfield.
1971 — Gene Hickerson, Jim Houston, Leroy Kelly, 1972 — Leroy Kelly, Milt Morin.
1973 — None.
1974 — Greg Prultt, Clarence Scott, Jerry Sherk.
1975 — Greg Prultt, Jerry Sherk.
1976 — Jerry Sherk.
1977 — Greg Prultt, Jerry Sherk.
1978 — Greg Prultt.
1977 — Greg Prultt, Jerry Sherk.
1978 — Greg Prultt.
1980 — Tom DeLeone, Mike Pruitt.
1981 — Joe DeLamielleure, Tom DeLeone, Doug Dieken, Mike Pruitt, Brain Sipe.

LONGEST PLAYS OF 1980 TOUCHDOWN RUN FROM SCRIMMAGE – 56 yards by Mike Pruitt vs. Chicago at Cleveland, Nov. 3. RUN FROM SCRIMMAGE – Same as above. FORWARD PASS – 65 yards from Brian Sipe to Dave Logan vs. Cincinnati at Cincinnati, Dec. 21. KICKOFF RETURN – 50 yards by Keith Wright vs. Kansas City at Cleveland, Sept. 21. PUNT RETURN – 25 yards by Keith Wright vs. Pittsburgh at Cleveland, Oct. 26. INTERCEPTION RETURN – 47 yards by Oliver Davis on lateral from Clay Matthews vs. Cincinnati at Cleveland, Nov. 23.

BROWNS' LONGEST PLAYS

LONG RUNS FROM SCRIMMAGE

- 90 Bobby Mitchell vs. Washington, Nov. 15, 1959 (TD).
- Boo Jim Brown vs. Washington, Sept. 15, 1963 (TD).
 Greg Pruitt vs. Kansas City, Oct. 30, 1977 (TD).
 Mike Pruitt vs. Oakland, Dec. 9, 1979 (TD).
 Ernie Green vs. Detroit, Dec. 8, 1963.

- 71 Jim Brown vs. Philadelphia, Nov. 23, 1960 (TD). 71 Jim Brown vs. Dallas, Sept. 23, 1963 (TD). 71 Jim Brown vs. Dallas, Oct. 18, 1964 (TD).
- 71 Mike Pruitt vs. Buffalo, Oct. 29, 1976.

LONG FORWARD PASSES

- 87 Bill Nelsen to Milt Morin vs. Philadelphia, Nov. 24, 1969.
- 87 Bill Nelsen to Mill Mohn vs. Finladelphia, Nov. 24, 1960.
 86 Milt Plum to Leon Clarke vs. Philadelphia, Oct. 23, 1960 (TD).
 83 Frank Ryan to Jim Brown vs. Washington, Sept. 15, 1963 (TD).
 82 Bill Nelsen to Paul Warfield vs. St. Louis, Dec. 14, 1969 (TD).
 81 Otto Graham to Dub Jones vs. San Francisco, Sept. 30, 1965 (TD).

- 80 Frank Ryan to Walter Roberts vs. Washington, Sept. 19, 1965 (TD).
- 80 Mike Phipps to Frank Pitts vs. N. Y. Jets, Dec. 17, 1972 (TD).

LONG PUNT RETURNS

- 78 Bobby Mitchell vs. New York, Dec. 6, 1959 (TD).
 74 Leroy Kelly vs. Denver, Oct. 24, 1972.
 72 Greg Pruitt vs. Denver, Oct. 27, 1974.

- 68 Bobby Mitchell vs. Philadelphia, Nov. 23, 1958 (TD).
- 68 Leroy Kelly vs. New York, Oct. 25, 1964 (TD). 67 Leroy Kelly vs. Dallas, Nov. 21, 1965 (TD).

LONG PUNTS

- 80 Horace Gillom vs. New York, Nov. 25, 1954.
- 75 Horace Gillom vs. Pittsburgh, Oct. 29, 1950.
- 73 Horace Gillom vs. Washington, Oct. 26, 1952.
 73 Gary Collins vs. Pittsburgh, Oct. 5, 1963.
 71 Gary Collins vs. Philadelphia, Oct. 2, 1965.

- 71 Don Cockroft vs. Houston, Nov. 22, 1970.
 71 Don Cockroft vs. Kansas City, Dec. 2, 1973.

LONG KICKOFF RETURNS

- 104 Carl Ward vs. Washington, Nov. 5, 1968 (TD).
- 102 Leroy Bolden vs. Chi. Cardinals, Oct. 26, 1958 (TD).
- 98 Bobby Mitchell vs. Philadelphia, Nov. 23, 1958 (TD).
- 94 Homer Jones vs. New York Jets, Sept. 21, 1970 (TD).
- 92 Billy Lefear vs. Cincinnati, Nov. 23, 1975.
- 91 Bobby Mitchell vs. Philadelphia, Nov. 19, 1961 (TD).

LONG INTERCEPTION RETURNS

- 92 Bernie Parrish vs. Chicago, Dec. 11, 1960 (TD).
- 88 Ross Fichtner (lateral from Erich Barnes) vs. Dallas, Oct. 1, 1967.

- 88 Walt Summer vs. Dallas, Dec. 28, 1969 (TD) (Playoff).
 79 Jim Houston vs. New York, Dec. 3, 1967 (TD).
 70 Johnny Brewer vs. Washington, Nov. 26, 1967 (TD).
 68 Mike Howell vs. Washington, Dec. 19, 1971.

LONG FUMBLE RETURNS

- 89 Don Paul vs. Pittsburgh, Nov. 10, 1957 (TD). 54 Lennie Ford vs. Philadelphia, Nov. 13, 1955. 44 Junior Wren vs. Chi. Cardinals, Oct. 4, 1959 (TD).
- 42 Jerry Helluin vs. Philadelphia, Oct. 10, 1953 (TD). 39 Chuck Noll vs. Green Bay, Nov. 4, 1956 (TD). 37 Tom James vs. Chi. Cardinals, Nov. 29, 1953 (TD).

LONG FIELD GOALS

- 57 Don Cockroft vs. Denver, Oct. 29, 1972.
- 52 Lou Groza vs. Los Angeles, Dec. 23, 1951.
- 52 Lou Groza vs. New York, Oct. 12, 1952. 51 Lou Groza vs. Chi. Cardinals, Dec. 16, 1956.
- 51 Don Cockroft vs. St. Louis, Oct. 28, 1979.
- 50 Lou Groza vs. Pittsburgh, Nov. 22, 1953.
- 50 Don Cockroft vs. St. Louis, Dec. 14, 1968. 50 Don Cockroft vs. Pittsburgh, Oct. 10, 1976.

BROWNS' BIGGEST DAYS

RUSHING

 237 — Jim Brown vs. Los Angeles, Nov. 24, 1957 (31 carries). 237 — Jim Brown vs. Philadelphia, Nov. 19, 1961 (34 carries). 232 — Bobby Mitchell vs. Washington, Nov. 15, 1959 (14 carrie). 232 — Jim Brown vs. Dallas, Sept. 23, 1963 (20 carries). 223 — Jim Brown vs. Philadelphia, Nov. 3, 1963 (28 carries). 214 — Greg Pruitt vs. Kansas City, Dec. 14, 1975 (26 carries). 	es).
PASSING	
 401 — Otto Graham vs. Pittsburgh, Oct. 4, 1952 (21 of 49). 391 — Brian Sipe vs. Green Bay, Oct. 19, 1980 (24 of 39). 369 — Otto Graham vs. Chi. Cards, Oct. 15, 1950 (22 of 35). 367 — Frank Ryan vs. St. Louis, Dec. 17, 1966 (17 of 30). 358 — Brian Sipe vs. Miami, Nov. 18, 1979 (23 of 42). 351 — Brian Sipe vs. Pittsburgh, Oct. 7, 1979 (22 of 41). 	
RECEIVING 182 — Pete Brewster vs. New York, Dec. 6, 1953 (7 catches). 177 — Reggie Rucker vs. Miami, Nov. 18, 1979 (7 catches). 166 — Ray Renfro vs. New York, Nov. 26, 1961 (7 catches).	

- 161 Dub Jones vs. Washington, Dec. 10, 1950 (10 catches).
 161 Mac Speedie vs. New York, Oct. 12, 1952 (8 catches).
 161 Ray Renfro vs. Pittsburgh, Nov. 22, 1959 (5 catches).
 161 Paul Warfield vs. St. Louis, Dec. 17, 1966 (6 catches).

PUNT RETURNED FOR TD

By Browns - Ben Davis (52 yards) vs. Pittsburgh, Nov. 5, 1967. By Opponent - Billy Johnson, Houston (72 yards), Dec. 11, 1977.

KICKOFF RETURNED FOR TD

By Browns - Greg Pruitt (88 yards) vs. New England, Nov. 10, 1974. By Opponent - Larry Anderson, Pittsburgh (95 yards), Oct. 15, 1978.

INTERCEPTED PASS RETURNED FOR TD

By Browns - Thom Darden (39 yards) vs. Dallas, Sept. 24, 1979. By Opponent - Ray Griffin, Cincinnati (52 yards), Dec. 21, 1980.

FUMBLE RETURNED FOR TD

By Browns - Joe Jones (0 yards, recovered in end zone) vs. Tampa Bay, Nov. 21, 1976. By Opponent – Steve Neils, St. Louis (72 yards), Oct. 28, 1979.

PUNT BLOCKED

By Browns — Joe Jones vs. Kansas City, Dec. 14, 1975. By Opponent — Larry Braziel, Baltimore, Sept. 16, 1979.

SHUTOUT SCORED

By Browns - Cleveland 7, San Francisco 0, Dec. 1, 1974. By Opponent - Los Angeles 9, Cleveland 0, Nov. 27, 1977.

PAT UNSUCCESSFUL

By Browns - Don Cockroft vs. Minnesota, Dec. 14, 1980. By Opponent - Rick Danmeier, Minnesota, Dec. 14, 1980.

BROWNS ON MONDAY NIGHTS

*Sept. 21, 1970	CLEVELAND 31, New York Jets 21	at Cleve.
Dec. 7, 1970	CLEVELAND 21, Houston 10	at Hou.
Oct. 4, 1971	Oakland 34, CLEVELAND 20	at Cleve.
Nov. 13, 1972	CLEVELAND 21, San Diego 17	at S.D.
Oct. 15, 1973	Miami 17, CLEVELAND 9	at Cleve.
Sept. 26, 1977	CLEVELAND 30, New England 27 (OT)	at Cleve.
Sept. 24, 1979	CLEVELAND 26, Dallas 7	at Cleve.
Sept. 15, 1980	Houston 16, CLEVELAND 7	at Cleve.
Nov. 3, 1980	CLEVELAND 27, Chicago 21	at Cleve.

W 6, L 3

*First game ever on Monday night TV.

CLEVELAND BROWNS' ALL-TIME INDIVIDUAL AND TEAM RECORDS

NOTE: The following individual records relate to service with the Cleveland Browns only. They include National Football League statistics only. Current

INDIVIDUAL RECORDS

Lou Groza (1950-59, 61-67) Gene Hickerson (1958-60, 62-73) Bob Gain (1952, 1954-66) Jim Houston (1960-72) Dick Schafrath (1959-71) Don Cockroft (1968-80)* Lou Groza (1950-59, 61-67) Gene Hickerson (1958-60, 62-73) e Games Don Cockroft (1968-80)* Walter Johnson (1965-76) S Lou Groza (1950-59, 61-67), 641 PAT, 234 FG, 1 TD Don Cockroft (1968-80),* 432 PAT, 216 FG Jim Brown (1957-65) 126 TD Leroy Kelly (1964-73) 90 TD Jim Brown (1965) Leroy Kelly (1964-73) Games Scoring Lou Groza (1950) 9+(1959) 2 15 Jim Brown (1957-65) Leroy Kelly (1964-73) Gary Collins (1952-71) Ray Renfro (1952-63) Jim Brown (11-1-59 vs. Balt.) e Games Scoring Touchdowns Jim Brown (11-1-59 vs. Balt.) e Games Scoring Touchdowns Jim Brown (1965)
Gene Hickerson (1958-60, 62-73) Bob Gain (1952, 1954-66) Jim Houston (1960-72) Dick Schafrath (1959-71) Don Cockroft (1968-80)* Lou Groza (1950-59, 61-67) Gene Hickerson (1958-60, 62-73) e Games Don Cockroft (1968-80)* Walter Johnson (1965-76) S Lou Groza (1950-59, 61-67), 641 PAT, 234 FG, 1 TD Don Cockroft (1968-80),* 432 PAT, 216 FG Jim Brown (1957-65) 126 TD Leroy Kelly (1964-73) 90 TD Jim Brown (1965) Leroy Kelly (1964-73) 90 TD Jim Brown (1957-65) tz Chi. Brs.), 6 TD Jim Brown (1957-65) Lou Groza (1950) 9-(1959) 2 TS Jim Brown (1957-65) Leroy Kelly (1964-73) Gary Collins (1962-71) Ray Renfro (1952-63) Jim Brown (1965) Leroy Kelly (1968) Dub Jones (11-25-51 vs. Chi. Brs.) Jim Brown (11-1-59 vs. Balt.) e Games Scoring Touchdowns Jim Brown (1965)
Gene Hickerson (1958-60, 62-73) Bob Gain (1952, 1954-66) Jim Houston (1960-72) Dick Schafrath (1959-71) Don Cockroft (1968-80)* Lou Groza (1950-59, 61-67) Gene Hickerson (1958-60, 62-73) e Games Don Cockroft (1968-80)* Walter Johnson (1965-76) S Lou Groza (1950-59, 61-67), 641 PAT, 234 FG, 1 TD Don Cockroft (1968-80),* 432 PAT, 216 FG Jim Brown (1957-65) 126 TD Leroy Kelly (1964-73) 90 TD Jim Brown (1965) Leroy Kelly (1964-73) 90 TD Jim Brown (1957-65) tz Chi. Brs.), 6 TD Jim Brown (1957-65) Lou Groza (1950) 9-(1959) 2 TS Jim Brown (1957-65) Leroy Kelly (1964-73) Gary Collins (1962-71) Ray Renfro (1952-63) Jim Brown (1965) Leroy Kelly (1968) Dub Jones (11-25-51 vs. Chi. Brs.) Jim Brown (11-1-59 vs. Balt.) e Games Scoring Touchdowns Jim Brown (1965)
Bob Gain (1952, 1954-66) Jim Houston (1960-72) Dick Schafrath (1959-71) Don Cockroft (1968-80)* Lou Groza (1950-59, 61-67) Gene Hickerson (1958-60, 62-73) e Games Don Cockroft (1968-80)* Walter Johnson (1965-76) S Lou Groza (1950-59, 61-67), 641 PAT, 234 FG, 1 TD Don Cockroft (1968-80),* 432 PAT, 216 FG Jim Brown (1957-65) 126 TD Leroy Kelly (1964-73) 90 TD Jim Brown (1965) Leroy Kelly (1964) Dub Jones (11-25-51 vs. Chi. Brs.), 6 TD Jim Brown (1957-65) Leroy Kelly (1964-73) Gary Collins (1962-71) Ray Renfro (1952-63) Jim Brown (1955) Leroy Kelly (1968) Dub Jones (11-25-51 vs. Chi. Brs.) Jim Brown (1957-55) Leroy Kelly (1968) Dub Jones (11-25-51 vs. Chi. Brs.) Jim Brown (1957-55) Leroy Kelly (1968) Dub Jones (11-25-51 vs. Chi. Brs.) Jim Brown (1955)
Bob Gain (1952, 1954-66) Jim Houston (1960-72) Dick Schafrath (1959-71) Don Cockroft (1968-80)* Lou Groza (1950-59, 61-67) Gene Hickerson (1958-60, 62-73) e Games Don Cockroft (1968-80)* Walter Johnson (1965-76) S Lou Groza (1950-59, 61-67), 641 PAT, 234 FG, 1 TD Don Cockroft (1968-80),* 432 PAT, 216 FG Jim Brown (1957-65) 126 TD Leroy Kelly (1964-73) 90 TD Jim Brown (1965) Leroy Kelly (1964) Dub Jones (11-25-51 vs. Chi. Brs.), 6 TD Jim Brown (1957-65) Leroy Kelly (1964-73) Gary Collins (1962-71) Ray Renfro (1952-63) Jim Brown (1955) Leroy Kelly (1968) Dub Jones (11-25-51 vs. Chi. Brs.) Jim Brown (1957-55) Leroy Kelly (1968) Dub Jones (11-25-51 vs. Chi. Brs.) Jim Brown (1957-55) Leroy Kelly (1968) Dub Jones (11-25-51 vs. Chi. Brs.) Jim Brown (1955)
Jim Houston (1960-72) Dick Schafrath (1959-71) Don Cockroft (1968-80)* Lou Groza (1950-59, 61-67) Gene Hickerson (1958-60, 62-73) e Games Don Cockroft (1968-80)* Walter Johnson (1965-76) S Lou Groza (1950-59, 61-67), 641 PAT, 234 FG, 1 TD Don Cockroft (1968-80),* 432 PAT, 216 FG Jim Brown (1957-65) 126 TD Leroy Kelly (1968) Dub Jones (11-25-51 vs. Chi. Brs.), 6 TD Jim Brown (1950) 9-(1959) 2 Is Jim Brown (1957-65) Leroy Kelly (1964-73) Gary Collins (1962-71) Ray Renfro (1952-63) Jim Brown (1952-63) Jim Brown (11-1:59 vs. Balt.) e Games Scoring Leroy Kelly (1968) Dub Jones (11-25-51 vs. Chi. Brs.) Jim Brown (11-1:59 vs. Balt.) e Games Scoring Touchdowns Jim Brown (1965)
Don Cockroft (1968-80)* Lou Groza (1950-59, 61-67) Gene Hickerson (1958-60, 62-73) e Games Don Cockroft (1968-80)* Walter Johnson (1965-76) S Lou Groza (1950-59, 61-67), 641 PAT, 234 FG, 1 TD Don Cockroft (1968-80),* 432 PAT, 216 FG Jim Brown (1957-65) 126 TD Leroy Kelly (1968-80),* 432 PAT, 216 FG Jim Brown (1957-65) to the term of the term of the term Lou Groza (1950) 9, 1959) 2 G Games Scoring Lou Groza (1950) 9, 1959) 2 Jim Brown (1957-65) Leroy Kelly (1964-73) Gary Collins (1962-71) Ray Rentro (1952-63) Jim Brown (1952-51 vs. Chi. Brs.) Jim Brown (11-1:59 vs. Balt.) teroy Kelly (1968) Dub Jones (11-25-51 vs. Chi. Brs.) Jim Brown (1955) Leroy Kelly (1968) Dub Jones (11-25-51 vs. Chi. Brs.) Jim Brown (1955)
Lou Groza (1950-59, 61-67) Gene Hickerson (1958-60, 62-73) e Games Don Cockroft (1968-80)* Walter Johnson (1965-76) S Lou Groza (1950-59, 61-67), 641 PAT, 234 FG, 1 TD Don Cockroft (1968-80),* 432 PAT, 216 FG Jim Brown (1957-65) 126 TD Leroy Kelly (1964-73) 90 TD Jim Brown (1965) Leroy Kelly (1968) Dub Jones (11-25-51 vs. Chi. Brs.), 6 TD Jim Brown (1957-65) Lou Groza (1950) 9-(1959) 2 Ns Jim Brown (1957-65) Leroy Kelly (1964-73) Gary Collins (1962-71) Ray Renfro (1952-63) Jim Brown (1955) Leroy Kelly (1968) Dub Jones (11-25-51 vs. Chi. Brs.) Jim Brown (1965) Leroy Kelly (1968) Dub Jones (11-25-51 vs. Chi. Brs.) Jim Brown (1965)
Gene Hickerson (1958-60, 62-73) e Games Don Cockroft (1968-80)* Walter Johnson (1965-76) S Lou Groza (1950-59, 61-67), 641 PAT, 234 FG, 1 TD Don Cockroft (1968-80),* 432 PAT, 216 FG Jim Brown (1957-65) 126 TD Leroy Kelly (1964-73) 90 TD Jim Brown (1965) Leroy Kelly (1968-71) Brown (11-1-59 vs. Balt.), 5 TD e Games Scoring Lou Groza (1950) 9-(1959) 2 15 Jim Brown (1957-65) Leroy Kelly (1964-73) Gary Collins (1962-71) Ray Renfro (1952-63) Jim Brown (11-25-51 vs. Chi. Brs.) Jim Brown (1965) E Games Scoring Touchdowns Jim Brown (1965)
Gene Hickerson (1958-60, 62-73) e Games Don Cockroft (1968-80)* Walter Johnson (1965-76) S Lou Groza (1950-59, 61-67), 641 PAT, 234 FG, 1 TD Don Cockroft (1968-80),* 432 PAT, 216 FG Jim Brown (1957-65) 126 TD Leroy Kelly (1964-73) 90 TD Jim Brown (1965) Leroy Kelly (1968-71) Brown (11-1-59 vs. Balt.), 5 TD e Games Scoring Lou Groza (1950) 9-(1959) 2 15 Jim Brown (1957-65) Leroy Kelly (1964-73) Gary Collins (1962-71) Ray Renfro (1952-63) Jim Brown (11-25-51 vs. Chi. Brs.) Jim Brown (1965) E Games Scoring Touchdowns Jim Brown (1965)
Gene Hickerson (1958-60, 62-73) e Games Don Cockroft (1968-80)* Walter Johnson (1965-76) S Lou Groza (1950-59, 61-67), 641 PAT, 234 FG, 1 TD Don Cockroft (1968-80),* 432 PAT, 216 FG Jim Brown (1957-65) 126 TD Leroy Kelly (1964-73) 90 TD Jim Brown (1965) Leroy Kelly (1968-71) Brown (11-1-59 vs. Balt.), 5 TD e Games Scoring Lou Groza (1950) 9-(1959) 2 15 Jim Brown (1957-65) Leroy Kelly (1964-73) Gary Collins (1962-71) Ray Renfro (1952-63) Jim Brown (11-25-51 vs. Chi. Brs.) Jim Brown (1965) E Games Scoring Touchdowns Jim Brown (1965)
e Games Don Cockroft (1968-80)* Walter Johnson (1965-76) s Lou Groza (1950-59, 61-67), 641 PAT, 234 FG, 1 TD Don Cockroft (1968-80),* 432 PAT, 216 FG Jim Brown (1957-65) 126 TD Leroy Kelly (1964-73) 90 TD Jim Brown (1965) Leroy Kelly (1968) Dub Jones (11-25-51 vs. Chi. Brs.), 6 TD Jim Brown (1957-65) Leroy Kelly (1964-73) Gary Collins (1962-71) Ray Renfro (1952-63) Jim Brown (1955) Leroy Kelly (1968) Dub Jones (11-25-51 vs. Chi. Brs.) Jim Brown (11-159 vs. Balt.) e Games Scoring Touchdowns Jim Brown (1965)
Don Cockroft (1968-80)* Walter Johnson (1965-76) S Lou Groza (1950-59, 61-67), 641 PAT, 234 FG, 1 TD Don Cockroft (1968-80),* 432 PAT, 216 FG Jim Brown (1957-65) 126 TD Leroy Kelly (1964-73) 90 TD Jim Brown (1965) Leroy Kelly (1968) Dub Jones (11-25-51 vs. Chi. Brs.), 6 TD Jim Brown (1957-65) Leroy Kelly (1964-73) Gary Collins (1962-71) Ray Renfro (1952-63) Jim Brown (19-55) Leroy Kelly (1968) Dub Jones (11-25-51 vs. Chi. Brs.) Jim Brown (19-15-51 vs. Chi. Brs.) Jim Brown (1965) Lerog Kelly (1968) Dub Jones (11-25-51 vs. Chi. Brs.) Jim Brown (1965) Leroy Kelly (1966) Dub Jones (11-25-51 vs. Chi. Brs.) Jim Brown (1965)
Walter Johnson (1965-76) S Lou Groza (1950-59, 61-67), 641 PAT, 234 FG, 1 TD Don Cockroft (1968-80),* 432 PAT, 216 FG Jim Brown (1957-65) 126 TD Leroy Kelly (1964-73) 90 TD Jim Brown (1965) Leroy Kelly (1968) Dub Jones (11-25-51 vs. Chi. Brs.), 6 TD Jim Brown (11-1-59 vs. Balt.), 5 TD e Games Scoring Lou Groza (1950) 9-(1959) 2 TS Jim Brown (1957-65) Leroy Kelly (1964-73) Gary Collins (1962-71) Ray Renfro (1952-63) Jim Brown (1965) Leroy Kelly (1968) Dub Jones (11-25-51 vs. Chi. Brs.) Jim Brown (11-159 vs. Balt.) e Games Scoring Touchdowns Jim Brown (1965)
s Lou Groza (1950-59, 61-67), 641 PAT, 234 FG, 1 TD Don Cockroft (1968-80),* 432 PAT, 216 FG Jim Brown (1957-65) 126 TD Leroy Kelly (1964-73) 90 TD Jim Brown (1965) Leroy Kelly (1968) Dub Jones (11-25-51 vs. Chi. Brs.), 6 TD Jim Brown (11-1-59 vs. Balt.), 5 TD e Games Scoring Lou Groza (1950) 9-(1959) 2 15 Jim Brown (1957-65) Leroy Kelly (1964-73) Gary Collins (1962-71) Ray Renfro (1952-63) Jim Brown (1955) Leroy Kelly (1968) Dub Jones (11-25-51 vs. Chi. Brs.) Jim Brown (1965) e Games Scoring Touchdowns Jim Brown (1965)
Lou Groza (1950-59, 61-67), 641 PAT, 234 FG, 1 TD Don Cockroft (1968-80),* 432 PAT, 216 FG Jim Brown (1957-65) 126 TD Leroy Kelly (1964-73) 90 TD Jim Brown (1965) Leroy Kelly (1968) Dub Jones (11-25-51 vs. Chi. Brs.), 6 TD Jim Brown (11-1-59 vs. Balt.), 5 TD e Games Scoring Lou Groza (1950) 9-(1959) 2 15 Jim Brown (1957-65) Leroy Kelly (1964-73) Gary Collins (1962-71) Ray Renfro (1952-63) Jim Brown (1965) Leroy Kelly (1968) Dub Jones (11-25-51 vs. Chi. Brs.) Jim Brown (11-1-59 vs. Balt.) e Games Scoring Touchdowns Jim Brown (1965)
Lou Groza (1950-59, 61-67), 641 PAT, 234 FG, 1 TD Don Cockroft (1968-80),* 432 PAT, 216 FG Jim Brown (1957-65) 126 TD Leroy Kelly (1964-73) 90 TD Jim Brown (1965) Leroy Kelly (1968) Dub Jones (11-25-51 vs. Chi. Brs.), 6 TD Jim Brown (11-1-59 vs. Balt.), 5 TD e Games Scoring Lou Groza (1950) 9-(1959) 2 15 Jim Brown (1957-65) Leroy Kelly (1964-73) Gary Collins (1962-71) Ray Renfro (1952-63) Jim Brown (1965) Leroy Kelly (1968) Dub Jones (11-25-51 vs. Chi. Brs.) Jim Brown (11-1-59 vs. Balt.) e Games Scoring Touchdowns Jim Brown (1965)
Don Cockroft (1968-80),* 432 PAT, 216 FG Jim Brown (1957-65) 126 TD Leroy Kelly (1964-73) 90 TD Jim Brown (1965) Leroy Kelly (1968) Dub Jones (11-25-51 vs. Chi. Brs.), 6 TD Jim Brown (11-1-59 vs. Balt.), 5 TD e Games Scoring Lou Groza (1950) 9-(1959) 2 15 Jim Brown (1957-65) Leroy Kelly (1964-73) Gary Collins (1962-71) Ray Renfro (1952-63) Jim Brown (1965) Leroy Kelly (1968) Dub Jones (11-25-51 vs. Chi. Brs.) Jim Brown (1965) e Games Scoring Touchdowns Jim Brown (1965)
Jim Brown (1957-65) 126 TD Leroy Kelly (1964-73) 90 TD Jim Brown (1965) Leroy Kelly (1968) Dub Jones (11-25-51 vs. Chi. Brs.), 6 TD Jim Brown (11-1-59 vs. Balt.), 5 TD e Games Scoring Lou Groza (1950) 9-(1959) 2 15 Jim Brown (1957-65) Leroy Kelly (1964-73) Gary Collins (1962-71) Ray Renfro (1952-63) Jim Brown (1965) Leroy Kelly (1968) Dub Jones (11-25-51 vs. Chi. Brs.) Jim Brown (1965) e Games Scoring Touchdowns Jim Brown (1965)
Leroy Kelly (1964-73) 90 TD Jim Brown (1965) Leroy Kelly (1968) Dub Jones (11-25-51 vs. Chi. Brs.), 6 TD Jim Brown (11-1-59 vs. Balt.), 5 TD e Games Scoring Lou Groza (1950) 9-(1959) 2 15 Jim Brown (1957-65) Leroy Kelly (1964-73) Gary Collins (1962-71) Ray Renfro (1952-63) Jim Brown (1965) Leroy Kelly (1968) Dub Jones (11-25-51 vs. Chi. Brs.) Jim Brown (1965) E Games Scoring Touchdowns Jim Brown (1965)
Jim Brown (1965) Leroy Kelly (1968) Dub Jones (11-25-51 vs. Chi. Brs.), 6 TD Jim Brown (11-1-59 vs. Balt.), 5 TD e Games Scoring Lou Groza (1950) 9-(1959) 2 15 Jim Brown (1957-65) Leroy Kelly (1964-73) Gary Collins (1962-71) Ray Renfro (1952-63) Jim Brown (1965) Leroy Kelly (1968) Dub Jones (11-25-51 vs. Chi. Brs.) Jim Brown (1965) e Games Scoring Touchdowns Jim Brown (1965)
Leroy Kelly (1968) Dub Jones (11-25-51 vs. Chi. Brs.), 6 TD Jim Brown (11-1-59 vs. Balt.), 5 TD e Games Scoring Lou Groza (1950) 9-(1959) 2 Jim Brown (1957-65) Leroy Kelly (1964-73) Gary Collins (1962-71) Ray Renfro (1952-63) Jim Brown (1965) Leroy Kelly (1968) Dub Jones (11-25-51 vs. Chi. Brs.) Jim Brown (191-159 vs. Balt.) e Games Scoring Touchdowns Jim Brown (1965)
Dub Jones (11-25-51 vs. Chi. Brs.), 6 TD Jim Brown (11-1-59 vs. Balt.), 5 TD e Games Scoring Lou Groza (1950) 9-(1959) 2 Jim Brown (1957-65) Leroy Kelly (1964-73) Gary Collins (1962-71) Ray Renfro (1952-63) Jim Brown (1965) Leroy Kelly (1968) Dub Jones (11-25-51 vs. Chi. Brs.) Jim Brown (11-1-59 vs. Balt.) e Games Scoring Touchdowns Jim Brown (1965)
Jim Brown (11-1-59 vs. Balt.), 5 TD e Games Scoring Lou Groza (1950) 9-(1959) 2 15 Jim Brown (1957-65) Leroy Kelly (1964-73) Gary Collins (1962-71) Ray Renfro (1952-63) Jim Brown (1965) Leroy Kelly (1968) Dub Jones (11-25-51 vs. Chi. Brs.) Jim Brown (11-1:59 vs. Balt.) te Games Scoring Touchdowns Jim Brown (1965)
e Games Scoring Lou Groza (1950) 9-(1959) 2 35 Jim Brown (1957-65) Leroy Kelly (1964-73) Gary Collins (1962-71) Ray Renfro (1952-63) Jim Brown (1965) Leroy Kelly (1968) Dub Jones (11-25-51 vs. Chi. Brs.) Jim Brown (11-1-59 vs. Balt.) re Games Scoring Touchdowns Jim Brown (1965)
Lou Groza (1950) 9-(1959) 2 Jim Brown (1957-65) Leroy Kelly (1964-73) Gary Collins (1962-71) Ray Renfro (1952-63) Jim Brown (1965) Leroy Kelly (1968) Dub Jones (11-25-51 vs. Chi. Brs.) Jim Brown (11-1-59 vs. Balt.) re Games Scoring Touchdowns Jim Brown (1965)
Lou Groza (1950) 9-(1959) 2 Jim Brown (1957-65) Leroy Kelly (1964-73) Gary Collins (1962-71) Ray Renfro (1952-63) Jim Brown (1965) Leroy Kelly (1968) Dub Jones (11-25-51 vs. Chi. Brs.) Jim Brown (11-1-59 vs. Balt.) re Games Scoring Touchdowns Jim Brown (1965)
IS Jim Brown (1957-65) Leroy Kelly (1964-73) Gary Collins (1962-71) Ray Renfro (1952-63) Jim Brown (1965) Leroy Kelly (1968) Dub Jones (11-25-51 vs. Chi. Brs.) Jim Brown (11-1-59 vs. Balt.) Is Games Scoring Touchdowns Jim Brown (1965)
Jim Brown (1957-65) Leroy Kelly (1964-73) Gary Collins (1962-71) Ray Renfro (1952-63) Jim Brown (1965) Leroy Kelly (1968) Dub Jones (11-25-51 vs. Chi. Brs.) Jim Brown (11-1-59 vs. Balt.) re Games Scoring Touchdowns Jim Brown (1965)
Leroy Kelly (1964-73) Gary Collins (1962-71) Ray Renfro (1952-63) Jim Brown (1965) Leroy Kelly (1968) Dub Jones (11-25-51 vs. Chi. Brs.) Jim Brown (11-1-59 vs. Balt.) e Games Scoring Touchdowns Jim Brown (1965)
Gary Collins (1962-71) Ray Renfro (1952-63) Jim Brown (1965) Leroy Kelly (1968) Dub Jones (11-25-51 vs. Chi. Brs.) Jim Brown (11-1-59 vs. Balt.) re Games Scoring Touchdowns Jim Brown (1965)
Ray Renfro (1952-63) Jim Brown (1965) Leroy Kelly (1968) Dub Jones (11-25-51 vs. Chi. Brs.) Jim Brown (11-1-59 vs. Balt.) re Games Scoring Touchdowns Jim Brown (1965)
Jim Brown (1965) Leroy Kelly (1968) Dub Jones (11-25-51 vs. Chi. Brs.) Jim Brown (11-1-59 vs. Balt.) e Games Scoring Touchdowns Jim Brown (1965)
Leroy Kelly (1968) Dub Jones (11-25-51 vs. Chi. Brs.) Jim Brown (11-1-59 vs. Balt.) e Games Scoring Touchdowns Jim Brown (1965)
Dub Jones (11-25-51 vs. Chi, Brs.) Jim Brown (11-1-59 vs. Balt.) e Games Scoring Touchdowns Jim Brown (1965)
Jim Brown (11-1-59 vs. Balt.) e Games Scoring Touchdowns Jim Brown (1965)
e Games Scoring Touchdowns Jim Brown (1965)
Jim Brown (1965)
Leroy Kelly (1968)
r Touchdown
Lou Groza (1950-59, 61-67)
Don Cockroft (1968-80)*
Lou Groza (1966)
Lou Groza (1964)
Lou Groza (12-6-53 vs. N.Y.)
e PATs Made
Lou Groza (1963-66)
npted
Lou Groza (1950-59, 61-67)
Don Cockroft (1968-80)*
Lou Groza (1966)
Lou Groza (1964)
Lou Groza (12-6-53 vs. N.Y.)
Attempts
Lou Groza (1950-59, 61-67)
Don Cockroft (1968-80)*
Lou Groza (1952, 64)
Lou Groza (1962)
Don Cockroft (1973)
Don Cockroft (10-19-75 vs. Den.)
1050 50 51 57
Lou Groza (1950-59, 61-67)
Don Cockroft (1968-80)*
Lou Groza (1953)
Lou Groza (1964)
Don Cockroft (1972, 73)
Don Cockroft (10-19-75 vs. Den.)
oal
Don Cockroft (10-29-72 vs. Den.)
Lou Groza (10-12-52 vs. N.Y.)

Advise Field Goals 16 Don Cockroft (1974) 11-(1975) 5 Austion of the product of	Most Con	secutive	Games Field Goals Made Lou Groza (1950) 10-(1951) 4
August Status August S	Most Con	secutive	Field Goals
Most Rushing Attempts Career 2.359 Jim Brown (1957-65) 1.727 Leroy Kelly (1964-73) Season 305 Jim Brown (10-12-58 vs. Chi. Cards.) 34 Jim Brown (10-12-58 vs. Chi. Cards.) 34 34 Jim Brown (10-12-58 vs. Chi. Cards.) 34 34 Jim Brown (1963) 55 7.274 Leroy Kelly (1964-73) Season 1.654 Jim Brown (1965) 5 7.274 Leroy Kelly (1964-73) Season 1.654 Jim Brown (192-57 vs. L.A.) 237 Jim Brown (11-24-57 vs. L.A.) 232 30 yards Bobby Mitchell (11-15-59 vs. Wash.) 232 230 Jim Brown (192-65) 74 Career 106 Jim Brown (1957-65) 74 Leroy Kelly (1964-73) Season 17 Jim Brown (11-25-51 vs. Chi. Brs.) 4 Jim Brown (11957-65) 74 Career 104 Jim Brown (11-25-51 vs. Chi. Brs.) 4 Jim Brown (11-15-55 vs. Chi. Cards.) 4 Jim Brown (1	DIICHI		Don Cockrott (1974) 11-(1975) 5
Career 2.359 Jim Brown (1957-65) 1,727 Leroy Kelly (1964-73) Season 305 Jim Brown (10-4.59 vs. Chi. Cards.) 34 Jim Brown (10-4.59 vs. Chi. Cards.) 34 Jim Brown (10-12-58 vs. Chi. Cards.) 34 Jim Brown (10-12-58 vs. Chi. Cards.) 34 Jim Brown (1967-65) 7.274 Leroy Kelly (1964-73) Season 1.863 Jim Brown (1965) Game 237 Jim Brown (1965) Game 237 Jim Brown (1965) Game 237 Jim Brown (11-24-57 vs. LA.) 238 Bobby Mitchell (11-15-59 vs. Wash.) 232 Bobby Mitchell (11-15-59 vs. Wash.) 232 Jim Brown (9-22-63 vs. Dall.) 232 Bobby Mitchell (11-15-59 vs. Wash.) TD 80 yards Jim Brown (1957-65) 74 Leroy Kelly (1964-73) Season 17 Jim Brown (1957-65) 74 Leroy Kelly (1964-73) Season 17 Jim Brown (1957-65) 74 Leroy Kelly (1966) Game 5 Jim Brown (1957-65) 74 Leroy Kelly (1966) Game 5 Jim Brown (1957-65) 74 Leroy Kelly (1966) Game 5 Jim Brown (11-15-9 vs. Balt.) 4 Jim Brown (11-25-51 vs. Chi. Brs.) 4 Jim Brown (11-25-58 vs. Chi. Cards.) 4 Jim Brown (11-16-25 vs. St.L.) 4 Jim Brown (11-16-25 vs. L.A.) 4 Jim Brown (11-16-25 vs. St.L.) 4 Jim Brown (11-16-25 vs. Chi. Cards.) 4 Jim Brown (11-16-25 vs. St.L.) 4 Jim Brown (1957-65). 2,355+12,312 4.77 Greg Pruitt (127-168 vs. N.Y.) Most Consecutive Games Touchdowns Rushing 9 Leroy Kelly (1968) 7 Jim Brown (1957-1, (1958) 6; (1962) 2, (1963) 5 Best Rushing Average (At Least 450 Attempts) Career 5.22 Jim Brown (1957-6). 2,355+12,312 4.77 Greg Pruitt (1973-80), * 1,127-5,372 Season 6.40 Jim Brown (1957-6). 2,355+12,312 4.77 Greg Pruitt (1973-80), * 1,127-5,372 Season 554 Brian Sipe (1974-80)* 1,555 Frank Ryan (1962-68) Season 554 Brian Sipe (1974-80)* 1,575 Frank Ryan (1962-68) Season 554 Brian Sipe (1979) Game 49 Otto Graham (10-4-52 vs. Pitt.) Most Passes Completion 13 Brian Sipe (1979) Game 30 Brian Sipe (1979) Game 30 Brian Sipe (1979) Game 40 Otto Graham (10-4-52 vs. Pitt.) 12 Brian Sipe (1920) 3,793 Brian Sipe (1974-80)* 13,499 Otto Graham (195-55) Season 337 Brian Sipe (1979) Game 401 Otto Graham (10-4-52 vs. Pitt.) 34 Brian Sipe			
1,727 Leroy Kelly (1964-73) Season 305 Jim Brown (1963) 291 Jim Brown (10-4:58 vs. Chi. Cards.) 34 Jim Brown (11:2-58 vs. Chi. Cards.) 34 Jim Brown (11:19-61 vs. Phil.) Wost Yards Rushing Career 12,312 Jim Brown (1963) Career 12,312 Jim Brown (1963) Season 1,863 Jim Brown (1963) 1.544 Jim Brown (11:24-57 vs. LA.) 232 Bobby Mitchell (11:15:59 vs. Wash.) 232 Jim Brown (192-63 vs. Dall.) 232 Bobby Mitchell (11:15:59 vs. Wash.) 232 Jim Brown (1957-65) 74 Leroy Kelly (1964-73) Season 1,36 Jim Brown (1957-65) 74 Career 106 Jim Brown (1957-65) 74 Career 106 Jim Brown (1957-65) 74 Career 106 Jim Brown (1957-65) 74 Career 10 Jim Brown (1956, 65) 16 Career 10 Jim Brown (10-26-58 vs. Chi. Cards.) 4 Jim Brown (11-24-57 vs. LA) 4 Jim Brown (11-24-57 vs. LA) 4 Jim Brown (11-24-57 vs. Chi. Brs.) 4 <t< th=""><th></th><th></th><th></th></t<>			
291 Jim Brown (1963) Same 37 Jim Brown (10-12-58 vs. Chi. Cards.) 34 Jim Brown (10-12-58 vs. Chi. Cards.) 34 Jim Brown (1977-65) Career 12.312 Jim Brown (1963) 1.544 Jim Brown (11-24-57 vs. L.A.) 237 Jim Brown (11-24-57 vs. L.A.) 237 Jim Brown (11-15-59 vs. Wash.) 232 Bobby Mitchell (11-15-59 vs. Wash.) 232 Jim Brown (1922-63 vs. Dall.) 214 Greg Pruitt (12-14-75 vs. K.C.) Longest Rushing Pays 90 yards Bobby Mitchell (11-15-59 vs. Wash.) TD 80 yards Jim Brown (1957-65) 74 Leroy Kelly (1964-73) Season 17 90 yards Bobby Mitchell (11-15-59 vs. Wash.) TD 80 yards Jim Brown (11-15-9 vs. Balt.) 12 Leroy Kelly (1964-73) Season 17 131 Brown (1957-65) 74 Leroy Kelly (1964-73) Season 17 14 Dub Jones (11-25-59 vs. Chi. Cards.) 4 Jim Brown (11-15-59 vs. Chi. Brs.) <t< th=""><th>Career</th><th></th><th></th></t<>	Career		
Same 37 Jim Brown (10.4:58 vs. Chi. Cards.) 34 34 Jim Brown (10.12:58 vs. Chi. Cards.) 34 Jim Brown (1957-65) 7.274 Career 12.312 Jim Brown (1957-65) 7.274 Leroy Kelly (1964-73) Season 1.863 Jim Brown (11-961 vs. Phil.) Season 1.863 Jim Brown (11-961 vs. Phil.) 237 Jim Brown (11-961 vs. Phil.) 232 Bobby Mitchell (11-15:59 vs. Wash.) 232 Bobby Mitchell (11-15:59 vs. Wash.) 232 Jim Brown (1957-65) 74 Leroy Kelly (1964-73) Season 17 Jim Brown (1957-65) 74 Leroy Kelly (1964-73) Season 17 Jim Brown (1957-65) 36 36 Game 5 Jim Brown (1957-65) 36 36 Game 5 Jim Brown (11-1961 vs. Phil.) 4 Jim Brown (11-1965 vs. LA) 4 Jim Brown (1957) 1, (1958) 6; (1962) 2, (1963) 5 37 Jim Brown (1957) 1, (1958) 6; (1962) 2, (1963) 5 Game 5 Jim Brown (1957) 1, (1958) 6; (1962) 2, (1963) 5 3 5 Det brown (1957-56), 2.359-12.312	Season		
34 Jim Brown (10-12-58 vs. Chi. Cards.) 34 Jim Brown (1957-65) Career 12,312 Jim Brown (1957-65) 7.274 Leroy Kelly (1964-73) Season 1,863 Jim Brown (1953) 1.544 Jim Brown (11-24-57 vs. L.A.) 237 Jim Brown (11-15-58) vs. Wash.) 232 Bobby Mitchell (11-15-59 vs. Wash.) 232 Jim Brown (9-22-63 vs. Dall.) 214 Greg Pruitt (12-14-75 vs. K.C.) Longest Rushing Plays 90 yards 90 yards Bobby Mitchell (11-15-59 vs. Wash.) TD 80 yards Jim Brown (1957-65) 74 Leroy Kelly (1968-73) Season 15 Most Touchdowns Rushing Career 106 Jim Brown (11-25-51 vs. Chi. Brs.) 4 Jim Brown (11-26-58 vs. Chi. Cards.) 5 Leroy Kelly (12-168 vs. N.Y.)			
34 Jim Brown (11-19-61 vs. Phil.) Wost Yards Rushing T.274 Leroy Kelly (1964-73) Season 1,863 Jim Brown (1965) Game 237 Jim Brown (11-24-57 vs. L.A.) 237 Jim Brown (11-961 vs. Phil.) 232 Bobby Mitchell (11-15-59 vs. Wash.) 232 Jim Brown (12-26-30 vs. Dal.) 214 Greg Pruitt (12-14-75 vs. K.C.) Longest Rushing Plays 90 yards Bobby Mitchell (11-15-59 vs. Wash.) TD 80 yards 90 yards Bobby Mitchell (11-15-59 vs. Wash.) TD 80 yards 90 yards Bobby Mitchell (11-15-59 vs. Wash.) TD 80 yards 90 yards Bobby Mitchell (11-15-59 vs. Wash.) TD 80 yards 90 yards Jim Brown (1957-65) 74 Career 106 Jim Brown (1957-85) 74 Leroy Kelly (1964-73) Season 17 Jim Brown (11-25-51 vs. Chi. Brs.) 4 Jim Brown (11-25-51 vs. Chi. Brs.) 4 4 Jim Brown (11-26-58 vs. Chi. Cards.) 4 Jim Brown (11-26-58 vs. St.L.) 4 4 Jim B	Game		
Career 12.312 Jum Brown (1957-65) 7.274 Leroy Kelly (1964-73) Season 1.863 Jim Brown (1963) 1.544 Jim Brown (1963) Game 237 Jim Brown (11-24-57 vs. L.A.) 232 Bobby Mitchell (11-15-59 vs. Wash.) 232 Jim Brown (12-24-53 vs. Dall.) 214 Greg Pruitt (12-14-75 vs. K.C.) Longest Rushing Plays 90 yards Bobby Mitchell (11-15-59 vs. Wash.) TD 80 yards Jim Brown (9-15-63 vs. Wash.) TD Most Touchdowns Rushing Career 106 Jim Brown (1957-65) 74 Leroy Kelly (1964-73) Season 17 Jim Brown (1957-65) 74 Leroy Kelly (1968-65) 16 Leroy Kelly (1968-75) 74 Leroy Kelly (1964-73) Season 17 Jim Brown (11-25-51 vs. Chi. Brs.) 4 Jim Brown (11-25-57 vs. Chi. Brs.) 4 Jim Brown (11-25-57 vs. Chi. Brs.) 4 Jim Brown (11-26-58 vs. Chi. Cards.) 4 Jim Brown (11-26-58 vs. Chi. Cards.) 4 Jim Brown (11-24-57 vs. L.A.) 4 Jim Brown (11-24-57 vs. Chi. Brs.) 4 Jim Brown (11-24-57 vs. Chi. Brs.) 4 Jim Brown (11-24-57 vs. Chi. Brs.) 5 Best Rushing Average (At Least 450 Attempts) Career 5.22 Jim Brown (1957) 1, (1958) 6; (1962) 2, (1963) 5 Best Rushing Average (At Least 450 Attempts) Career 5.22 Jim Brown (1957-85), 2,359-12,312 4.77 Greg Pruitt (1973-80), *1,127-5,372 Season 6.40 Jim Brown (1953) 257-1,527 Game 17.09 Marion Motley (10-29-50 vs. Pitt.) 11-188 16.57 Bobby Mitchell (11-15-59 vs. Wash.) 14-232 PASSING Most Passing Attempts Career 2,191 Brian Sipe (1974-80)* 1,755 Frank Ryan (1962-68) Season 354 Brian Sipe (1974-80)* 1,755 Frank Ryan (1962-68) Season 337 Brian Sipe (1974-80)* 1,255 Frank Ryan (1962-68) Season 337 Brian Sipe (1974-80)* 1,28 Brian Sipe (10-26-80 vs. Pitt.) Most Consecutive Completions 3 Brian Sipe (10-26-80 vs. Pitt.) Most Consecutive Completions 3 Brian Sipe (10-27-80 vs. N.Y.J.) 2 Brian Sipe (10-26-80 vs. Pitt.) Most Consecutive Completions 3 Brian Sipe (10-24-76 vs. S.D.) 1			
7,274 Leroy Kelly (1964-73) Season 1,863 Jim Brown (1965) Game 237 Jim Brown (11-24-57 vs. L.A.) 237 Jim Brown (11-19-61 vs. Phil.) 232 Jib Brown (11-19-61 vs. Phil.) 232 Jib Brown (9-22-63 vs. Oall.) 214 Greg Pruitt (12-14-75 vs. K.C.) Longest Rushing Plays 90 yards 90 yards Bobby Mitchell (11-15-59 vs. Wash.) TD 80 yards Jim Brown (9-76-65) 74 Leroy Kelly (1964-73) Season 17 90 yards Jim Brown (1957-65) 74 Leroy Kelly (1964-73) Season 17 9 Jim Brown (11-24-57 vs. CA.) 9 Jim Brown (11-24-57 vs. LA.) 4 Jim Brown (11-24-57 vs. LA.) 9 Leroy Kelly (1968) 7 Jim Brown (11-24-57 vs. LA.) 8 <td< td=""><td>Most Yar</td><td>ds Rushi</td><td>ing</td></td<>	Most Yar	ds Rushi	ing
Season 1,863 Jim Brown (1963) 1,544 Jim Brown (11-24-57 vs. L.A.) 237 Jim Brown (11-24-57 vs. L.A.) 238 Bobby Mitchell (11-15-59 vs. Wash.) 239 Jim Brown (9-22-63 vs. Dall.) 231 Jim Brown (9-22-63 vs. Call.) 232 Jim Brown (9-26-63 vs. Wash.) TD 80 yards Bobby Mitchell (11-15-59 vs. Wash.) TD 80 yards Jim Brown (1957-65) 74 Leroy Kelly (1964.73) Season 17 Jim Brown (1957.65) 74 Leroy Kelly (1968.65) 6ame 5 Jim Brown (10-26-58 vs. Chi. Cards.) 4 Jim Brown (10-26-58 vs. Chi. Cards.) 4 4 Jim Brown (10-26-58 vs. Chi. Cards.) 4 4 Jim Brown (1957.65) 2,359-12,312 5 Jim Brown (1957.65) 2,359-12,312 6 Jim Brown (1958.057.1,527 Game 17.09 Marion Motley (10-29-50 vs. Pitt.) 6 Jim Brown (1958.057.1,527 Game 17.09 Marion Motley (10-29-50 vs. Pitt.) 7	Career		
1,544 Jim Brown (11:24:57 vs. L.A.) 237 Jim Brown (11:19-61 vs. Phil.) 232 Jim Brown (11:19-61 vs. Phil.) 232 Jim Brown (9:22:63 vs. Dall.) 214 Greg Pruitt (12:14:75 vs. K.C.) Longest Rushing Plays 90 yards 90 yards Bobby Mitchell (11:15:59 vs. Wash.) TD 80 yards Jim Brown (9:27:65) 7 Leroy Kelly (1964:73) Season 17 90 yards Jim Brown (1957:65) 74 Leroy Kelly (1964:73) Season 17 90 yards Jim Brown (11:12:55) vs. Chi. Brs.) 9 Leroy Kelly (1968) Game 5 9 Leroy Kelly (1964:73) 9 Leroy Kelly (1968) Game 5 9 Leroy Kelly (1968) 9 Leroy Kelly (12:1-88 vs. N.Y.) Most Consecutive Games Touchdowns Rushing 9 Leroy Kelly (1963) 7 Jim Brown (1957) 1, (1958) 6; (1962) 2, (1963) 5 Best Rushing Attempts Career 5.22 10 Brian Brown (1957:455), 2,359:12,312	Casson		
237 Jim Brown (11-19-61 vs. Phil.) 232 Bobby Mitchell (11-15-59 vs. Wash.) 234 Greg Pruitt (12-14-75 vs. K.C.) Longest Rushing Plays 90 yards Bobby Mitchell (11-15-59 vs. Wash.) TD 80 yards Jim Brown (9-15-63 vs. Wash.) TD Most Touchdowns Rushing Career 106 Jim Brown (1957-65) 74 Leroy Kelly (1964-73) Season 17 Jim Brown (1957-65) 74 Leroy Kelly (1968-65) 16 Leroy Kelly (1968-65) 16 Leroy Kelly (1968-75) 36 and 5 Jim Brown (11-25-51 vs. Chi. Brs.) 4 Jim Brown (11-25-51 vs. Chi. Brs.) 4 Jim Brown (11-25-57 vs. L.A.) 4 Jim Brown (11-25-58 vs. Chi. Cards.) 4 Jim Brown (11-19-61 vs. Phil.) 4 Leroy Kelly (1968) 7 Jim Brown (11-19-61 vs. Phil.) 4 Leroy Kelly (1968) 7 Jim Brown (1957) 1, (1958) 6; (1962) 2, (1963) 5 Best Rushing Average (At Least 450 Attempts) Career 5.22 Jim Brown (1957) 5, 2,359-12,312 4.77 Greg Pruitt (1973-80), * 1,127-5,372 Season 6.40 Jim Brown (1953) 257-1,527 Game 17.09 Marion Motley (10-29-50 vs. Pitt.) 11-188 16.57 Bobby Mitchell (11-15-59 vs. Wash.) 14-232 PASSING Most Passing Attempts Career 2.191 Brian Sipe (1974-80)* 1,755 Frank Ryan (1962-68) Season 337 Brian Sipe (1974-80)* 1,755 Frank Ryan (1962-68) Season 337 Brian Sipe (1974-80)* 9 Game 49 Otto Graham (10-4-52 vs. Pitt.) 46 Brian Sipe (1979) Game 30 Brian Sipe (1974-80)* 13 Brian Sipe (10-28-76 vs. N.Y.J.) 28 Brian Sipe (10-28-76 vs. N.Y.J.) 29 Brian Sipe (10-28-76 vs. N.Y.J.) 21 Brian Sipe (10-24-76 vs. S.D.) 22 Brian Sipe (10-24-76 vs. S.D.) 23 Brian Sipe (10-24-76 vs. S.D.) 24 Brian Sipe (10-24-76 vs. S.D.) 25 Brian Sipe (10-24-76 vs. S.D.) 26 Brian Sipe (10-24-76 vs. S.D.) 27 Brian Sipe (10-24-76 vs. S.D.) 28 Brian Sipe (10-24-76 vs. S.D.) 29 Brian Sipe (10-24-76 vs. S.D.) 20 Brian Sipe (10-24-76 vs. S.D.) 21 Brian Sipe (10-24-76 vs. S.D.) 22 Brian	Season		
232 Bobby Mitchell (11-15-59 vs. Wash.) 234 Greg Pruitt (12-14-75 vs. K.C.) Longest Rushing Plays 90 yards 90 yards Bobby Mitchell (11-15-59 vs. Wash.) TD 80 yards Jim Brown (9-15-63) vs. Wash.) TD Most Touchdowns Rushing Career 106 Jim Brown (1957-65) Season 17 Jim Brown (11-5-9 vs. Balt.) Game 5 4 Dub Jones (11-25-17 vs. Chi. Brs.) 4 Jim Brown (11-24-57 vs. LA.) 4 Jim Brown (11-18-62 vs. St.L.) 4 Jim Brown (11-18-62 vs. St.L.) 4 Jim Brown (11-18-62 vs. St.L.) 4 Leroy Kelly (1968) 7 Jim Brown (1957-65). (2,359-12,312 6 7 Jim Brown (1963) 291-1,863 5.94 Jim Brown (1963) 257-1,527 Game 7.09 Marion Motley (10-29-50 vs. Pitt.) Game 17.05 Frank Ryan (1962-68) Season 554 Brian Sipe (1974-80)* 1.755 Frank Ryan (1962-68) Season 554<	Game	237	Jim Brown (11-24-57 vs. L.A.)
212 Jim Brown (9-22-63 vs. Dall.) 214 Greg Pruitt (12-14-75 vs. K.C.) Longest Rushing Plays 90 yards Bobby Mitchell (11-15-59 vs. Wash.) TD 80 yards Jim Brown (9157-65) 74 Leroy Kelly (1964-73) Season 17 Season 17 Jim Brown (1958, 65) 6ame 5 Jim Brown (11-25 vs. Balt.) 4 Dub Jones (11-25-71 vs. C.h., Brs.) 4 Jim Brown (11-2457 vs. L.A.) 4 Jim Brown (11-2457 vs. N.Y.) Most Consecutive Games Touchdowns Rushing 9 9 Leroy Kelly (1968) 7 Jim Brown (1152-169, vs. N.Y.) Most Consecutive Games Touchdowns Rushing 9 9 Leroy Kelly (197-11, (1958) 6; (1962) 2, (1963) 5 Best Rushing Average (At Least 450 Attempts) Career Career 5.22 Jim Brown (1957) 1, (1958) 6; (1962) 2, (1963) 5 Best Rushing Average (At Least 450 Attempts) Career Career 5.22 Jim Brown (1957) 4, (1955) 0, 2,359-12,312 Game 17.09 Mario Motips (10-29-50 vs. Pitt.) 11-188			Jim Brown (11-19-61 vs. Phil.)
214 Greg Pruitt (12:14:75 vs. K.C.) Longest Rushing Plays 90 yards 90 yards Jim Brown (9:15:63 vs. Wash.) TD 80 yards Jim Brown (1957:65) 74 Leroy Kelly (1968) Season 17 Jim Brown (1958, 65) 16 Leroy Kelly (1968) Game 5 Jim Brown (11:1:59 vs. LA.) 4 Dub Jones (11:2:551 vs. Chi. Brs.) 4 Jim Brown (10:2:6:8 vs. Chi. Cards.) 4 Jim Brown (11:1:8:62 vs. Stl.L.) 4 Leroy Kelly (1968) 7 Jim Brown (11:1:8:62 vs. Stl.L.) 4 Jim Brown (1957:1, (1958) 6; (1962) 2, (1963) 5 Best Rushing Average (At Least 450 Attempts) Career 5:22 7 Jim Brown (1957:65), 2:359:12:312 4:77 Greg Pruitt (1977:80), * 1,127:5,372 Season 6:40 Jim Brown (1958) 257:1,527 Game 17.09 Marion Motley (10:29:50 vs. Pitt.) 11:188 16:57 Bobby Mitchell (11:15:59 vs. Wash.) 14:232 PASSING Most Passing Attempts Career 2.191 Game			Jim Brown (9-22-63 vs. Dall.)
90 yards Bobby Mitchell (11-15-59 vs. Wash.) TD 80 yards Jim Brown (915-63 vs. Wash.) TD Most Touchdowns Rushing Career 106 Jim Brown (1957-65) 74 Leroy Kelly (1968) Season 17 Jim Brown (1958, 65) 16 Leroy Kelly (1968) Game 5 Jim Brown (11-25-51 vs. Chi. Brs.) 4 Dub Jones (11-25-51 vs. Chi. Brs.) 4 Jim Brown (11-2457 vs. LA.) 4 Jim Brown (11-2457 vs. LA.) 4 Jim Brown (11-19-61 vs. Phil.) 4 Jim Brown (11-19-61 vs. Phil.) 4 Jim Brown (11-19-68 vs. N.Y.) Most Consecutive Games Touchdowns Rushing 9 Leroy Kelly (1968) 7 Jim Brown (1957) 1, (1958) 6; (1962) 2, (1963) 5 Best Rushing Average (At Least 450 Attempts) Career 5.22 Jim Brown (1957-65), 2,359-12,312 4.77 Greg Pruitt (1973-80),* 1,127-5,372 Season 6.40 Jim Brown (1953) 257-1,527 Game 17.09 Marion Motley (10-29-50 vs. Pitt.) 11-188 16.57 Bobby Mitchell (11-15-59 vs. Wash.) 14-232 PASSING Most Passing Attempts Career 2,191 Brian Sipe (1974-80)* 1,755 Frank Ryan (1962-68) Season 554 Brian Sipe (1974-80)* 1,755 Frank Ryan (1962-68) Season 554 Brian Sipe (1974-80)* 1,755 Frank Ryan (1962-68) Season 554 Brian Sipe (1979) Game 49 Otto Graham (10-4-52 vs. Pitt.) 46 Brian Sipe (1979) Game 30 Brian Sipe (1974-80)* 286 Brian Sipe (1974-80)* 286 Brian Sipe (10-26-80 vs. Pitt.) Most Passes Completed Career 1,239 Brian Sipe (1974-80)* 286 Brian Sipe (10-26-80 vs. Pitt.) Most Consecutive Completions 13 Brian Sipe (10-26-80 vs. Pitt.) Most Yards Passing Career 15,207 Brian Sipe (1974-80)* 13,499 Otto Graham (10-4-52 vs. Pitt.) Most Yards Passing Career 15,207 Brian Sipe (1974-80)* 13,499 Otto Graham (1950-55) Season 4,132 Brian Sipe (1974-80)* 13,499 Otto Graham (10-4-52 vs. Pitt.) 391 Brian Sipe (10-24-76 vs. Mia.) Most Yards Passing Career 15,207 Brian Sipe (1974-80)* 13,499 Otto Graham (10-4-52 vs. Pitt.) 391 Brian Sipe (10-24-76 vs. Mia.) Most Yards Passing Career 15,207 Brian Sipe (1974-80)* 13,499 Otto Graham (10-4-52 vs. Pitt.) 391 Brian Sipe (10-24-76 vs. G.B.) Longest Pass Plays 87 vards Bill Nelsen (11-24-68 vs. Phil.) to M. Morin			
80 yards Jim Brown (9-15-63 vs. Wash.) TD Most Touchdowns Rushing Career 106 Jim Brown (1957-65) 74 Leroy Kelly (1964-73) Season 17 Jim Brown (1958, 65) Game 5 Jim Brown (11-159 vs. Balt.) 4 Dub Jones (11-2551 vs. Chi. Brs.) 4 Jim Brown (11-159 vs. Balt.) 4 Jim Brown (11-24-57 vs. Ch.) 4 Jim Brown (11-19-61 vs. Phil.) 4 Jim Brown (11-19-61 vs. Phil.) 4 Jim Brown (11-18-62 vs. St.L.) 4 Leroy Kelly (121-168 vs. N.Y.) Most Consecutive Games Touchdowns Rushing 9 Leroy Kelly (1968) 7 Jim Brown (1957) 1, (1958) 6; (1962) 2, (1963) 5 Best Rushing Average (At Least 450 Attempts) Career 5.22 Jim Brown (1957-65), 2, 559-12, 312 4.77 Greg Pruitt (1973-80),* 1, 127-5, 372 Season 6.40 Jim Brown (1963) 291-1, 863 5.94 Jim Brown (1958) 257-1, 527 Game 17.09 Marion Motley (10-29-50 vs. Pitt.) 11-188 16.57 Bobby Mitchell (11-15-59 vs. Wash.) 14-232 PASSING Most Passing Attempts Career 2, 191 Brian Sipe (1974-80)* 1,755 Frank Ryan (1962-68) Season 554 Brian Sipe (1974-80)* 1,755 Frank Ryan (1962-68) Season 554 Brian Sipe (1974-80)* 1,755 Frank Ryan (1962-68) Season 37 Brian Sipe (1974-80)* 207 Frank Ryan (1962-68) Season 337 Brian Sipe (1974-80)* 207 Frank Ryan (1962-68) Season 337 Brian Sipe (1974-80)* 218 Brian Sipe (1974-80)* 238 Brian Sipe (1974-80)* 248 Brian Sipe (1974-80)* 259 Brian Sipe (1974-80)* 28 Brian Sipe (10-26-80 vs. Pitt.) Most Yards Passing Career 15,207 Brian Sipe (1974-80)* 13 Brian Sipe (1974-80)* 14 Brian Sipe (10-24-76 vs. Sh.2) 21 Brian Sipe (10-24-	Longest	Rushing	Plays
Most Touchdowns Rushing Career 106 Jim Brown (1957-65) 74 Leroy Kelly (1964-73) Season 17 Jim Brown (11-59 vs. Balt.) 16 Leroy Kelly (1968) Game 5 Jim Brown (11-159 vs. Balt.) 4 Dub Jones (11-25-51 vs. Chi. Brs.) 4 Jim Brown (11-2457 vs. L.A.) 4 Jim Brown (11-2457 vs. LA.) 4 Jim Brown (11-2457 vs. LA.) 4 Jim Brown (11-2658 vs. Chi. Cards.) 4 Jim Brown (11-2658 vs. N.Y.) Most Consecutive Games Touchdowns Rushing 9 9 Leroy Kelly (1968) 7 Jim Brown (1957) 1, (1958) 6; (1962) 2, (1963) 5 Best Rushing Average (At Least 450 Attempts) Career 5.22 9 Leroy Kelly (10-29-50) vs. Pitt.) 6ame 17.09 17 Gim Brown (1953) 291-1,863 5.94 Jim Brown (1953) 291-1,863 5.57 Bobby Mitchell (11-15-59 vs. Wash.) 14-232 PASSING Most Passing Attempts Career 2,191	90) yards	Bobby Mitchell (11-15-59 vs. Wash.) TD
Career 106 Jim Brown (1957-65) 74 Leroy Kelly (1964-73) Season 17 Jim Brown (1958, 65) 16 Leroy Kelly (1968) Game 5 Jim Brown (11-25-51 vs. Chi. Brs.) 4 Jim Brown (11-24-57 vs. LA.) 4 Jim Brown (11-24-57 vs. LA.) 4 Jim Brown (11-19-61 vs. Phil.) 4 Jim Brown (11-19-61 vs. N.Y.) Most Consecutive Games Touchdowns Rushing 9 Leroy Kelly (1968) 7 Jim Brown (1957) 1, (1958) 6; (1962) 2, (1963) 5 Best Rushing Average (At Least 450 Attempts) Career 5.22 Jim Brown (1957-65), 2,359-12,312 4.77 Greg Pruitt (1973-80),* 1,127-5,372 Season 6.40 Jim Brown (1953) 257-1,527 Game 17.09 Marion Motley (10-29-50 vs. Pitt.) 11-188 16.57 Bobby Mitchell (11-15-59 vs. Wash.) 14-232 PASSING Most Passing Attempts Career 2,191 Brian Sipe (1974-80)* 1,755 Frank Ryan (1962-68) Season 554 Brian Sipe (1974-80)* 1,755 Frank Ryan (1962-68) Season 554 Brian Sipe (1979) Game 49 Otto Graham (10-4-52 vs. Pitt.) 46 Brian Sipe (1979) Game 30 Brian Sipe (1974-80)* 207 Frank Ryan (1962-68) Season 337 Brian Sipe (1974-80)* 2086 Brian Sipe (10-26-80 vs. Pitt.) Most Consecutive Completions 13 Brian Sipe (10-28-80 vs. N; J.) 22 Brian Sipe (10-28-80 vs. N; J.) 23 Brian Sipe (10-24-76 vs. N; J.) 24 Brian Sipe (10-24-76 vs. N; J.) 25 Brian Sipe (10-24-76 vs. N; J.) 24 Brian Sipe (10-24-76 vs. N; J.) 25 Brian Sipe (10-24-76 vs. N; J.) 24 Brian Sipe (10-24-76 vs. N; J.) 25 Brian Sipe (10-24-76 vs. N; J.) 26 Brian Sipe (10-24-76 vs. N; J.) 27 Brian Sipe (10-24-76 vs. N; J.) 28 Brian Sipe (10-24-76 vs. N; J.) 29 Brian Sipe (10-24-76 vs. N; J.) 21 Brian Sipe (10-24-76 vs. N; J.) 22 Brian Sipe (10-24-76 vs. N; J.) 23 Brian Sipe (10-24-76 vs. N; J.) 24 Brian Sipe (10-24-76 vs. N; J.) 25 Brian Sipe (10-24-76 vs. N; J.) 26 Brian Sipe (10-24-76 vs. N; J.) 27 Brian Sipe (10-24-76 vs. N; J.) 28 Brian Sipe (10-24-76 vs. N; J.) 29 Brian Sipe (10-24-76 vs. N; J.) 20 Brian Sipe (10-24-76 vs. N; J.) 21 Brian Sipe (10-24-76 vs. N; J.) 22 Brian Sipe (10-24-76 vs. N; J.) 23 Brian Si			
74 Leroy Kelly (1964-73) Season 17 Jim Brown (1958, 65) 6 Leroy Kelly (1968) Game 5 Jim Brown (11-25-51 vs. Chi. Brs.) 4 Jim Brown (11-26-57 vs. L.A.) 4 Jim Brown (11-1961 vs. Phil.) 4 Jim Brown (11-26-58 vs. Chi. Cards.) 4 Jim Brown (11-1961 vs. Phil.) 4 Jim Brown (11-1963 vs. N.Y.) Most Consecutive Games Touchdowns Rushing 9 9 Leroy Kelly (1968) 7 Jim Brown (1957) 1, (1958) 6; (1962) 2, (1963) 5 Best Rushing Average (At Least 450 Attempts) Career 5.22 5.24 Jim Brown (1957) 251, 2,359-12,312 4.77 Greg Pruitt (1973-80),* 1,127-5,372 Season 6.40 5.94 Jim Brown (1958) 257-1,527 Game 17.09 Marion Motley (10-29-50 vs. Pitt.) 11-188 16.57 Bobby Mitchell (11-15-59 vs. Wash.) 14-232 PASSING Most Passing Attempts Career 2,219 Game 49 Otto Graham (10-4-52 vs. Pitt.) Most Passes completed			
Season 17 Jim Brown (1958, 65) 16 Leroy Kelly (1968) Game 5 Jim Brown (11-1.59 vs. Balt.) 4 Dub Jones (11-25.51 vs. Chi. Brs.) 4 Jim Brown (11-24.57 vs. L.A.) 4 Jim Brown (11-26.58 vs. Chi. Cards.) 4 Jim Brown (11-1961 vs. Phil.) 4 Jim Brown (11-1961 vs. Phil.) 4 Jim Brown (11-1961 vs. Phil.) 4 Jim Brown (11-26.58 vs. N.Y.) Most Consecutive Games Touchdowns Rushing 9 9 Leroy Kelly (12-1-68 vs. N.Y.) Most Consecutive Games Touchdowns Rushing 9 7 Jim Brown (1957) 1, (1958) 6; (1962) 2, (1963) 5 Best Rushing Average (At Least 450 Attempts) Career Career 5.22 Jim Brown (1953) 291-1,863 Season 6.40 Jim Brown (1953) 257-1,527 Game 17.09 Marion Motley (10-29-50 vs. Pitt.) 11-188 Bi-5.7 Bobby Mitchell (11-15-59 vs. Wash.) 14-232 PASSING Most Passing Attempts Career 2,191 Brian Sipe (1974-80)* 1,755	Gareer		
Game 5 Jim Brown (11:1-59 vs. Balt.) 4 Dub Jones (11:25-51 vs. Chi. Brs.) 4 Jim Brown (11:24-57 vs. L.A.) 4 Jim Brown (11:24-57 vs. L.A.) 4 Jim Brown (11:19-61 vs. Phil.) 4 Jim Brown (11:19-61 vs. Phil.) 4 Jim Brown (11:19-61 vs. Phil.) 4 Lercy Kelly (12:1-68 vs. N.Y.) Most Consecutive Games Touchdowns Rushing 9 Lercy Kelly (12:1-68 vs. N.Y.) Most Consecutive Games Touchdowns Rushing 9 Lercy Kelly (1968) 7 Jim Brown (1957) 1, (1958) 6; (1962) 2, (1963) 5 Best Rushing Average (At Least 450 Attempts) Career 5.22 Jim Brown (1957-65), 2,359-12,312 4.77 Greg Pruitt (1973-80),* 1,127-5,372 Season 6.40 Jim Brown (1958) 257-1527 Game 17.09 Marion Motley (10:29-50 vs. Pitt.) 11-188 16.57 Bobby Mitchell (11:15-59 vs. Wash.) 14-232 PASSING Most Passing Attempts Career 2,191 Brian Sipe (1974-80)* 1,755 Frank Ryan (1962-68) Season 554 Brian Sipe (1974-80)* 1,755 Frank Ryan (1962-68) Season 554 Brian Sipe (1974-80)* 1,755 Frank Ryan (1962-68) Season 554 Brian Sipe (1974-80)* 207 Frank Ryan (1962-68) Season 337 Brian Sipe (1974-80)* 208 Brian Sipe (1974-80)* 2090 Frank Ryan (1962-68) Season 337 Brian Sipe (1974-80)* 238 Brian Sipe (1974-80)* 238 Brian Sipe (1979) Game 30 Brian Sipe (1974-80)* 238 Brian Sipe (1979) Game 30 Brian Sipe (1974-80 vs. N.Y.J.) 28 Brian Sipe (10:26-80 vs. Pitt.) Most Consecutive Completions 13 Brian Sipe (10:24-76 vs. S.D.) 12 Brian Sipe (10:24-76 vs. Mia.) Most Yards Passing Career 15,207 Brian Sipe (1974-80)* 13,499 Otto Graham (10:4-52 vs. Pitt.) Most Yards Passing Career 15,207 Brian Sipe (1974-80)* 13,499 Otto Graham (1950-55) Season 4,132 Brian Sipe (1979) Game 401 Otto Graham (1950-55) Season 4,132 Brian Sipe (1979) Game 401 Otto Graham (10:4-52 vs. Pitt.) 391 Brian Sipe (10:19-80 vs. G.B.) Longest Pass Plays 87 vards Bill Nelsen (11:24-68 vs. Phil.) to M. Morin	Season	17	Jim Brown (1958, 65)
4 Dub Jones (11:25:51 vs. Chi. Brs.) 4 Jim Brown (11:24:57 vs. L.A.) 4 Jim Brown (11:24:57 vs. L.A.) 4 Jim Brown (11:19:61 vs. Phil.) 4 Jim Brown (11:19:62 vs. N.Y.) Most Consecutive Games Touchdowns Rushing 9 9 Leroy Kelly (12:1-68 vs. N.Y.) Most Consecutive Games Touchdowns Rushing 9 9 Leroy Kelly (1968) 7 Jim Brown (1957) 1. (1958) 6; (1962) 2, (1963) 5 Best Rushing Average (At Least 450 Attempts) Career 5.22 Game 17.09 Marion Motiey (10:29:50 vs. Pitt.) 16:57 Bobby Mitchell (11:15:59 vs. Wash.) 14:232 PASSING Most Passing Attempts Career 2,191 Brian Sipe (1974-80)* 1,755 Frank Ryan (1962-68) Season 554 Stan Sipe (1980) 535 Brian Sipe (1974-80)*			
4 Jim Brown (11:24:57 vs. L.A.) 4 Jim Brown (11:19:61 vs. Phil.) 4 Leroy Kelly (12:1:68 vs. N.Y.) Most Consecutive Games Touchdowns Rushing 9 9 Leroy Kelly (1968) 7 Jim Brown (1957) 1, (1958) 6; (1962) 2, (1963) 5 Best Rushing Average (At Least 450 Attempts) Career 5.22 Game Attempts Career 5.22 Game 17.09 Marion Motley (10:29:50 vs. Pitt.) 11:183 16:57 Bobby Mitchell (11:15:59 vs. Wash.) 14:232 PASSING Most Passing Attempts Career 2.191 Brian Sipe (1974:80)* 1,755 Frank Ryan (1962-68) Season 554 Brian Sipe (1974:80)* 1,755 Frank Ryan (1962-68) Season 554 Brian Sipe (1974:80)* 1,755 Frank Ryan (1962-68) Season 554 Brian Sipe (1974:80)* 1,755 Frank Ryan (1962-68) <t< td=""><td>Game</td><td></td><td></td></t<>	Game		
4 Jim Brown (11-19-61 vs. Phil.) 4 Jim Brown (11-18-62 vs. St.L.) 4 Leroy Kelly (12-1-68 vs. N.Y.) Most Consecutive Games Touchdowns Rushing 9 9 Leroy Kelly (1968) 7 Jim Brown (1957) 1, (1958) 6; (1962) 2, (1963) 5 Best Rushing Average (At Least 450 Attempts) Career 5.22 4.77 Greg Pruitt (1973-80),* 1,127-5,372 Season 6.40 5.94 Jim Brown (1963) 291-1,863 5.94 Jim Brown (1953) 257-1,527 Game 17.09 Main Motiley (10-29-50 vs. Pitt.) 11-188 16.57 Bobby Mitchell (11-15-59 vs. Wash.) 14-232 PASSING Most Passing Attempts Career 2,191 Brian Sipe (1974-80)* 1,755 Frank Ryan (1962-68) Season 554 54 Brian Sipe (1979) Game 49 010t Graham (10-4-52 vs. Pitt.) Most Passes Completed Career 1,239 Brian Sipe (1974-80)* 907			Jim Brown (11-24-57 vs. L.A.)
4 Jim Brown (11-18-62 vs. St.L.) 4 Leroy Kelly (12-1-68 vs. N.Y.) Most Consecutive Games Touchdowns Rushing 9 Leroy Kelly (1968) 7 9 Leroy Kelly (1968) 7 9 Leroy Kelly (1968) 7 9 Leroy Kelly (1957) 1, (1958) 6; (1962) 2, (1963) 5 Best Rushing Average (At Least 450 Attempts) Career 5.22 6.22 Jim Brown (1957-65), 2,359-12,312 4.77 Greg Pruitt (1973-80),* 1,127-5,372 Season 6.40 9 Brown (1956) 257-1,527 Game 17.09 17.09 Marion Motley (10-29-50 vs. Pitt.) 11-188 16.57 Bobby Mitchell (11-15-59 vs. Wash.) 14-232 PASSING Most Passing Attempts Career 2,191 Brian Sipe (1974-80)* 1,755 Frank Ryan (1962-68) Season 554 Brian Sipe (1974-80)* 6ame 49 Otto Graham (10-4-52 vs. Pitt.) Most Passes Completed Career 1,239 Game 30 Brian Sipe (1974-80)* 6ame 30 Brian			Jim Brown (10-26-58 vs. Chi. Cards.)
4 Leroy Kelly (12-1-68 vs. N.Y.) Most Consecutive Games Touchdowns Rushing 9 9 Leroy Kelly (1968) 7 Jim Brown (1957) 1, (1958) 6; (1962) 2, (1963) 5 Best Rushing Average (At Least 450 Attempts) Career 5.22 Jim Brown (1957-65), 2,359-12,312 Career 5.22 Jim Brown (1953), 291-1,863 5.94 Jim Brown (1953), 291-1,863 Season 6.40 Jim Brown (1958), 257-1,527 Game 17.09 Marion Motiby (10-29-50 vs. Pitt.), 11-188 16.57 Bobby Mitchell (11-15-59 vs. Wash.) 14-232 PASSING Most Passing Attempts Career 2,191 Brian Sipe (1974-80)* 1,755 Career 2,191 Brian Sipe (1974-80)* 1,755 Frank Ryan (1962-68) Season 554 Brian Sipe (1979) Game 49 Otto Graham (10-4-52 vs. Pitt.) Most Passes Completed Career 1,239 Brian Sipe (1974-80)* 907 Game 30 Brian Sipe (1974-80)* 30 286 Season 337 Game 30 Brian Sipe (1974-80)* 1,387 1,387 1,387 1,387 1,387 </td <td></td> <td></td> <td></td>			
Most Consecutive Games Touchdowns Rushing 9 Lercy Kelly (1968) 7 Jim Brown (1957) 1, (1958) 6; (1962) 2, (1963) 5 Best Rushing Average (At Least 450 Attempts) Career 5.22 Jim Brown (1957) 5, (1953) 6; (1962) 2, (1963) 5 Season 6.40 Jim Brown (1957) 5, (1953) (2,359-12,312 4.77 Greg Pruitt (1973-80),* 1,127-5,372 Season 6.40 Jim Brown (1963) 291-1,863 5.94 Jim Brown (1953) 257-1,527 Game 17.09 Marion Motley (10-29-50 vs. Pitt.) 11-188 16.57 Bobby Mitchell (11-15-59 vs. Wash.) 14-232 PASSING Most Passing Attempts Career 2,191 Brian Sipe (1974-80)* 1,755 Frank Ryan (1962-68) Season 554 Brian Sipe (1979) Game 49 Otto Graham (10-4-52 vs. Pitt.) Most Passes Completed Career 1,239 Career 1,239 Brian Sipe (1974-80)* 907 Frank Ryan (1962-68) Season Safan Sipe (10-26-80 vs. N!K1.) Most Passes Most Passes Completed Career			Leroy Kelly (12-1-68 vs. N.Y.)
7 Jim Brown (1957) 1, (1958) 6; (1962) 2, (1963) 5 Best Rushing Average (At Least 450 Attempts) Career 5.22 Jim Brown (1957-65), 2,359-12,312 Career 5.22 Jim Brown (1957-65), 2,359-12,312 4.77 Greg Pruitt (1973-80), * 1,127-5,372 Season 6.40 Jim Brown (1958) 291-1,863 5.94 Jim Brown (1958) 257-1,527 Game 17.09 Marion Mottey (10-29-50 vs. Pitt.) 11-188 16.57 Bobby Mitchell (11-15-59 vs. Wash.) 14-232 PASSING Most Passing Attempts Career 2,191 Brian Sipe (1974-80)* 1,755 Career 2,191 Brian Sipe (1974-80)* 1,755 Frank Ryan (1962-68) Season 554 Brian Sipe (1979) Game 49 Otto Graham (10-4-52 vs. Pitt.) Most Passes Completed Career 1,239 Brian Sipe (1974-80)* 14-232 Game 30 Brian Sipe (1974-80) 16-27-80 vs. N.Y.J.) 28 16-27-80 vs. N.Y.J.) Game 30 Brian Sipe (10-24-760 vs. S.D.) 12 Brian Sipe (10-24-76 vs. S.D.) 12 Brian Sipe (10-24-76 vs. S.D.) <td< td=""><td>Most Co</td><td>nsecutiv</td><td></td></td<>	Most Co	nsecutiv	
Best Rushing Average (AI Least 450 Attempts) Career 5.22 Jim Brown (1957-65), 2,359-12,312 Season 6.40 Jim Brown (1963) 291-1,863 5.94 Jim Brown (1953) 257-1,527 Game 17.09 Marion Motley (10-29-50 vs. Pitt.), 11-188 16.57 Bobby Mitchell (11-15-59 vs. Wash.) 14-232 PASSING Most Passing Attempts Career 2,191 Brian Sipe (1974-80)* 1,755 Frank Ryan (1962-68) Season 554 555 Brian Sipe (1979) Game 49 Otto Graham (10-4-52 vs. Pitt.) Most Passes Completed Career 1,239 Brian Sipe (1974-80)* 907 Frank Ryan (1962-68) Season 37 Brian Sipe (1974-80)* 907 Frank Ryan (1962-68) Season 37 Brian Sipe (10-28-80 vs. N.Y.J.) 28 Brian Sipe (10-28-80 vs. N.Y.J.) 28 Brian Sipe (10-28-80 vs. T. Bay) 12 Brian Sipe (10-28-76 vs. Mia.) Most Yards Passing			
Gareer 5.22 Jim Brown (1957-65), 2,359-12,312 4.77 Greg Pruitt (1973-80),* 1,127-5,372 Season 6.40 Jim Brown (1963) 291-1,863 5.94 Jim Brown (1953) 257-1,527 Game 17.09 Marion Motley (10-29-50 vs. Pitt.) 11-188 16.57 Bobby Mitchell (11-15-59 vs. Wash.) 14-232 PASSING Most Passing Attempts Career 2,191 Brian Sipe (1974-80)* 1,755 Frank Ryan (1962-68) Season 554 Sofs Brian Sipe (1979) Game 49 Otto Graham (10-4-52 vs. Pitt.) 46 Brian Sipe (10-26-80 vs. Pitt.) Most Passes Completed Career 1,239 Game 30 907 Frank Ryan (1962-68) Season 337 Brian Sipe (1974-80)* 907 Frank Ryan (1962-68) Season 337 Brian Sipe (10-26-80 vs. N.Y.J.) 28 Brian Sipe (10-28-80 vs. N.Y.J.) 28 Brian Sipe (10	Best Rus	shing Av	
Season 6.40 Jim Brown (1963) 291-1,863 5.94 Jim Brown (1958) 257-1,527 Game 17.09 Marion Motibey (10-29-50 vs. Pitt.) 11-188 16.57 Bobby Mitchell (11-15-59 vs. Wash.) 14-232 PASSING Most Passing Attempts Career 2.191 Brian Sipe (1974-80)* 1,755 Frank Ryan (1962-68) Season Season 554 Brian Sipe (1979) Game 49 Otto Graham (10-4-52 vs. Pitt.) Most Passes Completed Career 1,239 Career 1,239 Brian Sipe (1974-80)* 907 Frank Ryan (1962-68) Season Season 337 Brian Sipe (1974-80)* Game 49 Otto Graham (10-4-52 vs. Pitt.) Most Passes Completed Career 1,239 Game 30 Brian Sipe (1979) Game 30 Brian Sipe (10-24-76 vs. N. Y.J.) 28 Brian Sipe (10-24-76 vs. S.D.) 12 12 Brian Sipe (10-24-76 vs. S.D.) 12 13 <td< td=""><td></td><td>5.22</td><td>Jim Brown (1957-65), 2,359-12,312</td></td<>		5.22	Jim Brown (1957-65), 2,359-12,312
5.94 Jim Brown (1958) 257-1,527 Game 17.09 Marion Motley (10-29-50 vs. Pitt.) 11-188 16.57 Bobby Mitchell (11-15-59 vs. Wash.) 14-232 PASSING Most Passing Attempts Career 2,191 Brian Sipe (1974-80)* 1,755 Frank Ryan (1962-68) Season 554 Brian Sipe (1979) Game 49 Otto Graham (10-4-52 vs. Pitt.) 46 Brian Sipe (1974-80)* Gareer 1,239 Brian Sipe (1974-80)* 907 Frank Ryan (1962-68) Season 337 Brian Sipe (1974-80)* 907 Frank Ryan (1962-68) Season 337 Brian Sipe (1974-80)* 907 Frank Ryan (1962-68) Season 337 Brian Sipe (1974-80)* 907 Frank Ryan (1962-68) Season 337 Brian Sipe (192-80 vs. N.Y.J.) 28 Brian Sipe (192-80 vs. N.Y.J.) 28 Brian Sipe (10-22-76 vs. N.Y.J.) 28 Brian Sipe (10-24-76 vs. S.D.) 12 Brian	Casson		
Game 17.09 Marion Motley (10-29-50 vs. Pitt.) 11-188 16.57 Bobby Mitchell (11-15-59 vs. Wash.) 14-232 PASSING Most Passing Attempts Career 2.191 Brian Sipe (1974-80)* 1,755 Frank Ryan (1962-68) Season 554 Brian Sipe (1979) Game 49 Otto Graham (10-4-52 vs. Pitt.) 46 Brian Sipe (1974-80)* 907 Frank Ryan (1962-68) Season 337 Brian Sipe (1974-80)* 907 Frank Ryan (1962-68) Season 337 Brian Sipe (1974-80)* 907 Frank Ryan (1962-68) Season 337 Brian Sipe (1974-80)* 907 Frank Ryan (1962-68) Season 337 Brian Sipe (1974-80)* 286 Brian Sipe (12-7-80 vs. N.Y.J.) 28 287 Brian Sipe (12-7-80 vs. N.Y.J.) 28 288 Brian Sipe (12-24-76 vs. S.D.) 12 12 Brian Sipe (12-24-76 vs. S.D.) 12 13 Brian Sipe (11-28-76 vs. Mia.)	Season		
Most Passing Attempts Career 2,191 Brian Sipe (1974-80)* 1,755 Frank Ryan (1962-68) Season 554 Brian Sipe (1979) Game 49 Otto Graham (10-4-52 vs. Pitt.) 46 Brian Sipe (1974-80)* Most Passes Completed Career 1,239 Brian Sipe (1974-80)* 907 Frank Ryan (1962-68) Season 337 Brian Sipe (1974-80)* 907 Frank Ryan (1962-68) Season 337 Brian Sipe (1979) Game 30 Brian Sipe (1979) Game 30 Brian Sipe (10-26-80 vs. N.Y.J.) 28 Brian Sipe (10-28-80 vs. N.Y.J.) 28 Brian Sipe (10-28-76 vs. N.Y.J.) 28 Brian Sipe (10-24-76 vs. S.D.) 12 Brian Sipe (10-24-76 vs. S.D.) 12 Brian Sipe (10-24-76 vs. Mia.) Most Yards Passing Career 15,207 Career 15,207 Brian Sipe (1974-80)* 13,499 Otto Graham (1950-55) <	Game		Marion Motley (10-29-50 vs. Pitt.) 11-188
Most Passing Attempts Career 2,191 Brian Sipe (1974-80)* 1,755 Frank Ryan (1962-68) Season 554 Brian Sipe (1979) Game 49 Otto Graham (10-4-52 vs. Pitt.) Most Passes Completed Career 1,239 Career 1,239 Brian Sipe (1974-80)* 907 Frank Ryan (1962-68) Season 337 Brian Sipe (1974-80)* 286 Brian Sipe (1979) Game 30 Brian Sipe (1979) Game 30 Brian Sipe (10-26-80 vs. N.Y.J.) 28 Brian Sipe (10-24-76 vs. N.Y.J.) 28 Brian Sipe (10-24-76 vs. S.D.) 12 Brian Sipe (11-28-76 vs. Mia.) Most Yards Passing Career Career 15,207 13,499 Otto Graham (1950-55) Season 4,132 Brian Sipe (1978) Game 401 0to Graham (10-4-52 vs. Pitt.) 391 Brian Sipe (10-19-80 vs. G.B.) Longest Pass Plays Bill Nelsen (11-24-68 vs. Phil.) t		16.57	Bobby Mitchell (11-15-59 vs. Wash.) 14-232
Career 2.101 Brian Sipe (1974.80)* 1,755 Frank Ryan (1962-68) Season 554 Brian Sipe (1979) Game 49 Otto Graham (10-4-52 vs. Pitt.) 46 Brian Sipe (1979) Most Passes Completed Career 1,239 Brian Sipe (1974-80)* 907 Frank Ryan (1962-68) Season 337 Brian Sipe (1979) Game 30 Brian Sipe (1979) Game 30 Brian Sipe (1979) Game 30 Brian Sipe (192-780 vs. N.Y.J.) 28 Brian Sipe (10-28-80 vs. Pitt.) Most Consecutive Completions 13 Brian Sipe (10-28-80 vs. T. Bay) 12 Brian Sipe (10-28-76 vs. S.D.) 12 Brian Sipe (10-28-76 vs. Mia.) Most Yards Passing Career 15,207 Brian Sipe (1974-80)* 13,499 Otto Graham (1950-55) Season 4,132 Brian Sipe (1980) 3,793 Brian Sipe (10-19-80 vs. G.B.) Longest Pass Plays 87 vards Bill Nelsen (11-24-68 vs. Phil.) to M. Morin	PASSI	NG	
1,755 Frank Ryan (1962-68) Season 554 Brian Sipe (1980) 555 Brian Sipe (1979) Game 49 Otto Graham (10-4-52 vs. Pitt.) 46 Brian Sipe (10-26-80 vs. Pitt.) Most Passes Completed Career 1,239 Brian Sipe (1974-80)* 907 Frank Ryan (1962-68) Season 337 Brian Sipe (1979) Game 30 286 Brian Sipe (1979) Game 30 30 Brian Sipe (12-7-80 vs. N.Y.J.) 28 Brian Sipe (10-26-80 vs. Pitt.) Most Consecutive Completions 13 13 Brian Sipe (10-24-76 vs. S.D.) 12 Brian Sipe (10-24-76 vs. Mia.) Most Yards Passing Early Sign Sign (10-24-76 vs. Mia.) Most Yards Passing Early Sign Sign (1974-80)* 13,499 Otto Graham (1950-55) Season 4,132 Brian Sipe (1974-80)* 13,499 Otto Graham (10-4-52 vs. Pitt.) 391 391 Brian Sipe (10-19-80 vs. G.B.) Longest Pass Plays Bill Nelsen (11-24-68 vs.			
Season 554 Brian Sipe (1980) 535 Brian Sipe (1979) Game 49 Otto Graham (10-4-52 vs. Pitt.) 46 Brian Sipe (10-26-80 vs. Pitt.) Most Passes Completed 2007 Career 1,239 Brian Sipe (1974-80)* 907 Frank Ryan (1962-68) Season 337 Brian Sipe (1980) 266 Brian Sipe (1979) Game 30 Brian Sipe (10-26-80 vs. N.Y.J.) 28 Brian Sipe (10-26-80 vs. Pitt.) Most Consecutive Completions 13 13 Brian Sipe (10-24-76 vs. S.D.) 12 Brian Sipe (10-24-76 vs. S.D.) 12 Brian Sipe (11-28-76 vs. Mia.) Most Yards Passing Career 15,207 13,499 Otto Graham (1950-55) Season 4,132 Brian Sipe (1974) Game 401 391 Brian Sipe (10-19-80 vs. G.B.) Longest Pass Plays Bill Nelsen (11-24-68 vs. Phil.) to M. Morin	Career		
535 Brian Sipe (1979) Game 49 Otto Graham (10-4-52 vs. Pitt.) 46 Brian Sipe (10-26-80 vs. Pitt.) Most Passes Completed Career 1,239 907 Frank Ryan (1962-68) Season 337 Brian Sipe (1979) Game 30 8 Brian Sipe (10-28-80 vs. N.Y.J.) 28 Brian Sipe (10-24-76 vs. S.D.) 12 Brian Sipe (10-24-76 vs. S.D.) 13 Brian Sipe (10-24-76 vs. S.D.) 12 Brian Sipe (10-24-76 vs. S.D.) 12 Brian Sipe (1974-80)* 13.499 Otto Graham (1950-55) Season 4,132 Brian Sipe (1970) Game 401 Otto Graham (10-4-52 vs. Pitt.) 391 Brian Sipe (10-19-80 vs. G.B.) Longest Pass Plays Bill Nelsen	Season		
46 Brian Sipe (10-26-80 vs. Pitt.) Most Passes Completed Career Career 1,239 Brian Sipe (1974-80)* 907 Frank Ryan (1962-68) Season 337 Brian Sipe (1980) 286 Brian Sipe (1979) Game 30 Brian Sipe (10-26-80 vs. N.Y.J.) 28 Brian Sipe (10-26-80 vs. Pitt.) Most Consecutive Completions 13 13 Brian Sipe (10-24-76 vs. S.D.) 12 Brian Sipe (10-24-76 vs. S.D.) 12 Brian Sipe (11-28-76 vs. Mia.) Most Yards Passing Career Career 15,207 Brian Sipe (1974-80)* 13,499 Otto Graham (1950-55) Season 4,132 Brian Sipe (1970) 3,793 Brian Sipe (1979) Game 401 Otto Graham (10-4-52 vs. Pitt.) 391 Brian Sipe (10-19-80 vs. G.B.) Longest Pass Plays Bill Nelsen (11-24-68 vs. Phil.) to M. Morin	000000		Brian Sipe (1979)
Most Passes Completed Career 1,239 Brian Sipe (1974-80)* 907 Frank Ryan (1962-68) Season 337 Brian Sipe (1980) 286 Brian Sipe (1979) Game 30 Brian Sipe (12-7.80 vs. N.Y.J.) 28 Brian Sipe (10-26-80 vs. Pitt.) Most Consecutive Completions 13 13 Brian Sipe (10-24-76 vs. S.D.) 12 Brian Sipe (11-28-76 vs. Mia.) Most Yards Passing Career Career 15,207 13,499 Otto Graham (1950-55) Season 4,132 Brian Sipe (1979) Game 401 91 Brian Sipe (10-19-80 vs. G.B.) Longest Pass Plays Bill Nelsen (11-24-68 vs. Phil.) to M. Morin	Game		Otto Graham (10-4-52 vs. Pitt.)
Career 1,239 Brian Sipe (1974-80)* 907 Frank Ryan (1962-68) Season 337 Brian Sipe (1979) Game 30 Brian Sipe (1979) Game 30 Brian Sipe (10-26-80 vs. N.Y.J.) 28 Brian Sipe (10-26-80 vs. Pilt.) Most Consecutive Completions 13 Brian Sipe (9-28-80 vs. T. Bay) 12 Brian Sipe (10-24-76 vs. S.D.) 12 Brian Sipe (10-24-76 vs. S.D.) 12 Brian Sipe (10-24-76 vs. S.D.) 12 Brian Sipe (1974-80)* 13,499 Otto Graham (1950-55) Season 4,132 Brian Sipe (1978) Game 401 Otto Graham (10-4-52 vs. Pilt.) 391 Brian Sipe (10-19-80 vs. G.B.) Longest Pass Plays 87 vards Bill Nelsen (11-24-68 vs. Phil.) to M. Morin			
907 Frank Ryan (1962-68) Season 337 Brian Sipe (1980) 266 Brian Sipe (1979) Game 30 Brian Sipe (10-26-80 vs. N.Y.J.) 28 Brian Sipe (10-26-80 vs. Pitt.) Most Consecutive Completions 13 Brian Sipe (10-26-76 vs. S.D.) 12 Brian Sipe (10-24-76 vs. S.D.) 12 13 Brian Sipe (10-24-76 vs. S.D.) 12 14 Brian Sipe (10-24-76 vs. S.D.) 12 15 Brian Sipe (10-24-76 vs. S.D.) 12 16 Brian Sipe (11-28-76 vs. Mia.) 13 Most Yards Passing Career 15,207 Career 15,207 Brian Sipe (1974-80)* 13,499 13,499 Otto Graham (1950-55) Season 3,793 3,793 Brian Sipe (1979) 391 Brian Sipe (10-19-80 vs. G.B.) Longest Pass Plays Brian Sipe (10-19-80 vs. G.B.) Longest Pass Bill Nelsen (11-24-68 vs. Phil.) to M. Morin			Brian Sipe (1974-80)*
286 Brian Sipe (1979) Game 30 Brian Sipe (127-80 vs. N.Y.J.) 28 Brian Sipe (10-26-80 vs. Pitt.) Most Consecutive Completions 13 13 Brian Sipe (0-28-80 vs. T. Bay) 12 Brian Sipe (10-24-76 vs. S.D.) 12 Brian Sipe (10-24-76 vs. S.D.) 12 Brian Sipe (11-28-76 vs. Mia.) Most Yards Passing Career 15,207 Career 15,207 Brian Sipe (1974-80)* 13,499 Otto Graham (1950-55) Season 4,132 Brian Sipe (1979) Game 401 Otto Graham (10-4-52 vs. Pitt.) 391 Brian Sipe (10-19-80 vs. G.B.) Longest Pass Plays Bill Nelsen (11-24-68 vs. Phil.) to M. Morin	Jarder	907	
Game 30 Brian Sipe (12-7-80 vs. N.Y.J.) 28 Brian Sipe (10-26-80 vs. Pitt.) Most Consecutive Completions 13 Brian Sipe (9-28-80 vs. T. Bay) 12 12 Brian Sipe (10-24-76 vs. S.D.) 12 12 Brian Sipe (10-24-76 vs. S.D.) 12 13 Brian Sipe (11-28-76 vs. Mia.) Most Yards Passing Career 15,207 13,499 Otto Graham (1950-55) Season 4,132 Brian Sipe (1979) Game 401 401 Otto Graham (10-4-52 vs. Pitt.) 391 Brian Sipe (10-19-80 vs. G.B.) Longest Pass Plays 87 vards Bill Nelsen (11-24-68 vs. Phil.) to M. Morin	Season		
28 Brian Sipe (10-26-80 vs. Pitt.) Most Consecutive Completions 13 Brian Sipe (9-28-80 vs. T. Bay) 12 Brian Sipe (10-24-76 vs. S.D.) 12 12 Brian Sipe (10-24-76 vs. S.D.) 12 13 Brian Sipe (11-28-76 vs. Mia.) 12 Most Yards Passing Career 15,207 Career 15,207 Brian Sipe (1974-80)* 13,499 Otto Graham (1950-55) Season 4,132 Brian Sipe (1980) 3,793 Brian Sipe (1979) Game 401 Otto Graham (10-4-52 vs. Pitt.) 391 Brian Sipe (10-19-80 vs. G.B.) Longest Pass Plays Bill Nelsen (11-24-68 vs. Phil.) to M. Morin	-		
Most Consecutive Completions 13 Brian Sipe (9-28-80 vs. T. Bay) 12 Brian Sipe (10-24-76 vs. S.D.) 12 Brian Sipe (10-24-76 vs. Mia.) Most Yards Passing 11-28-76 vs. Mia.) Most Yards Passing Career 15,207 Brian Sipe (1974-80)* 13,499 Otto Graham (1950-55) Season 4,132 Brian Sipe (1980) 3,793 Brian Sipe (1979) Game 401 Otto Graham (10-4-52 vs. Pitt.) 391 Brian Sipe (10-19-80 vs. G.B.) Longest Pass Plays Bill Nelsen (11-24-68 vs. Phil.) to M. Morin 11 11	Game		
13 Brian Sipe (9-28-80 vs. T. Bay) 12 Brian Sipe (10-24-76 vs. S.D.) 12 Brian Sipe (11-28-76 vs. Mia.) Most Yards Passing Career Career 15,207 Brian Sipe (11-28-76 vs. Mia.) Most Yards Passing Career 15,207 Brian Sipe (1974-80)* 13,499 Otto Graham (1950-55) Season 4,132 Brian Sipe (1979) Game 401 391 Brian Sipe (10-19-80 vs. G.B.) Longest Pass Plays Bill Nelsen (11-24-68 vs. Phil.) to M. Morin	Most Co		e Completions
12 Brian Sipe (11-28-76 vs. Mia.) Most Yards Passing Gareer 15,207 Brian Sipe (1974-80)* 13,499 Otto Graham (1950-55) Season 4,132 Brian Sipe (1980) 3,793 Brian Sipe (1979) Game 401 Otto Graham (10-4-52 vs. Pitt.) 391 Brian Sipe (10-19-80 vs. G.B.) Longest Pass Plays Bill Nelsen (11-24-68 vs. Phil.) to M. Morin		13	Brian Sipe (9-28-80 vs. T. Bay)
Most Yards Passing Career 15,207 Brian Sipe (1974-80)* 13,499 Otto Graham (1950-55) Season 4,132 Brian Sipe (1980) 3,793 Brian Sipe (1979) Game 401 Otto Graham (10-4-52 vs. Pitt.) 391 Brian Sipe (10-19-80 vs. G.B.) Longest Pass Plays Bill Nelsen (11-24-68 vs. Phil.) to M. Morin			Brian Sipe (10-24-76 vs. S.D.) Brian Sine (11-28-76 vs. Mia.)
Career 15,207 Brian Sipe (1974-80)* 13,499 Otto Graham (1950-55) Season 4,132 Brian Sipe (1980) 3,793 Brian Sipe (1979) Game 401 Otto Graham (10-4-52 vs. Pitt.) 391 Brian Sipe (10-19-80 vs. G.B.) Longest Pass Plays Bill Nelsen (11-24-68 vs. Phil.) to M. Morin	Maci V-		
13,499 Otto Graham (1950-55) Season 4,132 Brian Sipe (1980) 3,793 Brian Sipe (1979) Game 401 Otto Graham (10-4-52 vs. Pitt.) 391 Brian Sipe (10-19-80 vs. G.B.) Longest Pass Plays Bill Nelsen (11-24-68 vs. Phil.) to M. Morin			Brian Sipe (1974-80)*
3,793 Brian Sipe (1979) Game 401 Otto Graham (10-4-52 vs. Pitt.) 391 Brian Sipe (10-19-80 vs. G.B.) Longest Pass Plays Bill Nelsen (11-24-68 vs. Phil.) to M. Morin	501001		Otto Graham (1950-55)
Game 401 Otto Graham (10-4-52 vs. Pitt.) 391 Brian Sipe (10-19-80 vs. G.B.) Longest Pass Plays 87 yards Bill Nelsen (11-24-68 vs. Phil.) to M. Morin	Season		
391 Brian Sipe (10-19-80 vs. G.B.) Longest Pass Plays 87 vards Bill Nelsen (11-24-68 vs. Phil.) to M. Morin	Came		
87 yards Bill Nelsen (11-24-68 vs. Phil.) to M. Morin	Game		Brian Sipe (10-19-80 vs. G.B.)
87 yards Bill Nelsen (11-24-68 vs. Phil.) to M. Morin			ays
			Bill Nelsen (11-24-68 vs. Phil.) to M. Morin Milt Plum (10-23-60 vs. Phil.) to L. Clarke, TD

Most Tor Career	uchdowr 134	Frank Ryan (1962-68)
Guider	107	Brian Sipe (1974-80)*
Season	30	Brian Sipe (1980)
Carrie		Frank Ryan (1966)
Game	5	Frank Ryan (12-12-64 vs. N.Y.) Bill Nelsen (11-2-69 vs. Dall.)
	5	Brian Sipe (10-7-79 vs. Pitt.)
Most Co	nsecutiv	e Games TD Passes
	23	Frank Ryan (1965) 1-(1967) 8
	18	Milt Plum (1959 1-(1961) 5
Most Pas Career		d Intercepted
Season	94 26	Otto Graham (1950-55) Brian Sipe (1979) 535 atts.
Season	24	Otto Graham (1952) 364 atts.
Game	5	Otto Graham (10-17-54 vs. Pitt.) 29 atts.
	5	Frank Ryan (11-6-66 vs. Pitt.) 37 atts.
Most Con		e Attempts None Intercepted
-	208	Milt Plum (1959-60)
Fewest F		lad Intercepted
Season	39	Milt Plum (1957-61) Milt Plum (1960) 250 atts.
ocuson	7	Frank Ryan (1962) 194 atts.
Game	0	Brian Sipe (10-3-76 vs. Cin.) 42 atts.
	0	Brian Sipe (11-18-79 vs. Mia.) 42 atts.
		Percentage
Career	57.9 56.5	Milt Plum (1957-61) 1,083-627 Brian Sipe (1974-80)* 2,191-1,239
Season	64.7	Otto Graham (1953) 258-167
	60.8	Brian Sipe (1980) 554-337
Game	82.1	Brian Sipe (10-24-76 vs. S.D.) 28-23
	78.6	Otto Graham (10-17-54 vs. Pitt.) 28-22
PASS	RECE	VING
Most Red	eptions	
Career	331	Gary Collins (1962-71)
Canada	283	Reggie Rucker (1975-80)*
Season	63 62	Mike Pruitt (1980) Mac Speedie (1952)
Game	11	Mac Speedle (11-9-52 vs. Chi. Cards.)
	10	Dub Jones (12-10-50 vs. Wash.)
3.000	10	Greg Pruitt (12-7-80 vs. N.Y.J.)
Most Cor		e Games Receptions
Maat Ver	36	Dave Logan (1978) 8-(1980) 12
Most Yar Career	5,508	Ray Renfro (1952-63)
	5,299	Gary Collins (1962-71)
Season	1,067	Paul Warfield (1968)
Com	982	Dave Logan (1979)
Game	182 177	Darrell Brewster (12-6-53 vs. N.Y.) 7 Beogle Bucker (11-18-79 vs. Mia.) 9
Longest		Reggie Rucker (11-18-79 vs. Mia.) 9
	yards	Milt Morin (11-24-68 vs. Phil.) B. Nelsen
86	yards	Leon Clarke (10-23-60 vs Phil.) M. Plum - TD
		s Receiving
Career	70	Gary Collins (1962-71)
Season	52 13	Paul Warfield (1964-69, 76-77) Gary Collins (1963)
5040011	12	Gary Collins (1965)
-	12	Paul Warfield (1968)
Game	3	Mac Speedie (11-25-51 vs. Chi. Brs.)
	3	Darrell Brewster (12-6-53 vs. N.Y.) Ray Renfro (11-22-59 vs. Pitt.)
	3	Gary Collins (10-20-63 vs. Phil.)
	3	Reggie Rucker (9-12-76 vs. N.Y.J.)
	3	Larry Poole (11-13-77 vs. Pitt.) Calvin Hill (11-19-78 vs. Balt.)
Most Con		a Games TD Receptions
	7	Gary Collins (1963) 2-(1964) 5
	6	Paul Warfield (1968)
Best Rece		
Career	19.6 19.2	Ray Renfro (1952-63) 281
Season	29.0	Paul Warfield (1964-69, 76-77) 271 Ray Renfro (1957) 21-589
	23.9	Ray Renfro (1958) 24-573
Game	39.3	Fair Hooker (10-27-70 vs. S.F.) 4-157
	34.3	Dante Lavelli (10-4-53 vs. Chi. Cards.) 4-137
INTERC	EPTIC	ONS
Most Inter	ception	5
Career		Thom Darden (1972-74 76-80)*

Career 42 Thom Darden (1972-74, 76-80)*

	40	Warren Lahr (1950-59)
Season	10 9	Thom Darden (1978) Tommy James (1950)
Game	3	Tommy James (11-15-50 vs. Chi. Cards.)
	3	Tommy James (11-1-53 vs. Wash.)
	3	Bobby Franklin (12-11-60 vs. Chi. Brs.) Bernie Parrish (12-3-61 vs. Dall.)
	3	Ross Fichtner (10-23-66 vs. Dall.)
Most Vard	3 Inter	Ron Bolton (11-27-77 vs. L.A.) ceptions Returned
Career	752	Thom Darden (1972-74, 76-80)*
	581	Ross Fichtner (1960-67)
Season	238	Bernie Parrish (1960)
Game	200	Thom Darden (1978) Bernie Parrish (12-11-60 vs. Chi. Brs.) 2
Game	98	Ross Fichtner (10-23-66 vs. Dall.) 3
Longest In	tercep	tion Returns, Yards
	92 88	Bernie Parrish (12-11-60 vs. Chi. Brs.), TD Boss Eichtner (10.1-67 vs. N.O.) Internal from Erich Barnes
Most Tour		Ross Fichtner (10-1-67 vs. N.O.), lateral from Erich Barnes is on Interceptions
Career	5	Warren Lahr (1948-59)
		Ken Konz (1953-59)
Season	2	Warren Lahr (1950, 51) Ken Konz (1954)
	2	Bobby Franklin (1960)
Camio	2	Jim Houston (1967) Bobby Franklin (12-11-60 vs. Chi. Brs.)
Game Highest A		Gain on Interceptions
Career	21.5	Ross Fichtner (1960-67) 27
	19.2	Bernie Parrish (1959-66) 29
Season	39.7 32.0	Bernie Parrish (1960) 6 Erich Barnes (1966) 4
Game	57.5	Bernie Parrish (12-11-60 vs. Chi. Brs.) 2
	41.5	Ken Konz (11-2-58 vs. N.Y.) 2
Most Con	secutiv 7	e Games Interceptions Ben Davis (1968)
DUNITIN		
PUNTIN		
Most Pun Career	651	Don Cockroft (1968-80)*
Garder	385	Horace Gillom (1950-56)
Season	90	Don Cockroft (1974)
Game	82	Don Cockroft (1973, 75) Horace Gillom (12-3-50 vs. Phil.)
	11	Horace Gillom (10-4-53 vs. Chi. Cards.)
Highest A	11	Gary Collins (12-12-65 vs. L.A.) Yardage Punting
Career	43.8	Horace Gillom (1950-56) 385
	42.6	Sam Baker (1960-61) 108
Season	46.7 45.7	Gary Collins (1965) 65 Horace Gillom (1952) 61
Game	54.8	Horace Gillom (11-28-54 vs. N.Y.) 4
	54.3	Gary Collins (10-17-65 vs. Dall.) 6
Longest F	yards	Horace Gillom (11-28-54 vs. N.Y.)
	yards	Horace Gillom (10-29-50 vs. Pitt.)
PUNT I	RETU	BNS
Most Pun		
Career	94	Leroy Kelly (1964-73)
Casson	78	Keith Wright (1978-80)
Season	32	Keith Wright (1978) Rolly Woolsey (1977)
Game	7	Chet Hanulak (11-7-54 vs. Wash.)
	te Dun	
Most Yard		
Most Yard Career	990	Leroy Kelly (1964-73) Greg Pruitt (1973-80)*
		Leroy Kelly (1964-73) Greg Pruitt (1973-80)* Greg Pruitt (1974)
Career Season	990 659 349 295	Greg Pruitt (1973-80)* Greg Pruitt (1974) Dino Hall (1979)
Career	990 659 349 295 109	Greg Pruitt (1973-80)* Greg Pruitt (1974) Dino Hall (1979) Leroy Kelly (11-28-65 vs. Pitt.) 4
Career Season Game	990 659 349 295 109 101	Greg Pruitt (1973-80)* Greg Pruitt (1974) Dino Hall (1979) Leroy Kelly (11-28-65 vs. Pitt.) 4 Ken Carpenter (11-30-52 vs. Wash.) 4
Career Season Game Longest F 78	990 659 349 295 109 101 Punt Re yards	Greg Pruitt (1973-80)* Greg Pruitt (1974) Dino Hall (1979) Leroy Kelly (11-28-65 vs. Pitt.) 4 Ken Carpenter (11-30-52 vs. Wash.) 4 eturns Bobby Mitchell (12-6-59 vs. N.Y.) TD
Career Season Game Longest F 78 74	990 659 349 295 109 101 Punt Re yards yards	Greg Pruitt (1973-80)* Greg Pruitt (1974) Dino Hall (1979) Leroy Kelly (11-28-65 vs. Pitt.) 4 Ken Carpenter (11-30-52 vs. Wash.) 4 eturns Bobby Mitchell (12-6-59 vs. N.Y.) TD Leroy Kelly (10-24-71 vs. Den.)
Career Season Game Longest F 78 74	990 659 349 295 109 101 Punt Re yards yards	Greg Pruitt (1973-80)* Greg Pruitt (1974) Dino Hall (1979) Leroy Kelly (11-28-65 vs. Pitt.) 4 Ken Carpenter (11-30-52 vs. Wash.) 4 eturns Bobby Mitchell (12-6-59 vs. N.Y.) TD
Career Season Game Longest F 78 74 Best Aver Career	990 659 349 295 109 101 Punt Re yards yards rage Pu 11.8 11.2	Greg Pruitt (1973-80)* Greg Pruitt (1974) Dino Hall (1979) Leroy Kelly (11-28-65 vs. Pitt.) 4 Ken Carpenter (11-30-52 vs. Wash.) 4 eturns Bobby Mitchell (12-6-59 vs. N.Y.) TD Leroy Kelly (10-24-71 vs. Den.) nt Returns Greg Pruitt (1973-80)* 56 Bobby Mitchell (1958-61) 54
Career Season Game Longest F 78 74 Best Aver	990 659 349 295 109 101 Punt Re yards yards rage Pu 11.8 11.2 15.6	Greg Pruitt (1973-80)* Greg Pruitt (1974) Dino Hall (1979) Leroy Kelly (11-28-65 vs. Pitt.) 4 Ken Carpenter (11-30-52 vs. Wash.) 4 eturns Bobby Mitchell (12-6-59 vs. N.Y.) TD Leroy Kelly (10-24-71 vs. Den.) Int Returns Greg Pruitt (1973-80)* 56 Bobby Mitchell (1958-61) 54 Leroy Kelly (1965) 17
Career Season Game Longest F 78 74 Best Aver Career	990 659 349 295 109 101 Punt Re yards yards rage Pu 11.8 11.2 15.6 12.9 27.7	Greg Pruitt (1973-80)* Greg Pruitt (1974) Dino Hall (1979) Leroy Kelly (11-28-65 vs. Pitt.) 4 Ken Carpenter (11-30-52 vs. Wash.) 4 eturns Bobby Mitchell (12-6-59 vs. N.Y.) TD Leroy Kelly (10-24-71 vs. Den.) nit Returns Greg Pruitt (1973-80)* 56 Bobby Mitchell (1958-61) 54 Leroy Kelly (1965) 17 Greg Pruitt (1974) 27 Bobby Mitchell (10-8-61 vs. Wash.) 3
Career Season Game Longest f 78 74 Best Aven Career Season	990 659 349 295 109 101 Punt Re yards yards yards tage Pu 11.8 11.2 15.6 12.9	Greg Pruitt (1973-80)* Greg Pruitt (1974) Dino Hall (1979) Leroy Kelly (11-28-65 vs. Pitt.) 4 Ken Carpenter (11-30-52 vs. Wash.) 4 eturns Bobby Mitchell (12-6-59 vs. N.Y.) TD Leroy Kelly (10-24-71 vs. Den.) nit Returns Greg Pruitt (1973-80)* 56 Bobby Mitchell (1958-61) 54 Leroy Kelly (1965) 17 Greg Pruitt (1974) 27 Bobby Mitchell (10-8-61 vs. Wash.) 3

Most Touchdowns, Punt Returns 3 Bobby Mitchell (1958-61) 3 Leroy Kelly (1964-73) Career Leroy Kelly (1965) Season 2 Game 1 By Several Players KICKOFF RETURNS Most Kickoff Returns Career 82 Dino Hall (1979-80)* 76 Leroy Kelly (1964-73) Dino Hall (1979) 50 Season 32 Dino Hall (1980) Game 0 Dino Hall (10-7-79 vs. Pitt.) 8 Dino Hall (11-25-79 vs. Pitt.) Most Yards Kickoff Returns 1,781 Leroy Kelly (1964-73) 1,705 Dino Hall (1979-80)* Career 1,014 Season Dino Hall (1979) Keith Wright (1978) 789 Dino Hall (10-7-79 vs. Pitt.) Greg Pruitt (11-3-74 vs. S.D.) 172 Game 165 Longest Kickoff Returns 104 yards 102 yards Carl Ward (11-26-67 vs. Wash.) TD Leroy Bolden (10-26-58 vs. Chi. Cards.) TD Best Average Kickoff Returns 28.9 Bo Scott (1969-73) 25 Career 25.2 Keith Wright (1978-80)* 45 Season 28.9 Bo Scott (1969) 25 28.3 Greg Pruitt (1973) 16 Keith Wright (9-2-79 vs. N.Y.J.) 3 Leroy Kelly (9-26-65 vs. St.L.) 3 42.0 37.0 Game Most Touchdowns Kickoff Returns 3 Career Bobby Mitchell (1958-61) 1 By Several Players 1 By Several Players Season Game 1 By Several Players COMBINED NET YARDS GAINED Attempts Career 2,658 Jim Brown (1957-65) 1,987 Leroy Kelly (1964-73) 354 Jim Brown (1961) Season 323 Jim Brown (1965) 39 Jim Brown (10-4-59 vs. Chi. Cards.) Game 38 Jim Brown (11-19-61 vs. Phil.)

Combined Yardage

Combin	combined fardage		
Career	15,459 12,329	Jim Brown (1957-65) Leroy Kelly (1964-73)	
Season	2,131 2,014	Jim Brown (1963) Leroy Kelly (1966)	
Game	313 299	Jim Brown (11-19-61 vs. Phil.) Leroy Kelly (12-4-66 vs. N.Y.)	
Average	Gain		
Career	8.84 6.58	Bobby Mitchell (1958-61) 669-5,916 Greg Pruitt (1973-80)* 1,495-9,836	
Season	9.25 9.03	Bobby Mitchell (1961) 163-1,508 Greg Pruitt (1974) 196-1,769	
Game	14.95 14.82	Leroy Kelly (12-4-66 vs. N.Y.) 20-299 Bobby Mitchell (11-15-59 vs. Wash.) 17-252	

TEAM RECORDS

SCORING

SCON	NG		and the set and the set
Most Poi			86 (10-7-79, Pitt. 51 vs. Cleve. 35)
Season 415 (1964) Game 62 (12-6-53 vs. N.Y.) Fewest Points,		Points, Both Teams	
	62 (11-7-54 vs. Wash.)	Game	6 (10-1-50, N.Y. 6 vs.
Most Poi	nts Against	Cleve. 0)	
Season Game	372 (1975) 55 (10-17-54, Pitt.)		6 (11-21-54, Cleve, 6 vs. Phil. 0)
Game	55 (11-12-67, G.B.)	Most Touchdowns	chdowns
Fewest P		Season	54 (1966)
Season	167 (1956 — 12 games) 218 (1975 — 14 games)	Game	8 (12-6-53 vs. N.Y.) 8 (11-7-54 vs. Wash.)
-		Most Touchdowns Against	
	Points Against	Season	48 (1975)
Season	144 (1950 — 12 games) 249 (1972 — 14 games)	Game	8 (10-17-54, Pitt.)
Most Poi	nts, Both Teams	Fewest To	ouchdowns
Game	89 (12-4-66, Cleve. 49 vs. N.Y. 40)	Season	19 (1956 — 12 games) 24 (1973, 75 — 14 games)

Fewest Touchdowns Against 19 (1950 - 12 games) 24 (1973 - 14 games) Season Most Touchdowns Rushing 24 (1958) 6 (11-24-57 vs. L.A.) Season Game Most Touchdowns Rushing Against 21 (1975) 6 (10-15-61, G.B.) Season Game Fewest Touchdowns Rushing Season 8 (1956) Fewest Touchdowns Rushing Against 4 (1954) Season Most Touchdowns Passing 33 (1966) 6 (12-12-66 vs. N.Y.) Season Game Fewest Touchdowns Passing Season 7 (1975) Most Touchdowns Passing Against 31 (1965) Season 6 (9-26-65, St.L.) Game Fewest Touchdowns Passing Against Season 7 (1956) Most Points After Touchdown 52 (1966) 8 (12-6-53 vs. N.Y.) 8 (11-7-54 vs. Wash.) Season Game **Fewest Points After Touchdown** Season 18 (1956) Most Points After Touchdown Against 45 (1975) Season 7 (10-17-54, Pitt.) 7 (11-12-67, G.B.) Game Fewest Points After Touchdown Against Season 18 (1950, 51) Most Field Goals Season 23 (1953) 5 (10-19-75 vs. Den.) Game **Fewest Field Goals** Season 5 (1959) Most Field Goals Against Season 29 (1973) Game 4 (10-12-75 -- most recently by Hou.) 4 (by 10 other clubs) Fewest Field Goals Against 2 (1953) Season Most Points, Each Quarter 21 (12-3-61 vs. Dall.) 1st: 2nd: 24 (11-8-63 vs. Pitt.) 24 (12-6-53 vs. N.Y. 3rd: 4th: 28 (10-25-64 vs. N.Y.) FIRST DOWNS Most First Downs Season 350 (1979) 34 (10-30-77 vs. K.C.) Game Most First Downs by Opponents Season 340 (1980) 36 (11-25-79, Pitt.) Game Most First Downs, Both Teams 58 (11-25-79 vs. Pitt.) Game

Most First Downs Rushing Season 135 (1963) Game 21 (12-13-59 vs. Phil.) Most First Downs Rushing by Opponents 136 (1979) 20 (10-10-64, Pitt.) Season Game Most First Downs Passing Season 207 (1980) Game 21 (10-26-80 vs. Pitt.) Most First Downs Passing by Opponents 197 (1980) 21 (12-14-80, Minn.) Season Game Most First Downs by Penalty Season 36 (1979)

Game 7 (10-23-77 vs. Buff.) Most First Downs by Penalty

by Opponents Season 38 (1978, 80) Game 9 (11-25-51, Chi. Brs.)

NET YARDS

Most Net Yards GainedSeason5,772 (1979)Game550 (11-25-51 vs. Chi. Brs.)Fewest Net Yards Gained

Season 3,020 (1956) Game 60 (10-24-71 vs. Den.) Most Net Yards Gained by Opponents

 Season
 5,650
 (1979)

 Game
 606
 (11-25-79, Pitt.)

 Fewest Net Yards Gained by Opponents
 Season
 2,658
 (1954)

 Game
 64
 (11-7-54, Wash.)
 (11-7-54, Wash.)

RUSHING

 Most Yards Gained Rushing

 Season
 2,639 (1963)

 Game
 338 (10-29-50 vs. Pitt.)

 Fewest Yards Gained Rushing

 Season
 1,558 (1971)

 -5 (9-17-67 vs. Dall.)

 6 (11-6-60 vs. N.Y.)

 Most Yards Gained Rushing

 by Opponents

Season 2,604 (1979) Game 361 (10-7-79, Pitt.) 354 (10-10-64, Pitt.) Fewest Yards Gained Rushing

by Opponents Season 1,050 (1954) Game 4 (11-28-54, N.Y.)

 Most Rushing Attempts

 Season
 559 (1978)

 Game
 60 (10-2-55 vs. S.F.)

Game 60 (10-2-55 vs. S.F.) Fewest Rushing Attempts

Season 379 (1953) Game 10 (11-9-69 vs. Minn.) Most Rushing Attempts by Opponents

Season 577 (1979) Game 64 (10-10-64, Pitt.)

Fewest Rushing Attempts by Opponents Season 372 (1954)

Season 372 (1954) Game 15 (9-19-71, Hou.) PASSING

PASSING

Most Yards Gained Passing Season 4,132 (1980) Game 401 (10-4-52 vs. Pitt.)

Fewest Yards Gained Passing Season 1,175 (1956) Game 0 (12-3-50 vs. Phil.)

 Most Yards Gained Passing by Opponents

 Season 1,103 (1956)

 Season 4,089 (1980)

 Game 401 (12-16-59, N.Y.)

Fewest Yards Gained Passing by Opponents

Season 1,103 (1956) Game 3 (11-18-56, Phil.) Most Passes Attempted

Season 554 (1980) Game 49 (10-4-52 vs. Pitt.)

Fewest Passes AttemptedSeason195 (1957)Game0 (12-3-50 vs. Phil.)

Most Passes Attempted by Opponents Season 536 (1980) Game 56 (9-28-80, T. Bay)

Fewest Passes Attempted by Opponents

Season 226 (1956) Game 7 (11-24-76, Buff.) Most Passes Completed Season 337 (1980) Game 30 (12-7-80 vs. N.Y.J.) Fewest Passes Completed 105 (1956) 0 (12-3-50 vs. Phil.) Season Game Most Passes Completed by Opponents 336 (1980) 38 (12-14-80, Minn.) Season Game **Fewest Passes Completed** by Opponents Season 105 (1957) 1 (11-24-74, Buff.) Game INTERCEPTIONS Most Interceptions 32 (1968) 7 (12-11-60 vs. Chi. Brs.) Season Game Fewest Interceptions Season 10 (1975) Most Interceptions by Opponents 31 (1977) 6 (10-17-54, Pitt.) Season Game 6 (9-26-65, St.L.) Fewest Interceptions by Opponents 5 (1960) Season Most Yards Interceptions Returned 624 (1960) 213 (12-11-60 vs. Chi. Brs.) Season Game Fewest Yards Interceptions Returned 107 (1975) Season Most Yards Interceptions Returned by Opponents 453 (1971) 147 (10-17-54, Pitt.) Season Game **Fewest Yards Interceptions Returned** by Opponents Season 58 (1960) Most Touchdowns by Interceptions Season 6 (1960) Game 3 (12-11-60 vs. Chi. Brs.) Most Touchdowns by Interceptions by **Opponents** 4 (1970) Season 2 (10-17-54, Pitt.) 2 (10-18-70, Det.) Game PUNTING

Most Punts 90 (1974) 12 (12-3-50 vs. Phil.) Season Game Most Punts by Opponents 82 (1978) Season Game 11 (11-18-51, N.Y.) 11 (10-4-52, Pitt.) 11 (11-18-73, Oak.) Fewest Punts Season 45 (1962) Fewest Punts by Opponents Season 46 (1960) **Highest Punting Average** 45.7 (1952, 65) 54.8 (11-28-54 vs. N.Y.) Season Game

Highest Punting Average by Opponents Season 45.5 (1960) Game 57.5 (11-20-60, Pitt.)

PUNT RETURNS

Most Punt Returns Season 61 (1954) 8 (11-7-54 vs. Wash.) Game 8 (11-28-54 vs. N.Y.) 8 (11-18-56 vs. Phil.) Fewest Punt Returns Season 20 (1962, 64) Most Punt Returns by Opponents Season 68 (1974) 12 (12-3-50, Phil.) Game Fewest Punt Returns by Opponents Season 15 (1962) Most Yardage Punt Returns 523 (1974) 137 (11-17-74 vs. Pitt.) Season Game

Fewest Yardage Punt Returns Season 96 (1968) Most Yardage Punt Returns by **Opponents** Season 705 (1974) 149 (9-22-74, Hou.) Game Fewest Yardage Punt Returns by **Opponents** Season 39 (1959) Most Touchdowns by Punt Returns Season 2 (1965) Game 1 (11 times) Most Touchdowns, Punt Returns by Opponents 3 (1977) Season 2 (9-26-77, Den.) Game KICKOFF RETURNS Most Kickoff Returns Season 75 (1979) 9 (10-17-54 vs. Pitt.) Game 9 (10-7-79 vs. Pitt.) Most Kickoff Returns by Opponents 75 (1964) 9 (11-7-54, Wash.) Season Game Most Kickoff Return Yardage Season 1,697 (1978) Game 256 (11-7-65 vs. Phil.) Most Kickoff Return Yardage by Opponents Season 1,517 (1964) Game 236 (12-15-63, Wash.) 236 (12-4-66, N.Y.) Most Touchdowns, Kickoff Returns Season 2 (1958) 1 (7 times) Game Most Touchdowns, Kickoff Returns by Opponents Season 2 (1966, 67) 1 (several times) Game PENALTIES **Most Penalties** Season 128 (1978) 21 (11-25-51 vs. Chi. Brs.)

Game 21 (14-25-51 vs. Chi. Brs Most Penalties by Opponents Season 131 (1978) Game 16 (11-25-51, Chi. Brs.)

Fewest Penalties Season 36 (1959) Fewest Penalties by Opponents

Season 32 (1959) Game 0 (9 times)

 Most Penalty Yards

 Season
 1,170 (1978)

 Game
 209 (11-25-51 vs. Chi. Brs.)

 Most Penalty Yards by Opponents
 Season

 Season
 1,110 (1979)

 Game
 165 (11-25-51, Chi. Brs.)

FUMBLES

 Most Fumbles

 Season
 50 (1978)

 Game
 7 (10-25-53 vs. N.Y.)

 7 (12-12-71 vs. N.O.)

 Most Fumbles by Opponents

 Season
 39 (1972)

 Game
 8 (11-12-50, S.F.)

8 (10-5-58, Pitt.) Most Fumbles Lost Season 29 (1978) Game 5 (12-12-71 vs. N.O.) Most Fumbles Lost by Opponents Season 22 (1969) Game 6 (11-12-50, S.F.)

SHUTOUTS

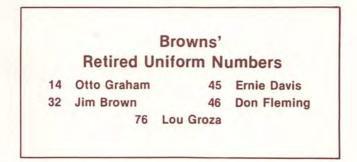
Most Shutouts Season 4 (1951) Most Shutouts Against Season 2 (1972)

BROWNS' HEAD COACHES

1946-1962 — Paul Brown 1963-1970 — Blanton Collier 1971-1974 — Nick Skorich 1975-1977 — Forrest Gregg *1977 — Dick Modzelew

*1977 — Dick Modzelewski 1978-1981 — Sam Rutigliano

One game only



BROWNS' HOTELS

Buffalo Marriott 716-689-6900	Bu
Green Bay Howard Johnson Motor Lodge 414-336-0611	Gr
Cincinnati Stouffer's Cincinnati Towers 513-352-2100	Ci
Los Angeles Anaheim Marriott. 714-750-0800	Lo
Pittsburgh Hyatt Pittsburgh 412-391-5000	Pit
Denver Stouffer's Denver Inn 303-321-3333	De
San Francisco Hyatt Rickey's (Palo Alto) 415-493-8000	Sa
Houston	Ho
Seattle	Se

CLEVELAND BROWNS' LOGOS



Year	Draft (ROUND)	Trade (FROM)	Free Agent/ Waivers
1980	Ron Crews (4A) Elvis Franks (5) Paul McDonald (4B) Clifton Odom (3) Charles White (1)	Joe DeLamielleure (Buff.) Don Goode (S.D.) Marshall Harris (N.Y.J.)	Autrey Beamon Bill Cowher Judson Flint John Mohring McDonald Oden Joel Patten
1979	Willis Adams (1) Clinton Burrell (6A) Lawrence Johnson (2A) Matt Miller (4) Cody Risien (7) Curtis Weathers (9B)	Lyle Alzado (Den.)	Henry Bradley Dino Hall
1978	Clay Matthews (1A) Ozzie Newsome (1B) Keith Wright (5)		Calvin Hill
1977	Robert L. Jackson (1) Oliver Davis (4A)		
1976	Dave Logan (3) Mike Pruitt (1) Henry Sheppard (5)	Ron Bolton (N.E.)	Ricky Feacher
1975	Dick Ambrose (12)	Reggie Rucker (N.E.)	Robert E. Jackson Cleo Miller
1974	Gerry Sullivan (7B)		Tom DeLeone
1973	Greg Pruitt (2A)		
1972	Thom Darden (1) Brian Sipe (13)		
1971	Doug Dieken (6) Charlie Hall (3) Clarence Scott (1)		
1970	Jerry Sherk (2B)		
1967	Don Cockroft (3)		

STADIUM INFORMATION

LOCATION: Foot of West 3rd at Erieside Avenue. BUILT: Started in 1930, and completed in 1931 at a cost of \$3,500,000

SEATING CAPACITY: 80,322 for football; 76,713 for baseball. FIELD AREA: Approximately three and a half acres.

STADIUM LIGHTING: 1,310 metallic halide lamps of 1,500 watts each. These produce 130,000 foot candles at the playing field level

FIRST NFL GAME: Saturday, Sept. 26, 1931 - Cleveland Indi-

ans defeated Brooklyn Dodgers, 6 to 0. FIRST BROWNS' GAME: FRIDAY, SEPT. 6, 1946 — BROWNS DEFEATED MIAMI SEAHAWKS, 44 to 0 before 60,135.

FIRST BROWNS' TOUCHDOWN: Sept. 6, 1946 - Mac Speedie on 19-yard pass from Cliff Lewis.

FIRST TOUCHDOWN VS. BROWNS: Sept. 19, 1946 - Jack Russell of New York Yankees on four-yard pass from Spec Sanders.

NEW SCOREBOARD: Has complete capabilities with total of 23,000 lamps. Its dimensions are 137 feet wide by 54 feet high. The lamp matrix, which flashes messages and scores, measures 86 feet by 29 feet.

PRESS GATE: At Gate B. WILL CALL WINDOW: Browns' Ticket Department, Gate B. FOOTBALL PRESS BOX: At top of Sections 7, 8 and 9, upper stands.

(continued from back cover)

New England at Baltimore

Pittsburgh at Houston

Tampa Bay at Detroit Washington at Los Angeles

Oakland at San Diego

St. Louis at Philadelphia

San Francisco at New Orleans

MONDAY, DEC. 21

2:00

3:00

1:00

1:00

1:00

1:00

6:00

Dallas at Philadelphia	4:00
Detroit at Los Angeles	1:00
Houston at Cincinnati	1:00
Kansas City at San Diego	1:00
New England at Oakland	1:00
New York Jets at	
New York Giants	1:00
St. Louis at Washington	4:00
San Francisco at Pittsburgh	1:00
Seattle at Green Bay	1:00

MONDAY, NOV. 2

Minnesota at Denver

7:00

SUNDAY, NOV. 8 (10th Week)

Atlanta at San Francisco	1:00
Chicago at Kansas City	1:00
Cincinnati at San Diego	1:00
CLEVELAND AT DENVER	2:00
Detroit at Washington	1:00
Miami at New England	1:00
New Orleans at Los Angeles	1:00
New York Giants vs.	
Green Bay at Milw.	12:00
New York Jets at Baltimore	4:00
Oakland at Houston	12:00
Philadelphia at St. Louis	12:00
Pittsburgh at Seattle	1:00
Tampa Bay at Minnesota	12:00

MONDAY, NOV. 9

Buffalo at Dallas

San

e

8:00

SUNDAY, NOV. 15 (11th Week)

Baltimore at Philadelphia	1:00	
Buffalo at St. Louis	12:00	
Chicago at Green Bay	12:00	
CLEVELANDAT		
SAN FRANCISCO	1:00	
Dallas at Detroit	4:00	
Denver at Tampa Bay	1:00	
Houston at Kansas City	1:00	
Los Angeles at Cincinnati	1:00	
New Orleans at Minnesota	12:00	
New York Jets at New England	1:00	
Oakland at Miami	1:00	
Pittsburgh at Atlanta	1:00	
Washington at New York Giants	4:00	

MONDAY, NOV. 16

Diego at Seattle	6:00
------------------	------

SUNDAY, NOV. 22 (12th Week)

Denver at Cincinnati	1:00
Detroit at Chicago	12:00
Green Bay at Tampa Bay	1:00
Miami at New York Jete	4:00
New England at Buffalo	1:00
New Orleans at Houston	12.00
New York Giants at Philadelphia	1:00
PITTSBURGH AT CLEVELAND	1:00
St. Louis at Baltimore	2:00
San Diego at Oakland	1:00
San Francisco at Los Angeles	1:00
Seattle at Kansas City	1:00
Washington at Dallas	3:00

MONDAY, NOV. 23

9:00

Minnesota at Atlanta

THURSDAY, NOV. 26 (13th Week)

Chicago at Dallas	3:00
Kansas City at Detroit	12:30

Atlanta at Houston	3:00
Baltimore at New York Jets	1:00
CINCINNATI AT CLEVELAND	1:00
Denver at San Diego	1:00
Green Bay at Minnesota	12:00
Los Angeles at Pittsburgh New York Giants at	1:00
San Francisco	1:00
Oakland at Seattle	1:00
St. Louis at New England	1:00
Tampa Bay at New Orleans	1:00
Washington at Buffalo	1:00
MONDAY, NOV. 30	
Philadelphia at Miami	9:00
THURSDAY, DEC. 3 (14th W	eek)
CLEVELAND AT HOUSTON	8:00
SUNDAY, DEC. 6	
Atlanta at Tampa Bay	4:00
Buffalo at San Diego	1:00
Dallas at Baltimore	2:00
Detroit at Green Bay	12:00
Kansas City at Denver	2:00
Los Angeles at New York Giant	
Minnesota at Chicago	12:00
New England at Miami	1:00
New Orleans at St. Louis	12:00
New York Jets at Seattle	1:00
Philadelphia at Washington	1:00
San Francisco at Cincinnati	1:00
MONDAY, DEC. 7	
Pittsburgh at Oakland	6:00
SATURDAY, DEC. 12 (15th W	
Minnesota at Detroit	4:00
NEW YORK JETS AT	
CLEVELAND	12:30
SUNDAY, DEC. 13	
Baltimore at Washington	1:00
Buffalo at New England	1:00
Chicago at Oakland	1:00
Cincinnati at Pittsburgh	1:00
Green Bay at New Orleans	12:00
Houston at San Francisco	1:00
Miami at Kansas City	1:00
New York Giants at St. Louis	12:00
Philadelphia at Dallas	3:00
San Diego at Tampa Bay	1:00
Seattle at Denver	2:00
MONDAY, DEC. 14	
Atlanta at Los Angeles	6:00
SATURDAY, DEC. 19 (16th	Neek)
Buffalo at Miami	4:00
Dallas at New York Giants	12:30
SUNDAY, DEC. 20	
Cincinnati at Atlanta	1:00
CLEVELAND AT SEATTLE	1:00
Denver at Chicago	12:00
Green Bay at New York Jets	1:00
Kansas City at Minnesota	12:00

SUNDAY, NOV. 29

1981 NFL SCHEDULE

(All Times Local)

SATURDAY, SEPT. 5 (1st Week) Minnesota at Tampa Bay 8:00

SUNDAY, SEPT. 6

Baltimore at New England	1:00	
Dallas at Washington	1:00	
Green Bay at Chicago	1:00	
Houston at Los Angeles	1:00	
Kansas City at Pittsburgh	1:00	
Miami at St. Louis	12:00	
New Orleans at Atlanta	1:00	
New York Jets at Buffalo	4:00	
Oakland at Denver	2:00	
Philadelphia at New York	Giants 1:00	
San Francisco at Detroit	1:00	
Seattle at Cincinnati	1:00	

MONDAY, SEPT. 7

SAN DIEGO AT CLEVELAND 9:00

THURSDAY, SEPT. 10 (2nd Week) Pittsburgh at Miami

8:30

SUNDAY, SEPT. 13

Atlanta at Green Bay	12:00
Buffalo at Baltimore	2:00
Chicago at San Francisco	1:00
Cincinnati at New York Jets	4:00
Denver at Seattle	1:00
Detroit at San Diego	1:00
HOUSTON AT CLEVELAND	1:00
Los Angeles at New Orleans	12:00
New England at Philadelphia	4:00
New York Giants at Washingto	n 1:00
St. Louis at Dallas	3:00
Tampa Bay at Kansas City	12:00

MONDAY, SEPT. 14

Oakland at Minnesota 8:00

THURSDAY, SEPT. 17 (3rd Week)

Philadelphia at Buffalo 8:30

SUNDAY, SEPT. 20

Baltimore at Denver	2:00
CLEVELAND AT CINCINNATI	1:00
Detroit at Minnesota	12:00
Green Bay at Los Angeles	1:00
Miami at Houston	12:00
New Orleans at New York Giant	s 4:00
New York Jets at Pittsburgh	1:00
San Diego at Kansas City	1:00
San Francisco at Atlanta	1:00
Seattle at Oakland	1:00
Tampa Bay at Chicago	1:00
Washington at St. Louis	12:00

MONDAY, SEPT. 21

Dallas at New England 9:00

SUNDAY, SEPT. 27 (4th Week)

ATLANTA AT CLEVELAND	1:00
Buffalo at Cincinnati	1:00
Houston at New York Jets	1:00
Kansas City at Seattle	1:00
Miami at Baltimore	2:00
Minnesota vs. Green Bay at Milv	N.1:00
New England at Pittsburgh	1:00
New Orleans at San Francisco	1:00
New York Giants at Dallas	3:00
Oakland at Detroit	1:00
St. Louis at Tampa Bay	4:00
San Diego at Denver	2:00
Washington at Philadelphia	1:00

MONDAY, SEPT. 28

Los Angeles at Chicago

SUNDAY, OCT. 4 (5th Week)

Baltimore at Buffalo	1:00
Chicago at Minnesota	12:00
Cincinnati at Houston	1:00
CLEVELAND AT LOS ANGELES	1:00
Dallas at St. Louis	12:00
Denver at Oakland	1:00
Detroit at Tampa Bay	4:00
Green Bay at New York Giants	1:00
Kansas City at New England	1:00
New York Jets at Miami	4:00
Pittsburgh at New Orleans	1:00
San Francisco at Washington	1:00
Seattle at San Diego	1:00

MONDAY, OCT. 5

Atlanta at Philadelphia

9:00

9:00

SUNDAY, OCT. 11 (6th Week)

Cincinnati at Baltimore	2:00	
CLEVELAND AT PITTSBURGH	1:00	
Dallas at San Francisco	1:00	
Detroit at Denver	2:00	
Los Angeles at Atlanta	1:00	
Minnesota at San Diego	1:00	
New England at New York Jets	1:00	
Oakland at Kansas City	1:00	
Philadelphia at New Orleans	12:00	
St. Louis at New York Giants	4:00	
Seattle at Houston	1:00	
Tampa Bay at Green Bay	1:00	
Washington at Chicago	1:00	

MONDAY, OCT. 12

Miami at Buffalo

SUNDAY, OCT. 18 (7th Week)

Buffalo at New York Jets	1:00
Denver at Kansas City	3:00
Houston at New England	1:00
Los Angeles at Dallas	8.00
NEW ORLEANS AT CLEVEL	AND 1:00
New York Giants at Seattle	1:00
Philadelphia at Minnesota	12:00
Pittsburgh at Cincinnati	1:00
St. Louis at Atlanta	1:00
San Diego at Baltimore	2:00
San Francisco vs.	2.00
Green Bay at Milw.	12:00
Tampa Bay at Oakland	1:00
Washington at Miami	1:00

MONDAY, OCT. 19

Chicago at Detroit

SUNDAY, OCT. 25 (8th Week)

BALTIMORE AT CLEVELAND	1:00
Cincinnati at New Orleans	1:00
Denver at Buffalo	1:00
Green Bay at Detroit	1:00
Kansas City at Oakland	1:00
Los Angeles at San Francisco	1:00
Miami at Dallas	3:00
Minnesota at St. Louis	12:00
New England at Washington	1:00
New York Giants at Atlanta	1:00
San Diego at Chicago	3:00
Seattle at New York Jets	
Tampa Bay at Philadelphia	4:00
	1:00

MONDAY, OCT. 26

Houston at Pittsburgh

9:00

9:00

SUNDAY, NOV. 1 (9th Week)

Atlanta at New Orleans	12:00
Baltimore at Miami	1:00
Chicago at Tampa Bay CLEVELAND AT BUFFALO	1:00
	1.00

(continued on inside back cover)

8:00